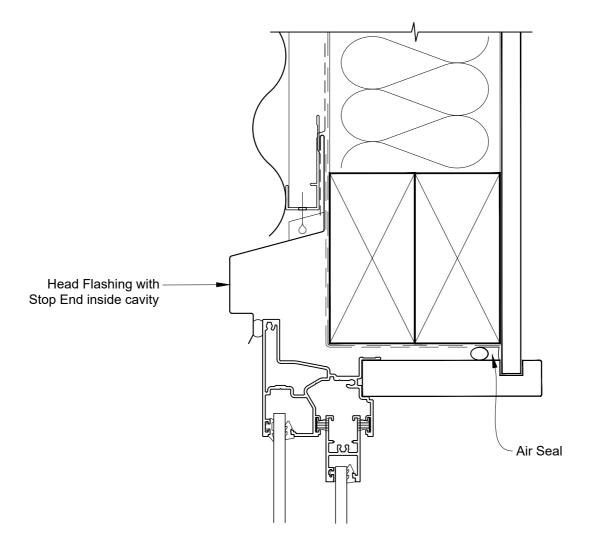


INSTALLATION DETAIL - FIRST RESIDENTIAL SLIMLINE SLIDING WINDOW ON PROFILE METAL CAVITY CONSTRUCTION

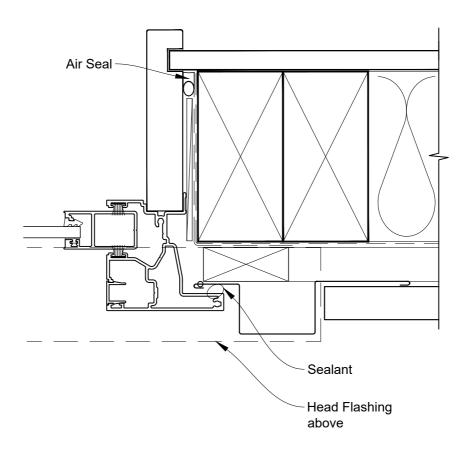
Date: 01.04.19 Scale: 1:2 CAD Ref.: FRSLPM-CH





INSTALLATION DETAIL - FIRST RESIDENTIAL SLIMLINE SLIDING WINDOW ON PROFILE METAL CAVITY CONSTRUCTION

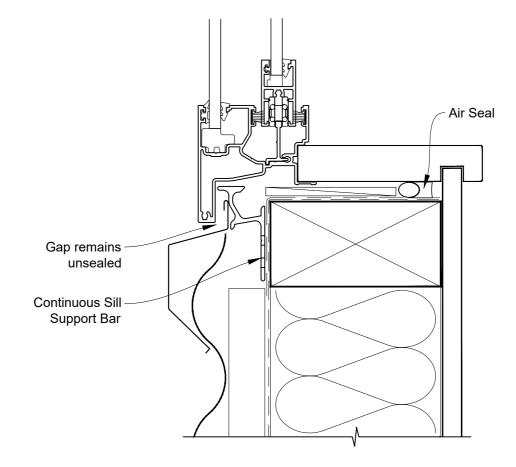
Date: 01.04.19 Scale: 1:2 CAD Ref.: FRSLPM-CJ





INSTALLATION DETAIL - FIRST RESIDENTIAL SLIMLINE SLIDING WINDOW ON PROFILE METAL CAVITY CONSTRUCTION

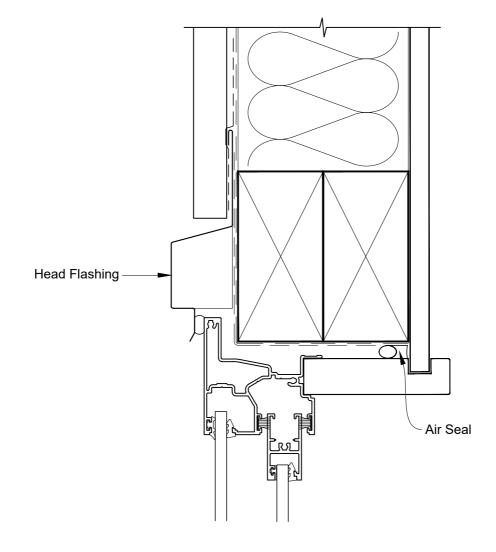
Date: 01.04.19 Scale: 1:2 CAD Ref.: FRSLPM-CS





INSTALLATION DETAIL - FIRST RESIDENTIAL SLIMLINE SLIDING WINDOW ON PROFILE METAL DIRECT FIXED CLADDING

 Date: 01.04.19
 Scale: 1:2
 CAD Ref.: FRSLPM-DH

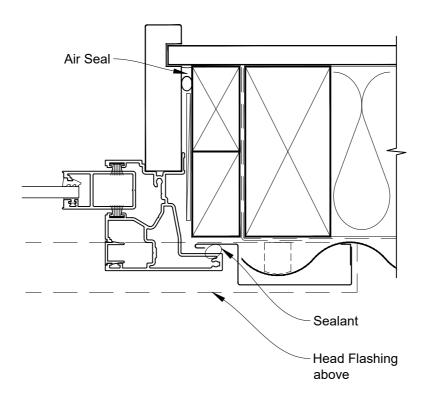






INSTALLATION DETAIL - FIRST RESIDENTIAL SLIMLINE SLIDING WINDOW ON PROFILE METAL DIRECT FIXED CLADDING

Date: 01.04.19 Scale: 1:2 CAD Ref.: FRSLPM-DJ









INSTALLATION DETAIL - FIRST RESIDENTIAL SLIMLINE SLIDING WINDOW ON PROFILE METAL DIRECT FIXED CLADDING

Date: 01.04.19 Scale: 1:2 CAD Ref.: FRSLPM-DS

