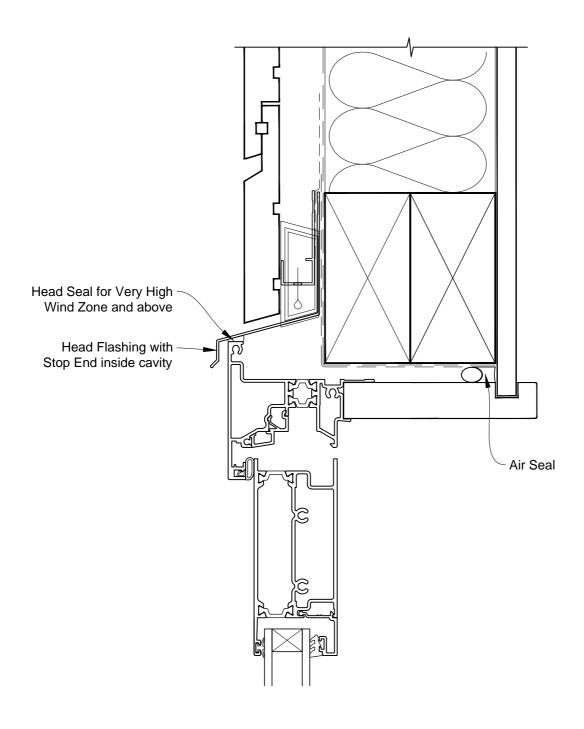


INSTALLATION DETAIL - METRO THERMAL HEART BIFOLD DOOR OPEN IN ON RUSTICATED WEATHERBOARD CAVITY CONSTRUCTION

Date: 01.03.14 Scale: 1:2 CAD Ref.: MTBIRW-CH

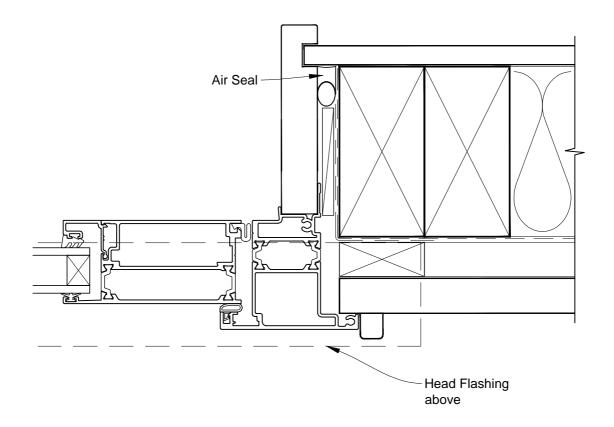






INSTALLATION DETAIL - METRO THERMAL HEART BIFOLD DOOR OPEN IN ON RUSTICATED WEATHERBOARD CAVITY CONSTRUCTION

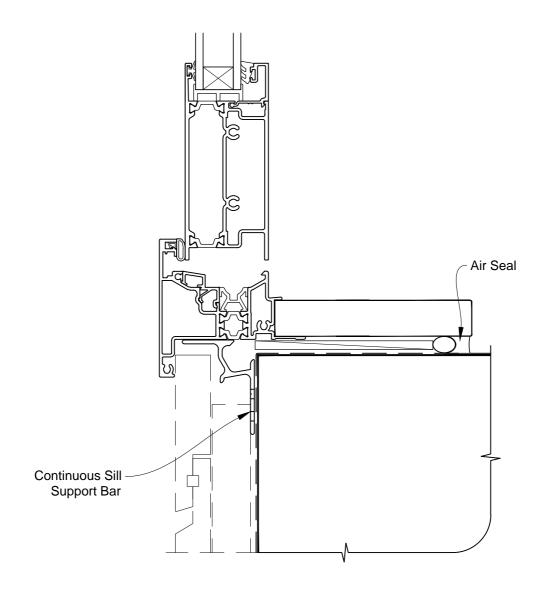
Date: 01.03.14 Scale: 1:2 CAD Ref.: MTBIRW-CJ





INSTALLATION DETAIL - METRO THERMAL HEART BIFOLD DOOR OPEN IN ON RUSTICATED WEATHERBOARD CAVITY CONSTRUCTION

Date: 01.03.14 Scale: 1:2 CAD Ref.: MTBIRW-CS

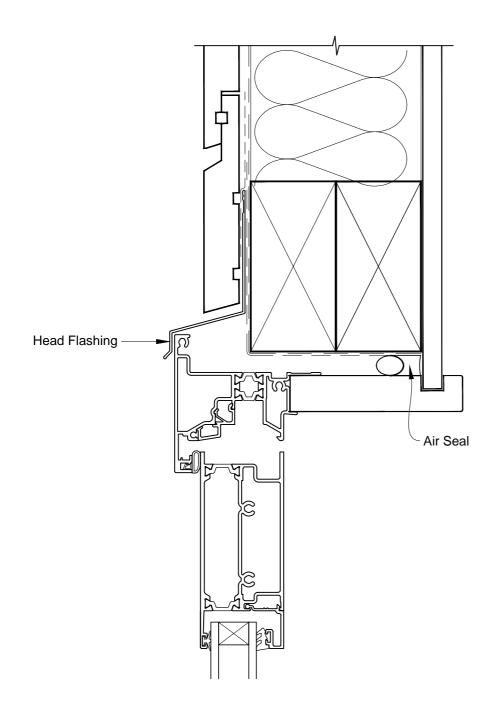






INSTALLATION DETAIL - METRO THERMAL HEART BIFOLD DOOR OPEN IN ON RUSTICATED WEATHERBOARD DIRECT FIXED CLADDING

Date: 01.03.14 Scale: 1:2 CAD Ref.: MTBIRW-DH

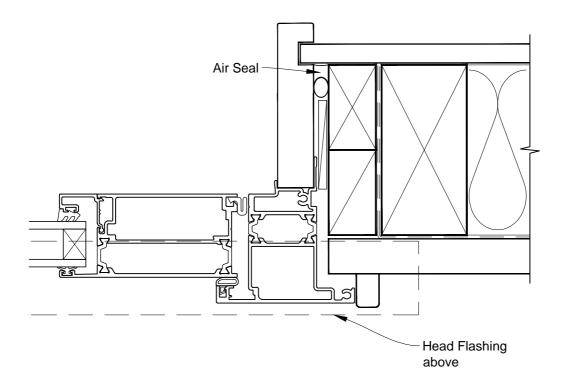






INSTALLATION DETAIL - METRO THERMAL HEART BIFOLD DOOR OPEN IN ON RUSTICATED WEATHERBOARD DIRECT FIXED CLADDING

Date: 01.03.14 Scale: 1:2 CAD Ref.: MTBIRW-DJ







INSTALLATION DETAIL - METRO THERMAL HEART BIFOLD DOOR OPEN IN ON RUSTICATED WEATHERBOARD DIRECT FIXED CLADDING

Date: 01.03.14 Scale: 1:2 CAD Ref.: MTBIRW-DS

