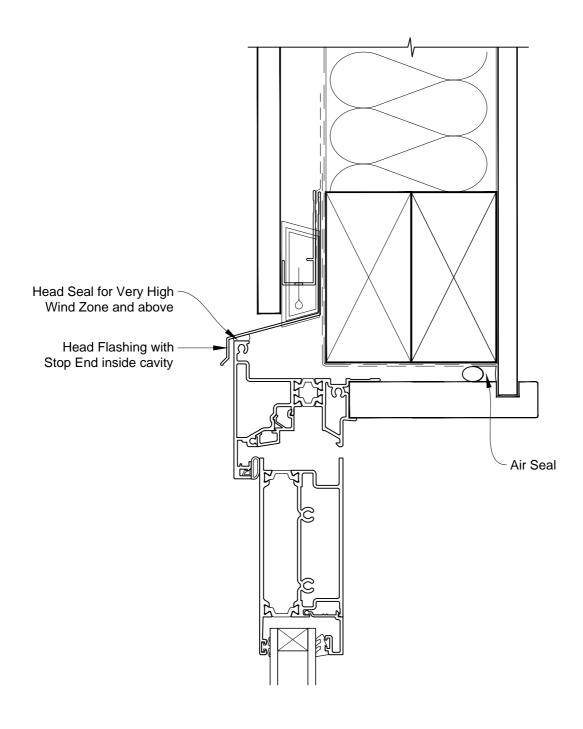


INSTALLATION DETAIL - METRO THERMAL HEART BIFOLD DOOR OPEN IN ON FLAT SHEET CAVITY CONSTRUCTION

Date: 01.03.14 Scale: 1:2 CAD Ref.: MTBIFS-CH

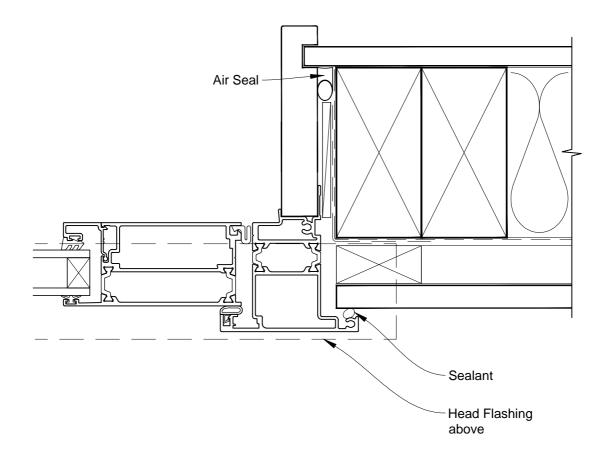






INSTALLATION DETAIL - METRO THERMAL HEART BIFOLD DOOR OPEN IN ON FLAT SHEET CAVITY CONSTRUCTION

Date: 01.03.14 Scale: 1:2 CAD Ref.: MTBIFS-CJ

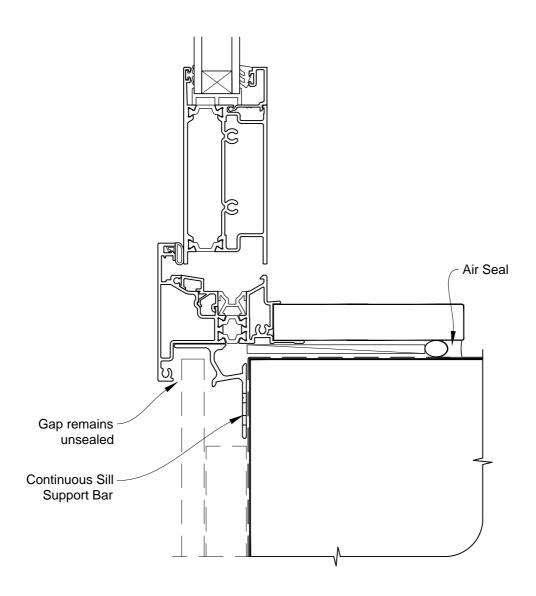






INSTALLATION DETAIL - METRO THERMAL HEART BIFOLD DOOR OPEN IN ON FLAT SHEET CAVITY CONSTRUCTION

Date: 01.03.14 Scale: 1:2 CAD Ref.: MTBIFS-CS

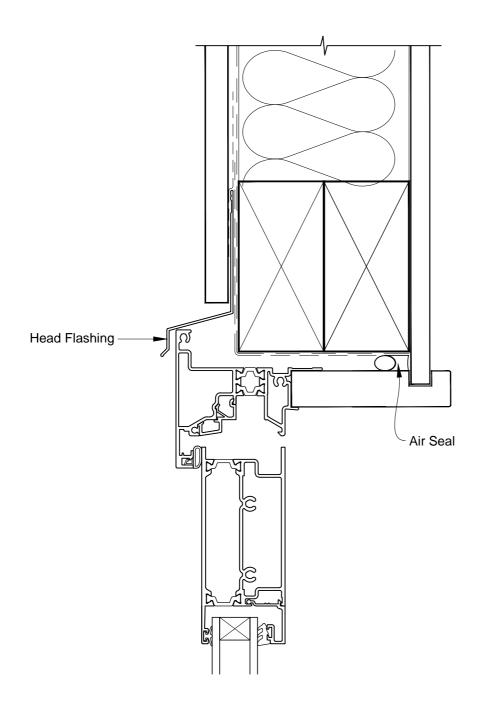






INSTALLATION DETAIL - METRO THERMAL HEART BIFOLD DOOR OPEN IN ON FLAT SHEET DIRECT FIXED CLADDING

Date: 01.03.14 Scale: 1:2 CAD Ref.: MTBIFS-DH

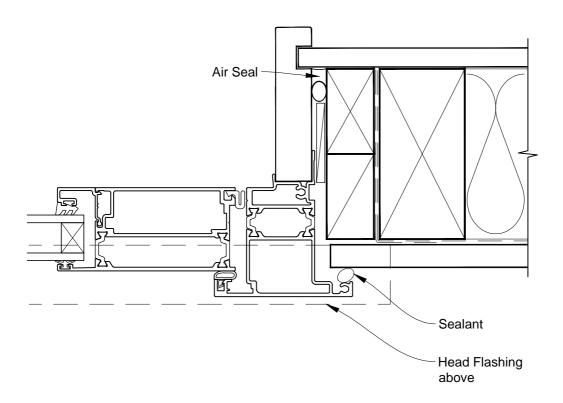






INSTALLATION DETAIL - METRO THERMAL HEART BIFOLD DOOR OPEN IN ON FLAT SHEET DIRECT FIXED CLADDING

Date: 01.03.14 Scale: 1:2 CAD Ref.: MTBIFS-DJ







INSTALLATION DETAIL - METRO THERMAL HEART BIFOLD DOOR OPEN IN ON FLAT SHEET DIRECT FIXED CLADDING

Date: 01.03.14 Scale: 1:2 CAD Ref.: MTBIFS-DS

