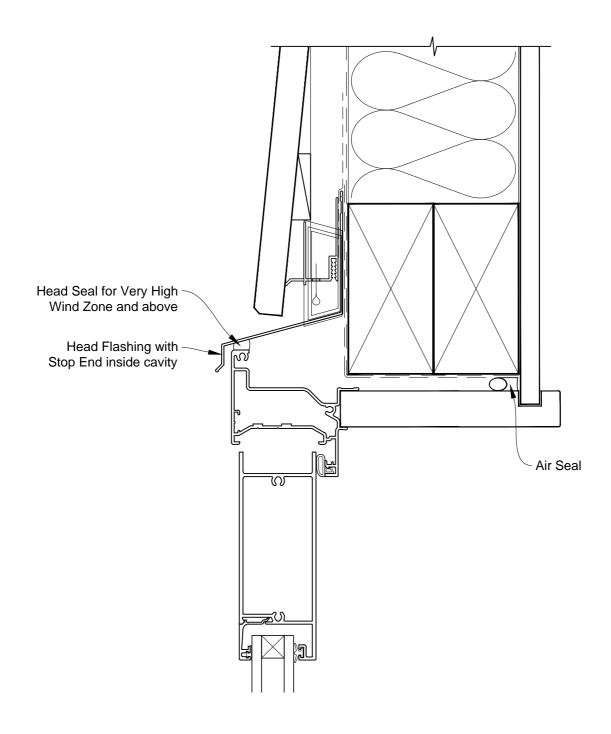
METRO SERIES

## INSTALLATION DETAIL - METRO SERIES HINGED DOOR OPEN OUT ON BEVELBACK WEATHERBOARD CAVITY CONSTRUCTION

Date: 01.03.14 Scale: 1:2 CAD Ref.: MSHOBW-CH

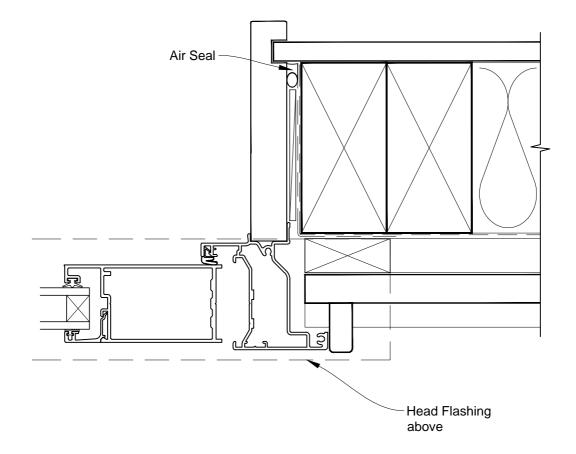




\_METRO SERIES

# INSTALLATION DETAIL - METRO SERIES HINGED DOOR OPEN OUT ON BEVELBACK WEATHERBOARD CAVITY CONSTRUCTION

Date: 01.03.14 Scale: 1:2 CAD Ref.: MSHOBW-CJ

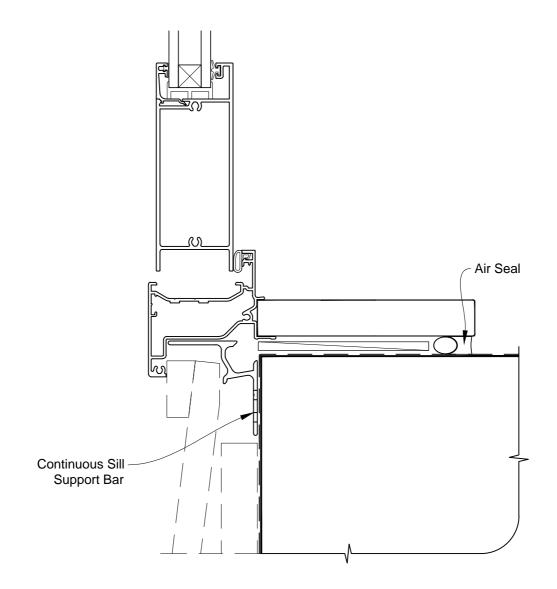




METRO SERIES

# INSTALLATION DETAIL - METRO SERIES HINGED DOOR OPEN OUT ON BEVELBACK WEATHERBOARD CAVITY CONSTRUCTION

Date: 01.03.14 Scale: 1:2 CAD Ref.: MSHOBW-CS

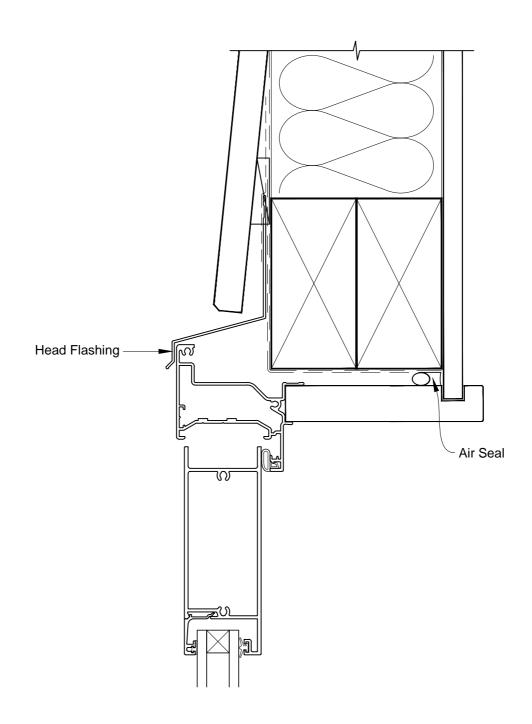




\_METRO SERIES

## INSTALLATION DETAIL - METRO SERIES HINGED DOOR OPEN OUT ON BEVELBACK WEATHERBOARD DIRECT FIXED CLADDING

Date: 01.03.14 Scale: 1:2 CAD Ref.: MSHOBW-DH

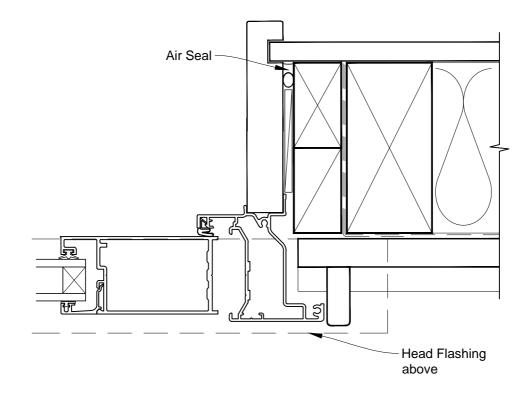




\_METRO SERIES

## INSTALLATION DETAIL - METRO SERIES HINGED DOOR OPEN OUT ON BEVELBACK WEATHERBOARD DIRECT FIXED CLADDING

Date: 01.03.14 Scale: 1:2 CAD Ref.: MSHOBW-DJ





METRO SERIES

## INSTALLATION DETAIL - METRO SERIES HINGED DOOR OPEN OUT ON BEVELBACK WEATHERBOARD DIRECT FIXED CLADDING

Date: 01.03.14 Scale: 1:2 CAD Ref.: MSHOBW-DS

