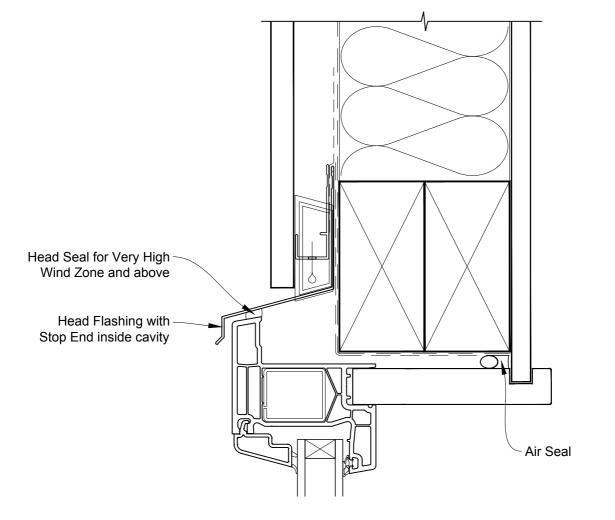


Scale: 1:2 CAD Ref.: KSAWFS-CH





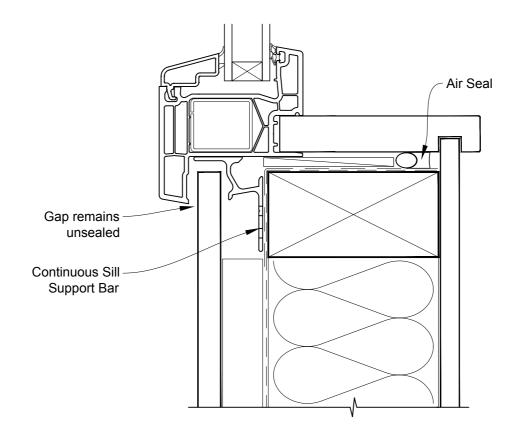
Scale: 1:2 CAD Ref.: KSAWFS-CJ

Air Seal





Scale: 1:2 CAD Ref.: KSAWFS-CS





Scale: 1:2 CAD Ref.: KSAWFS-CS2

Air Seal Air Seal Gap remains unsealed Continuous Sill Support Bar





INSTALLATION DETAIL - KLIMA SERIES AWNING WINDOW ON FLAT SHEET DIRECT FIXED CLADDING

Date: 01.01.17

Scale: 1:2 CAD Ref.: KSAWFS-DH

Head Flashing



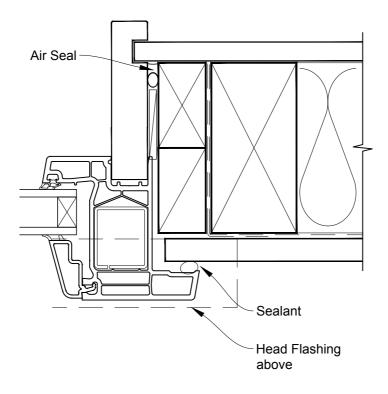


INSTALLATION DETAIL - KLIMA SERIES AWNING WINDOW ON FLAT SHEET DIRECT FIXED CLADDING

Date: 01.01.17

Scale: 1:2

CAD Ref.: KSAWFS-DJ

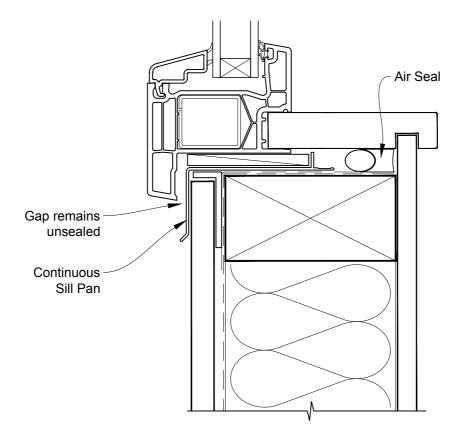




INSTALLATION DETAIL - KLIMA SERIES AWNING WINDOW ON FLAT SHEET DIRECT FIXED CLADDING

Date: 01.01.17

Scale: 1:2 CAD Ref.: KSAWFS-DS







Scale: 1:2 CAD Ref.: KSAWFS-DS2

