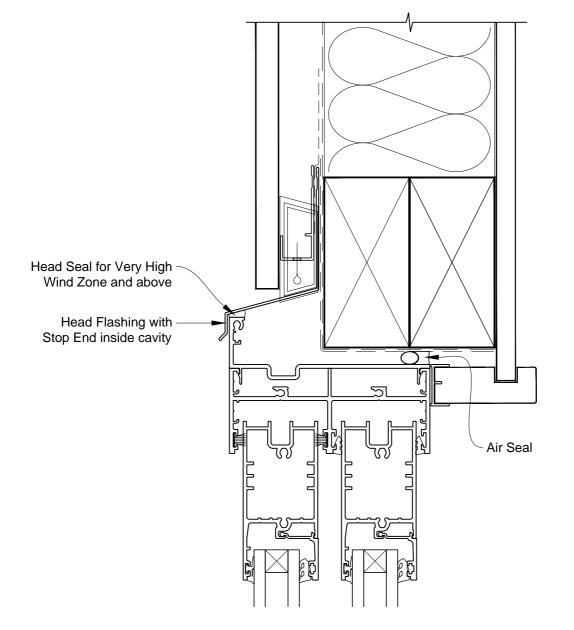
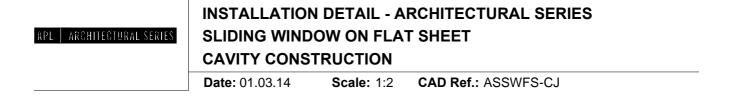


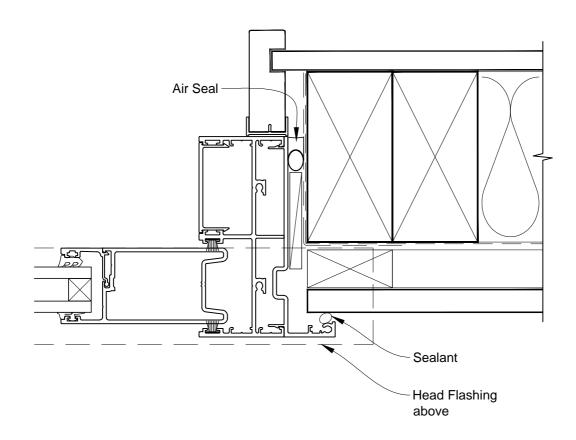
INSTALLATION DETAIL - ARCHITECTURAL SERIES SLIDING WINDOW ON FLAT SHEET CAVITY CONSTRUCTION

Date: 01.03.14

Scale: 1:2 CAD Ref.: ASSWFS-CH







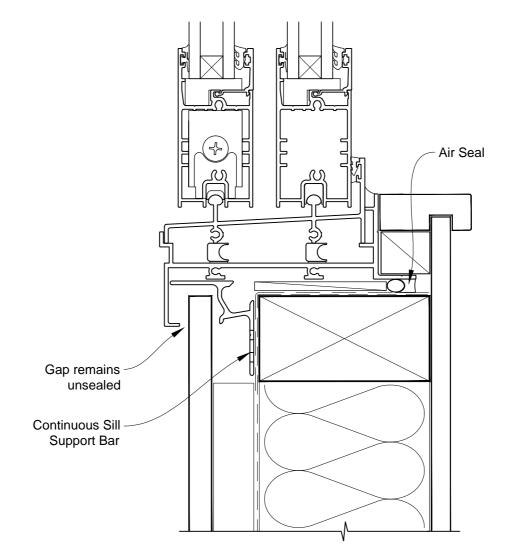




INSTALLATION DETAIL - ARCHITECTURAL SERIES SLIDING WINDOW ON FLAT SHEET CAVITY CONSTRUCTION

Date: 01.03.14

Scale: 1:2 CAD Ref.: ASSWFS-CS



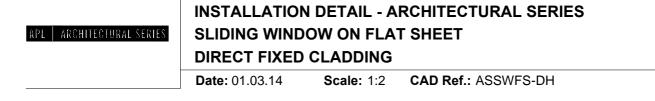


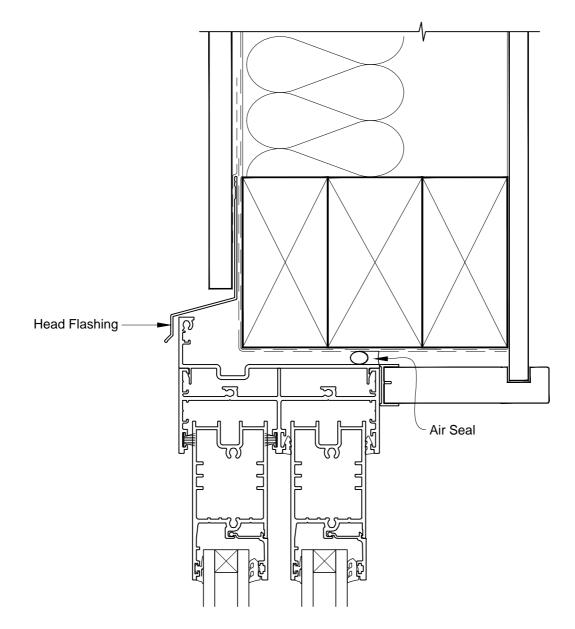
INSTALLATION DETAIL - ARCHITECTURAL SERIES SLIDING WINDOW ON FLAT SHEET CAVITY CONSTRUCTION

Date: 01.03.14

Scale: 1:2 CAD Ref.: ASSWFS-CS2

Gap remains unsealed Continuous Sill Support Bar







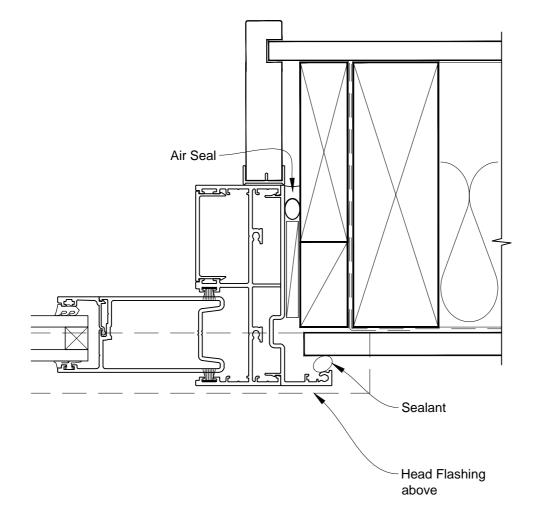


INSTALLATION DETAIL - ARCHITECTURAL SERIES SLIDING WINDOW ON FLAT SHEET DIRECT FIXED CLADDING

Date: 01.03.14

e: 1:2 CAD Re

Scale: 1:2 CAD Ref.: ASSWFS-DJ

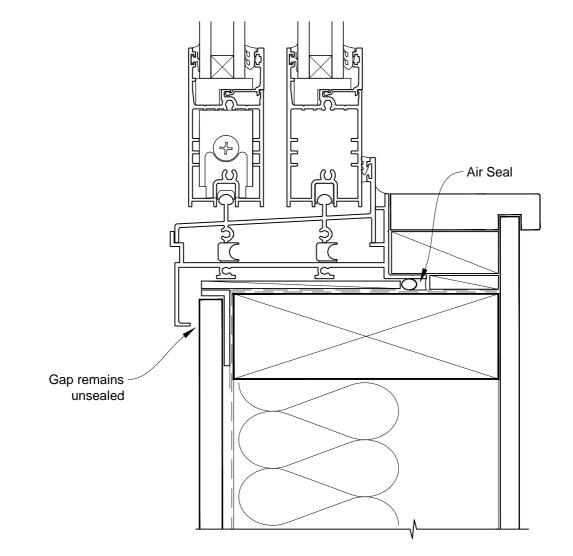




INSTALLATION DETAIL - ARCHITECTURAL SERIES SLIDING WINDOW ON FLAT SHEET DIRECT FIXED CLADDING

Date: 01.03.14

Scale: 1:2 CAD Ref.: ASSWFS-DS



ØAPL



INSTALLATION DETAIL - ARCHITECTURAL SERIES SLIDING WINDOW ON FLAT SHEET DIRECT FIXED CLADDING

Date: 01.03.14

Scale: 1:2 CAD Ref.: ASSWFS-DS2

Gap remains unsealed

