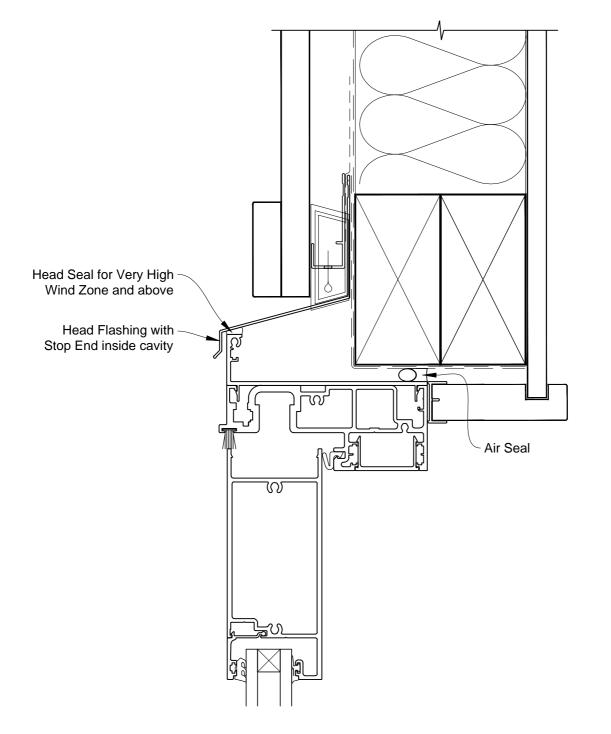


# INSTALLATION DETAIL - ARCHITECTURAL 106mm SERIES BIFLOD DOOR OPEN OUT ON BOARD & BATTEN CAVITY CONSTRUCTION

Date: 01.03.14

Scale: 1:2 CAD Ref.: ASBO106BB-CH





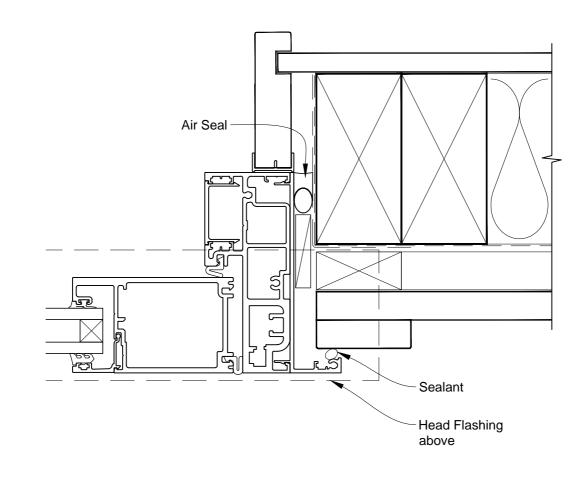


# INSTALLATION DETAIL - ARCHITECTURAL 106mm SERIES BIFLOD DOOR OPEN OUT ON BOARD & BATTEN CAVITY CONSTRUCTION

Date: 01.03.14

**Scale:** 1:2 **CAD Ref.:** A

CAD Ref.: ASBO106BB-CJ



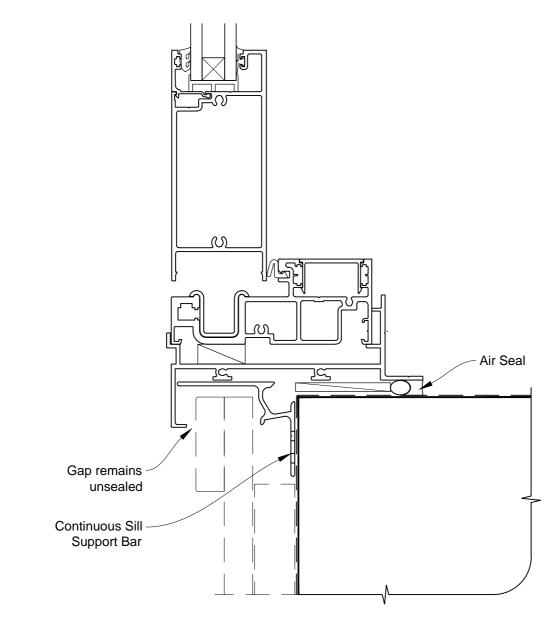


## INSTALLATION DETAIL - ARCHITECTURAL 106mm SERIES BIFLOD DOOR OPEN OUT ON BOARD & BATTEN CAVITY CONSTRUCTION

Date: 01.03.14

**Scale:** 1:2 **C** 

CAD Ref.: ASBO106BB-CS



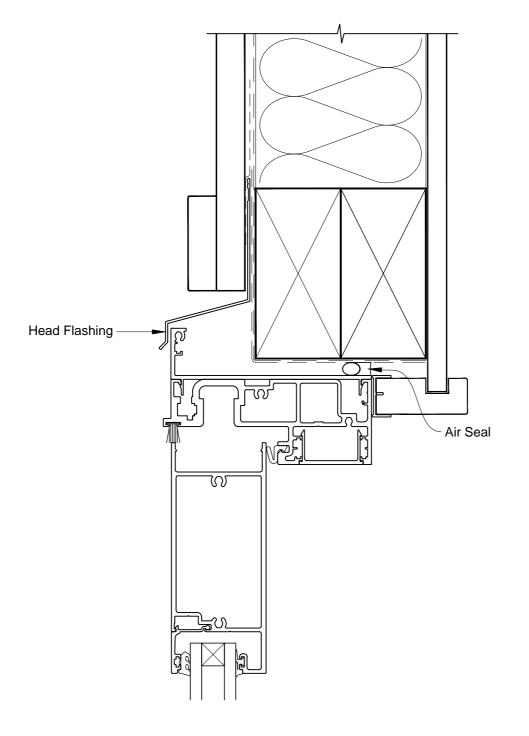


# INSTALLATION DETAIL - ARCHITECTURAL 106mm SERIES BIFOLD DOOR OPEN OUT ON BOARD & BATTEN DIRECT FIXED CLADDING

Date: 01.03.14

Scale: 1:2 CAD F

CAD Ref.: ASBO106BB-DH



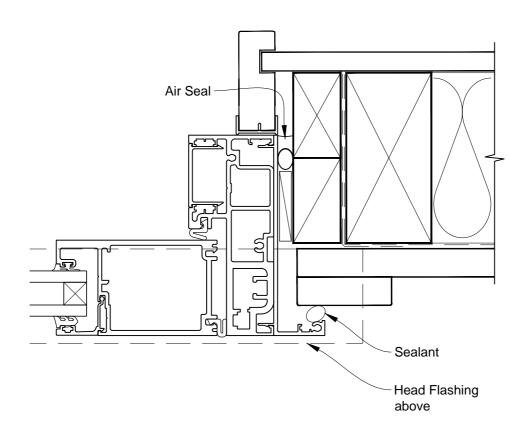




# INSTALLATION DETAIL - ARCHITECTURAL 106mm SERIES BIFOLD DOOR OPEN OUT ON BOARD & BATTEN DIRECT FIXED CLADDING

Date: 01.03.14 Set

Scale: 1:2 CAD Ref.: ASBO106BB-DJ





## INSTALLATION DETAIL - ARCHITECTURAL 106mm SERIES BIFOLD DOOR OPEN OUT ON BOARD & BATTEN DIRECT FIXED CLADDING

Date: 01.03.14

Scale: 1:2 CAD Re

CAD Ref.: ASBO106BB-DS

