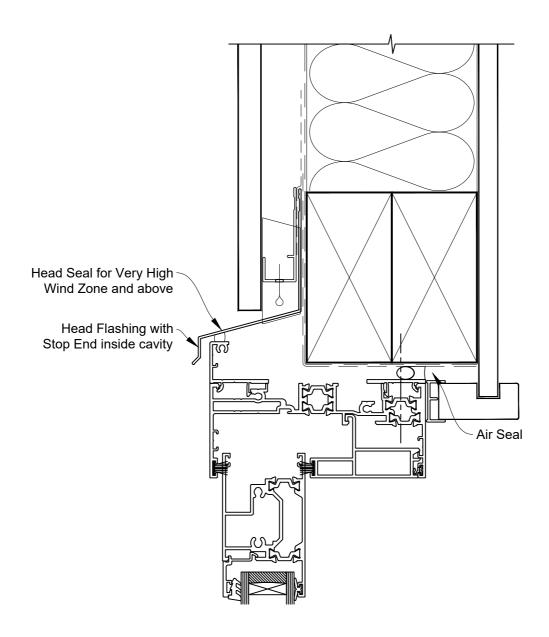


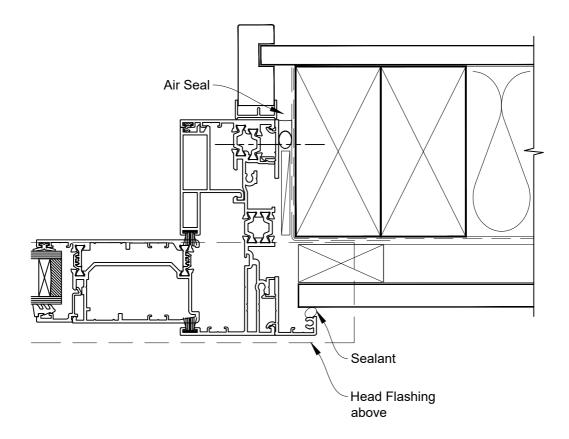
**Date:** 01.09.23 **Scale:** 1:2 **CAD Ref.:** TA114SWFS-CH







**Date:** 01.09.23 **Scale:** 1:2 **CAD Ref.:** TA114SWFS-CJ

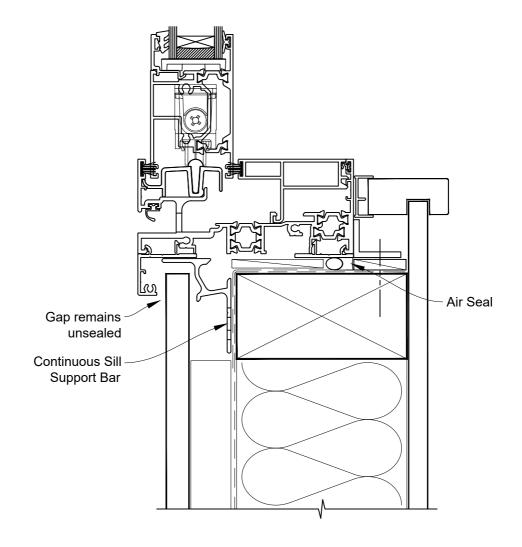






**Date:** 01.09.23 **Scale:** 1:2 **CAD Ref.:** TA114SWFS-CS

#### **FACING INFILL OPTION**

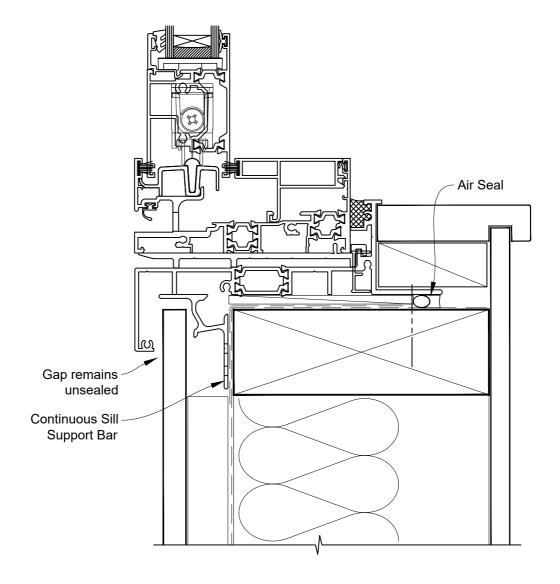






**Date:** 01.09.23 **Scale:** 1:2 **CAD Ref.:** TA114SWFS-CS2

#### **SILL TRAY OPTION**

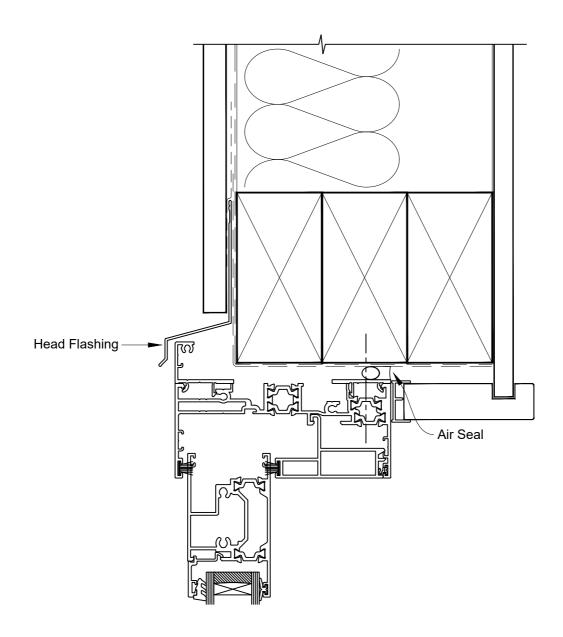






# INSTALLATION DETAIL - ARCHITECTURAL THERMAL HEART 114mm SLIDING WINDOW ON FLAT SHEET DIRECT FIXED CLADDING

**Date:** 01.09.23 **Scale:** 1:2 **CAD Ref.:** TA114SWFS-DH

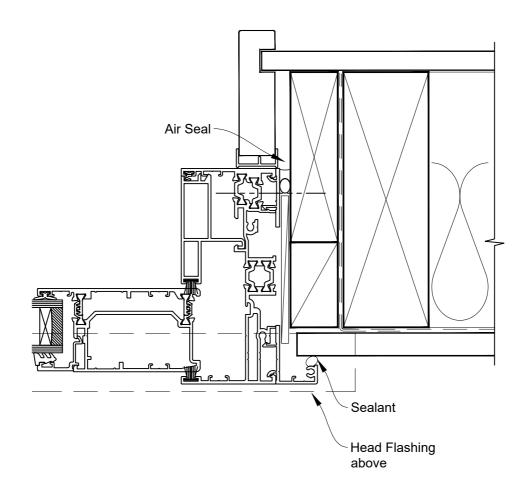






# INSTALLATION DETAIL - ARCHITECTURAL THERMAL HEART 114mm SLIDING WINDOW ON FLAT SHEET DIRECT FIXED CLADDING

**Date:** 01.09.23 **Scale:** 1:2 **CAD Ref.:** TA114SWFS-DJ



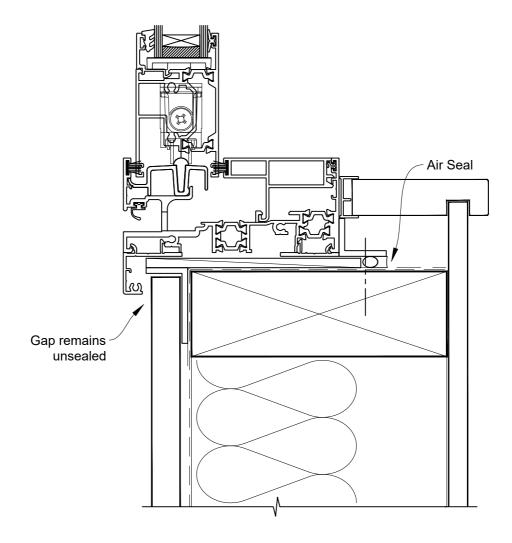




# INSTALLATION DETAIL - ARCHITECTURAL THERMAL HEART 114mm SLIDING WINDOW ON FLAT SHEET DIRECT FIXED CLADDING

**Date:** 01.09.23 **Scale:** 1:2 **CAD Ref.:** TA114SWFS-DS

#### **FACING INFILL OPTION**







# INSTALLATION DETAIL - ARCHITECTURAL THERMAL HEART 114mm SLIDING WINDOW ON FLAT SHEET DIRECT FIXED CLADDING

**Date:** 01.09.23 **Scale:** 1:2 **CAD Ref.:** TA114SWFS-DS2

#### **SILL TRAY OPTION**

