
Bi-fold Windows



Sill track and panel roller.

Key Features


- Bottom rolling with an in-frame track for optimum panel support
- A wide range of configurations available
- Assured smooth operation through enhanced adjustability
- Adjustable jamb pivots remove and stresses in bi-fold geometry
- A slender door stile and rail option is available to minimise visual intrusion
- Overlights possible
- Maximum glass thickness of 44mm IGU compliance with NZBC clause H1 Energy Efficiency requires high performing Low-E double glazing.




Slender rail option



Urbo, Miro and Icon bi-fold handle.



Bi-fold window stile.



Bi-fold window meeting stiles.

Specifications

Dimensions

Because they use the bi-fold door system, windows can be built to tall heights with a recommended panel size of 2000mm high by 900mm wide

Maximum Glass Thickness

44mm IGU

Thermal Values

Complies with the Construction R-values provided in NZBC clause H1, Appendix E, table E1.1.1.

Performance

Tested to Extra High wind zone

Design Considerations

- Careful consideration of bi-fold use is required when projecting on to decks or pedestrian areas
- Consider the ease of reaching to the bi-fold handle if the window is placed beyond a bench
- A good option for maximum views and ventilation when open, but needs to be monitored if windy conditions occur
- Free-swinging panels are not recommended in bi-fold window applications
- In closed position, bi-fold window stiles impact views.





EBOSS Technical drawings & product information - eboss.co.nz

masterspec For specifications - masterspec.co.nz