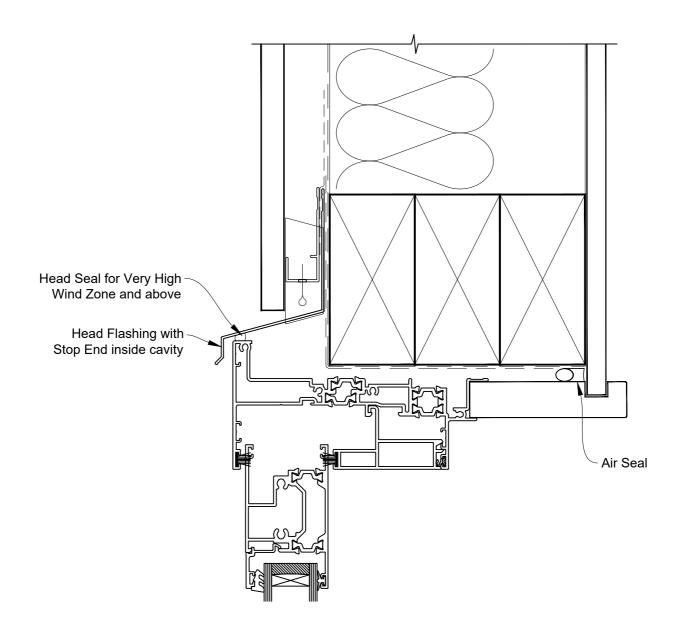


INSTALLATION DETAIL - 44mm METRO THERMAL HEART SLIDING WINDOW OUT ON FLAT SHEET CAVITY CONSTRUCTION

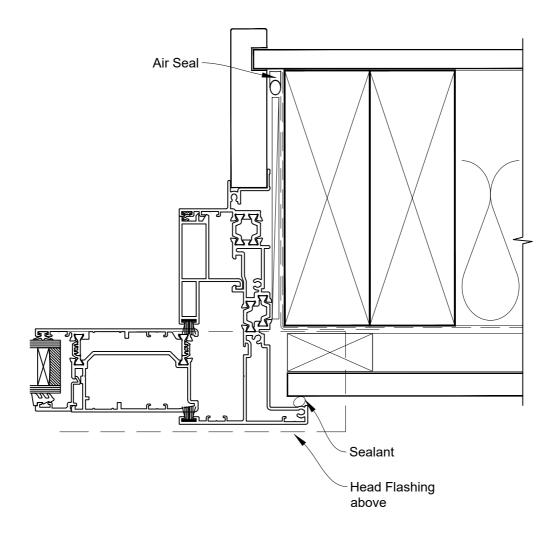
Date: 01.03.23 **Scale:** 1:2 **CAD Ref.:** TM44SWFS-CH





INSTALLATION DETAIL - 44mm METRO THERMAL HEART SLIDING WINDOW OUT ON FLAT SHEET CAVITY CONSTRUCTION

Date: 01.03.23 **Scale:** 1:2 **CAD Ref.:** TM44SWFS-CJ

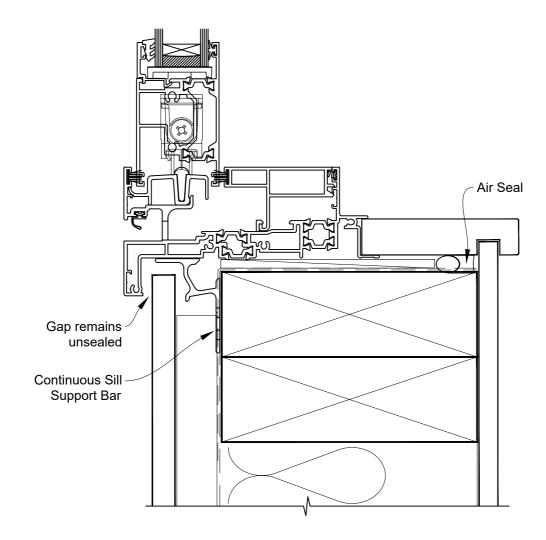






INSTALLATION DETAIL - 44mm METRO THERMAL HEART SLIDING WINDOW OUT ON FLAT SHEET CAVITY CONSTRUCTION

Date: 01.03.23 **Scale:** 1:2 **CAD Ref.:** TM44SWFS-CS

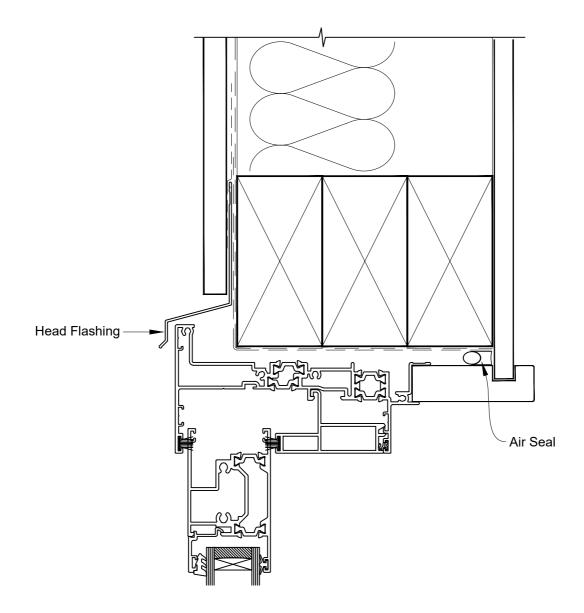






INSTALLATION DETAIL - 44mm METRO THERMAL HEART SLIDING WINDOW ON FLAT SHEET DIRECT FIXED CLADDING

Date: 01.03.23 **Scale:** 1:2 **CAD Ref.:** TM44SWFS-DH

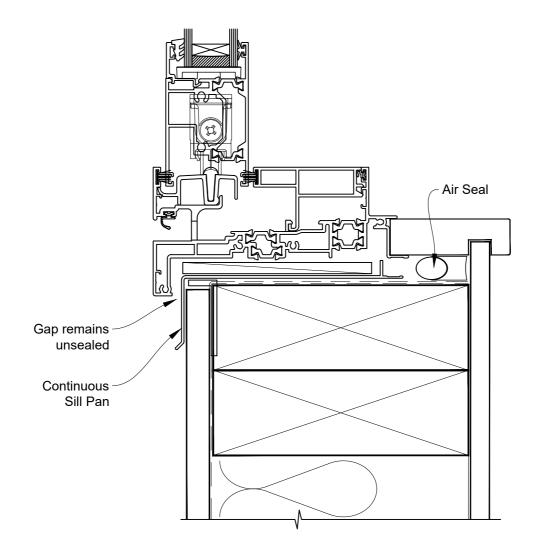






INSTALLATION DETAIL - 44mm METRO THERMAL HEART SLIDING WINDOW ON FLAT SHEET DIRECT FIXED CLADDING

Date: 01.03.23 **Scale:** 1:2 **CAD Ref.:** TM44SWFS-DS







INSTALLATION DETAIL - 44mm METRO THERMAL HEART SLIDING WINDOW ON FLAT SHEET DIRECT FIXED CLADDING

Date: 01.03.23 **Scale:** 1:2 **CAD Ref.:** TM44SWFS-DJ

