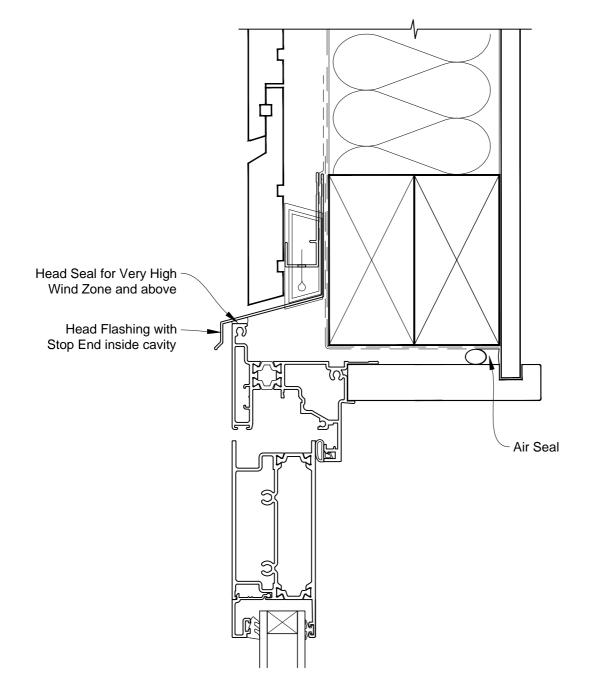


INSTALLATION DETAIL - METRO THERMAL HEART HINGED DOOR OPEN OUT ON RUSTICATED WEATHERBOARD CAVITY CONSTRUCTION

Date: 01.03.14

Scale: 1:2 CAD Ref

CAD Ref.: MTHORW-CH

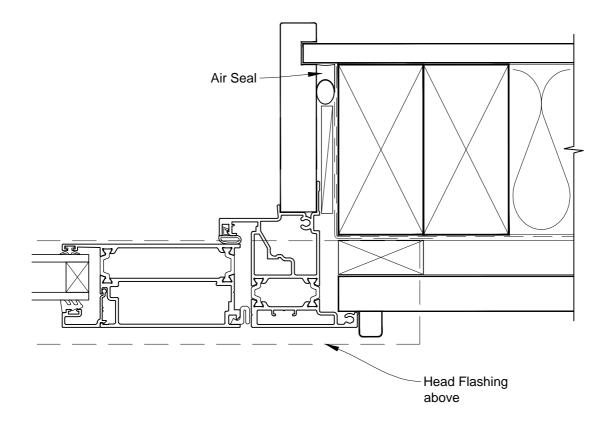




INSTALLATION DETAIL - METRO THERMAL HEART HINGED DOOR OPEN OUT ON RUSTICATED WEATHERBOARD CAVITY CONSTRUCTION

Date: 01.03.14 **Scale:** 1:2

1:2 CAD Ref.: MTHORW-CJ







INSTALLATION DETAIL - METRO THERMAL HEART HINGED DOOR OPEN OUT ON RUSTICATED WEATHERBOARD CAVITY CONSTRUCTION

Date: 01.03.14

Scale: 1:2 CAD Ref.: MTHORW-CS

Continuous Sill

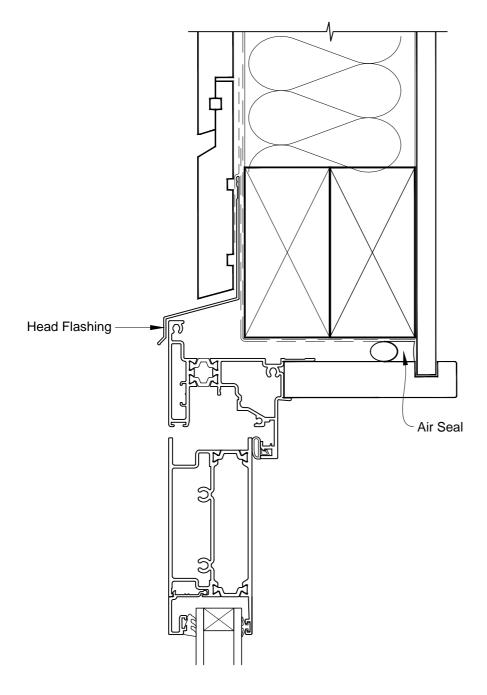


INSTALLATION DETAIL - METRO THERMAL HEART HINGED DOOR OPEN OUT ON RUSTICATED WEATHERBOARD DIRECT FIXED CLADDING

Date: 01.03.14

Scale: 1:2 CAD R

CAD Ref.: MTHORW-DH

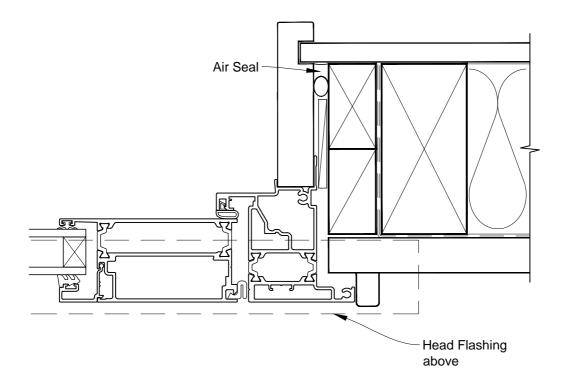




INSTALLATION DETAIL - METRO THERMAL HEART HINGED DOOR OPEN OUT ON RUSTICATED WEATHERBOARD DIRECT FIXED CLADDING

Date: 01.03.14 **Scale:** 1:2 **C**

Scale: 1:2 CAD Ref.: MTHORW-DJ







INSTALLATION DETAIL - METRO THERMAL HEART HINGED DOOR OPEN OUT ON RUSTICATED WEATHERBOARD DIRECT FIXED CLADDING

Date: 01.03.14

Scale: 1:2 CAD Ref.:

CAD Ref.: MTHORW-DS

