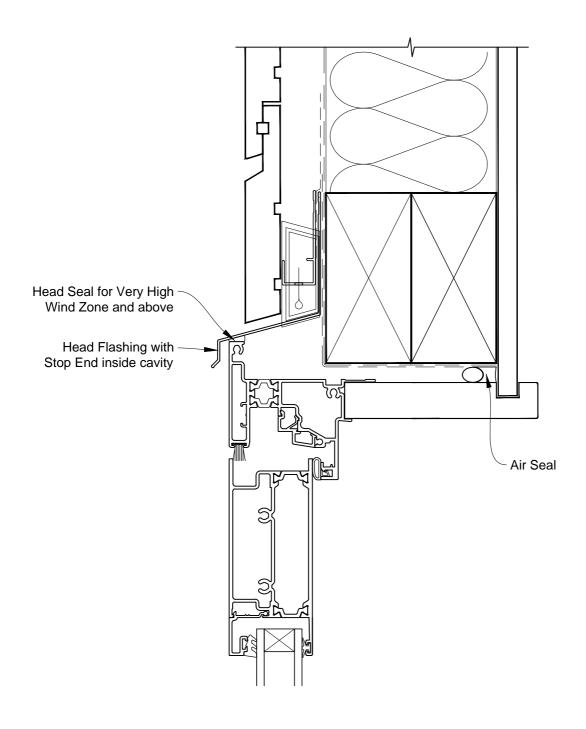


INSTALLATION DETAIL - METRO THERMAL HEART BIFOLD DOOR OPEN OUT ON RUSTICATED WEATHERBOARD CAVITY CONSTRUCTION

Date: 01.03.14 Scale: 1:2 CAD Ref.: MTBORW-CH

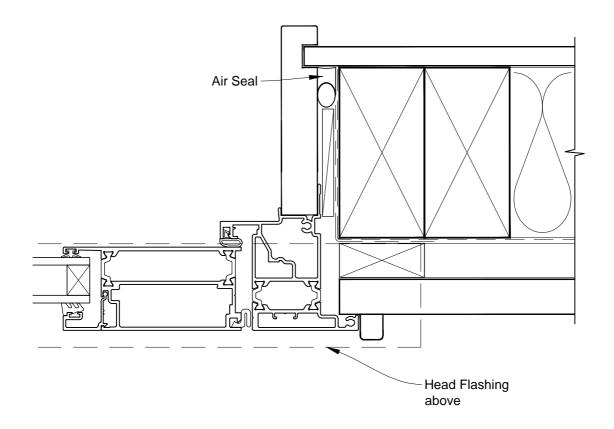






INSTALLATION DETAIL - METRO THERMAL HEART BIFOLD DOOR OPEN OUT ON RUSTICATED WEATHERBOARD CAVITY CONSTRUCTION

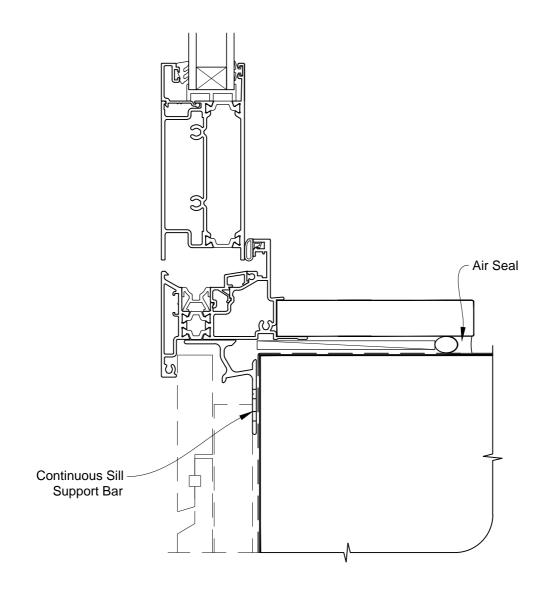
Date: 01.03.14 Scale: 1:2 CAD Ref.: MTBORW-CJ





INSTALLATION DETAIL - METRO THERMAL HEART BIFOLD DOOR OPEN OUT ON RUSTICATED WEATHERBOARD CAVITY CONSTRUCTION

Date: 01.03.14 Scale: 1:2 CAD Ref.: MTBORW-CS

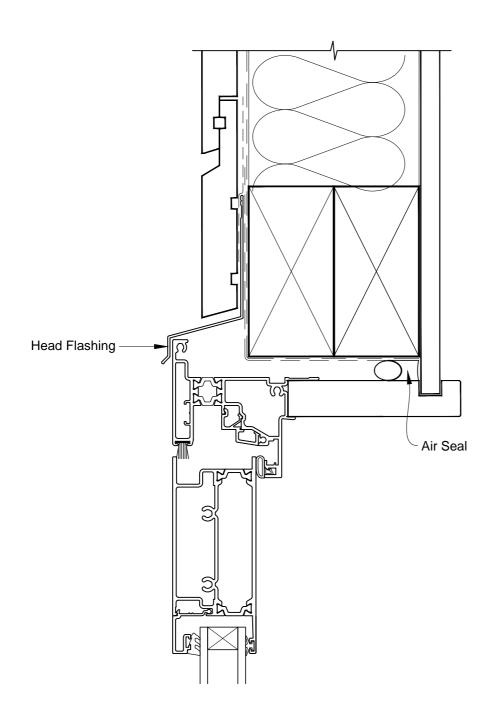






INSTALLATION DETAIL - METRO THERMAL HEART BIFOLD DOOR OPEN OUT ON RUSTICATED WEATHERBOARD DIRECT FIXED CLADDING

Date: 01.03.14 Scale: 1:2 CAD Ref.: MTBORW-DH

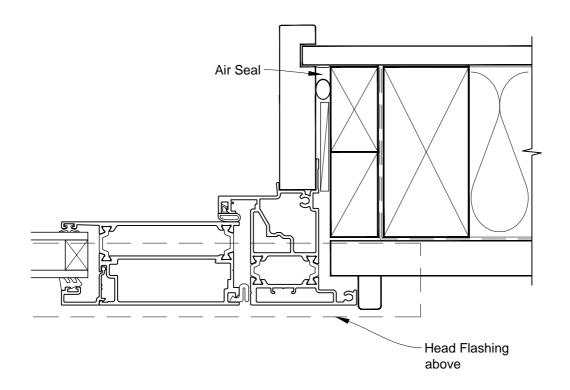






INSTALLATION DETAIL - METRO THERMAL HEART BIFOLD DOOR OPEN OUT ON RUSTICATED WEATHERBOARD DIRECT FIXED CLADDING

Date: 01.03.14 Scale: 1:2 CAD Ref.: MTBORW-DJ







INSTALLATION DETAIL - METRO THERMAL HEART BIFOLD DOOR OPEN OUT ON RUSTICATED WEATHERBOARD DIRECT FIXED CLADDING

Date: 01.03.14 Scale: 1:2 CAD Ref.: MTBORW-DS

