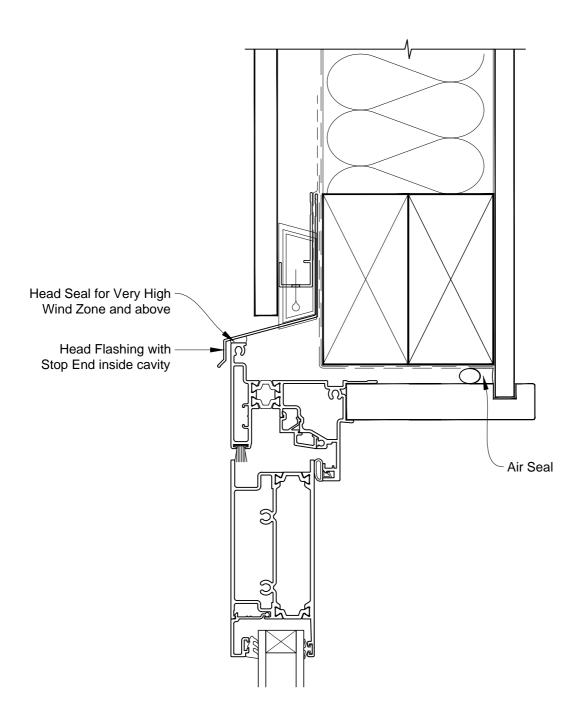


INSTALLATION DETAIL - METRO THERMAL HEART BIFOLD DOOR OPEN OUT ON FLAT SHEET CAVITY CONSTRUCTION

Date: 01.03.14 Scale: 1:2 CAD Ref.: MTBOFS-CH

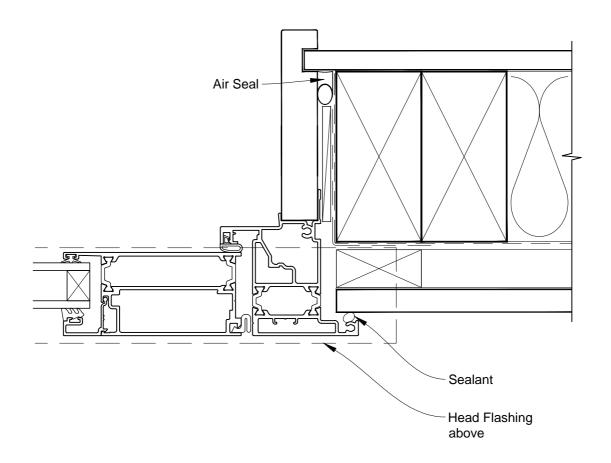






INSTALLATION DETAIL - METRO THERMAL HEART BIFOLD DOOR OPEN OUT ON FLAT SHEET CAVITY CONSTRUCTION

Date: 01.03.14 Scale: 1:2 CAD Ref.: MTBOFS-CJ

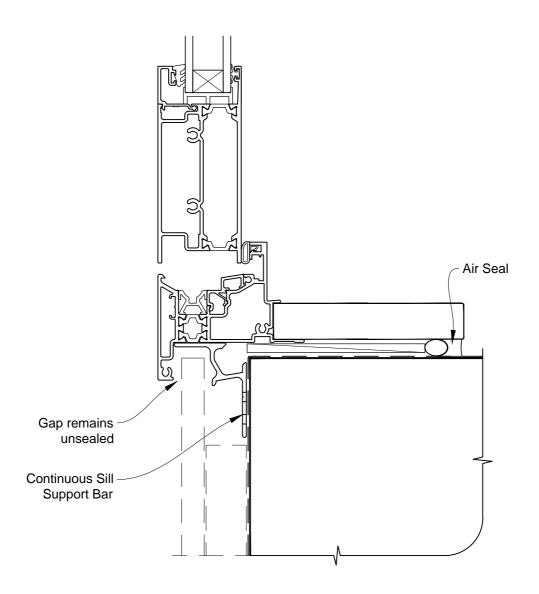






INSTALLATION DETAIL - METRO THERMAL HEART BIFOLD DOOR OPEN OUT ON FLAT SHEET CAVITY CONSTRUCTION

Date: 01.03.14 Scale: 1:2 CAD Ref.: MTBOFS-CS

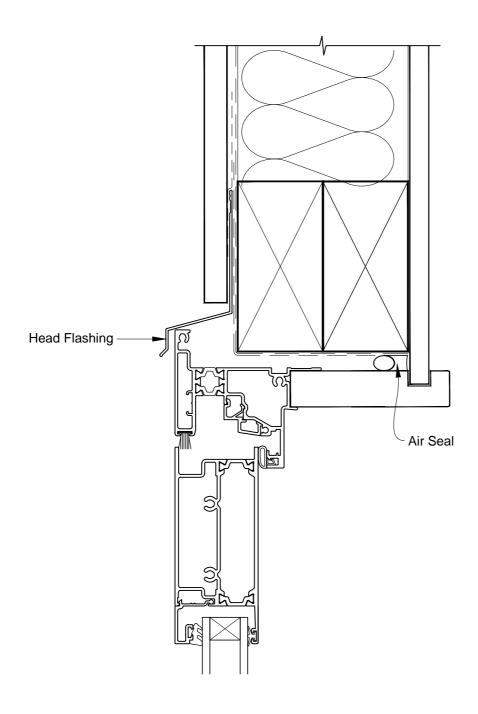






INSTALLATION DETAIL - METRO THERMAL HEART BIFOLD DOOR OPEN OUT ON FLAT SHEET DIRECT FIXED CLADDING

Date: 01.03.14 Scale: 1:2 CAD Ref.: MTBOFS-DH

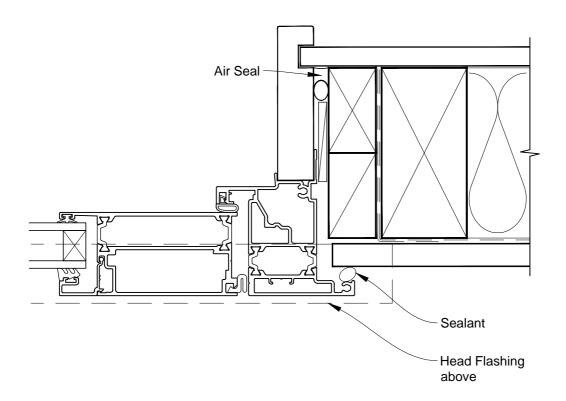






INSTALLATION DETAIL - METRO THERMAL HEART BIFOLD DOOR OPEN OUT ON FLAT SHEET DIRECT FIXED CLADDING

Date: 01.03.14 Scale: 1:2 CAD Ref.: MTBOFS-DJ







INSTALLATION DETAIL - METRO THERMAL HEART BIFOLD DOOR OPEN OUT ON FLAT SHEET DIRECT FIXED CLADDING

Date: 01.03.14 Scale: 1:2 CAD Ref.: MTBOFS-DS

