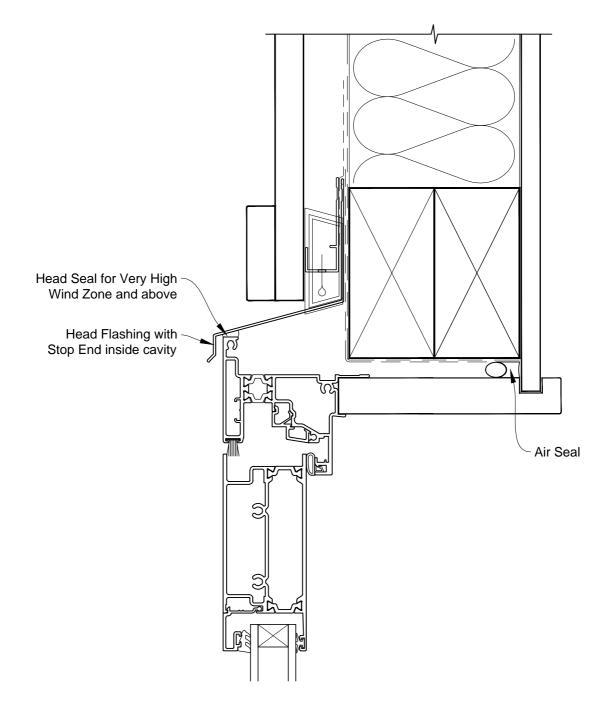


INSTALLATION DETAIL - METRO THERMAL HEART BIFOLD DOOR OPEN OUT ON BOARD & BATTEN CAVITY CONSTRUCTION

Date: 01.03.14

Scale: 1:2 CAD Ref.: MTBOBB-CH

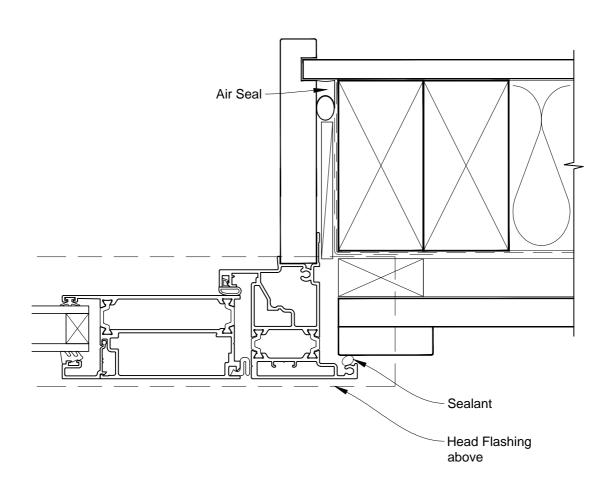




INSTALLATION DETAIL - METRO THERMAL HEART BIFOLD DOOR OPEN OUT ON BOARD & BATTEN CAVITY CONSTRUCTION

Date: 01.03.14

Scale: 1:2 CAD Ref.: MTBOBB-CJ



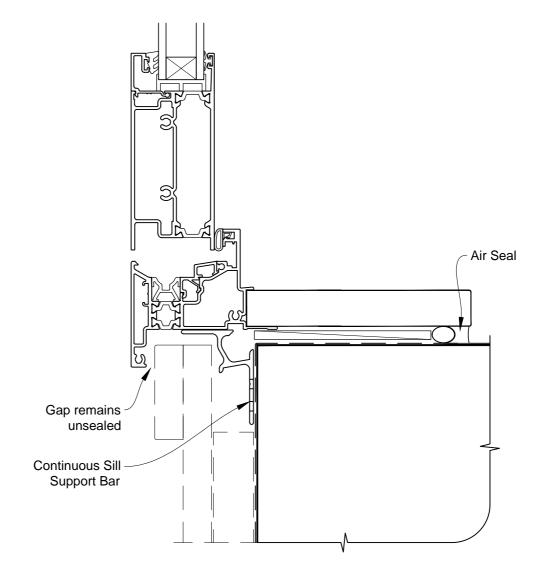




INSTALLATION DETAIL - METRO THERMAL HEART BIFOLD DOOR OPEN OUT ON BOARD & BATTEN CAVITY CONSTRUCTION

Date: 01.03.14 **Scale:** 1:2

1:2 CAD Ref.: MTBOBB-CS



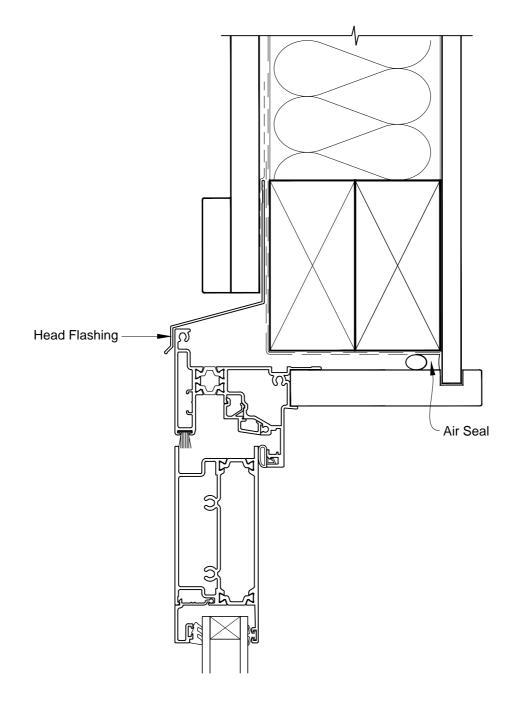




INSTALLATION DETAIL - METRO THERMAL HEART BIFOLD DOOR OPEN OUT ON BOARD & BATTEN DIRECT FIXED CLADDING

Date: 01.03.14

Scale: 1:2 CAD Ref.: MTBOBB-DH

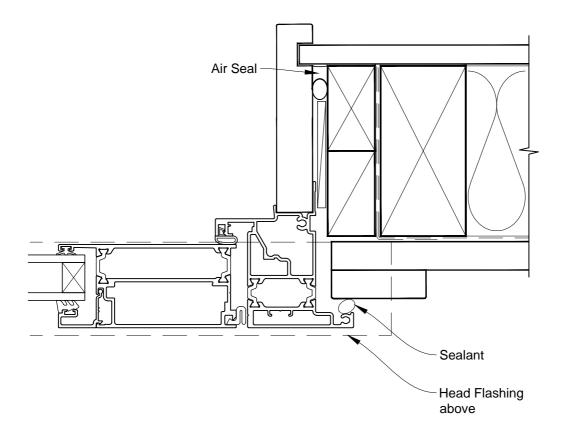




INSTALLATION DETAIL - METRO THERMAL HEART BIFOLD DOOR OPEN OUT ON BOARD & BATTEN DIRECT FIXED CLADDING

Date: 01.03.14 S

Scale: 1:2 CAD Ref.: MTBOBB-DJ







INSTALLATION DETAIL - METRO THERMAL HEART BIFOLD DOOR OPEN OUT ON BOARD & BATTEN DIRECT FIXED CLADDING

Date: 01.03.14

Scale: 1:2 CAD Ref.: MTBOBB-DS

