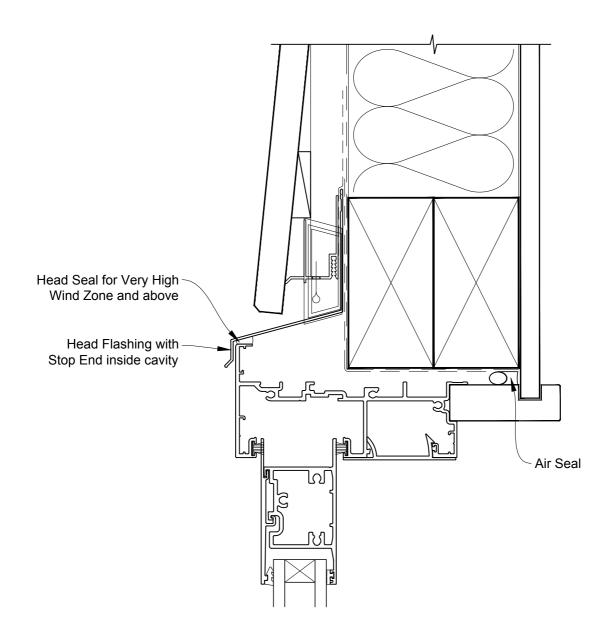
INSTALLATION DETAIL - METRO SERIES SLIDING WINDOW ON BEVELBACK WEATHERBOARD CAVITY CONSTRUCTION

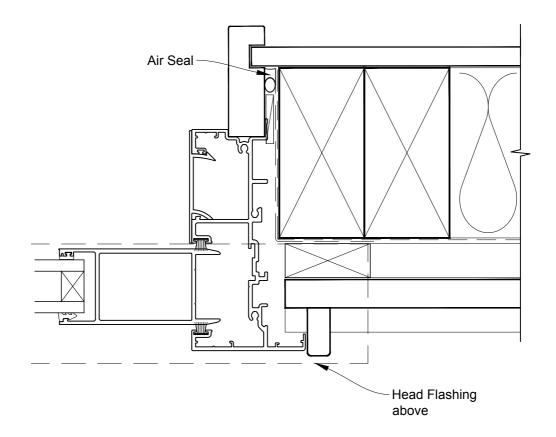
Date: 01.10.16 Scale: 1:2 CAD Ref.: MSSWBW-CH





INSTALLATION DETAIL - METRO SERIES SLIDING WINDOW ON BEVELBACK WEATHERBOARD CAVITY CONSTRUCTION

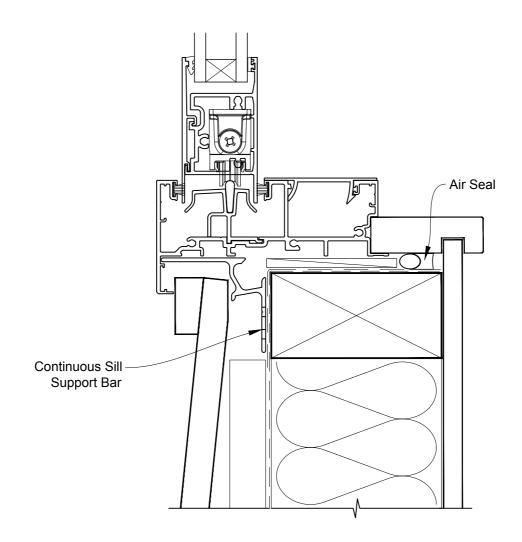
Date: 01.10.16 Scale: 1:2 CAD Ref.: MSSWBW-CJ





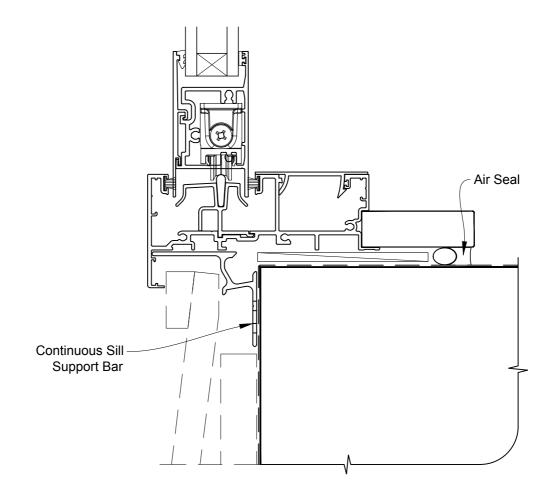
INSTALLATION DETAIL - METRO SERIES SLIDING WINDOW ON BEVELBACK WEATHERBOARD CAVITY CONSTRUCTION

Date: 01.10.16 Scale: 1:2 CAD Ref.: MSSWBW-CS





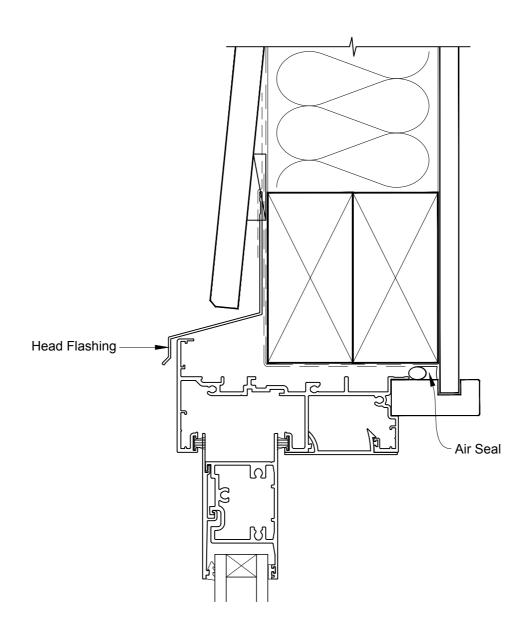
INSTALLATION DETAIL - METRO SERIES SLIDING WINDOW ON BEVELBACK WEATHERBOARD CAVITY CONSTRUCTION





INSTALLATION DETAIL - METRO SERIES SLIDING WINDOW ON BEVELBACK WEATHERBOARD DIRECT FIXED CLADDING

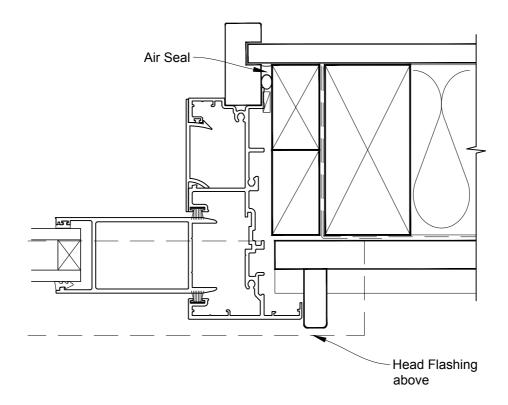
Date: 01.10.16 Scale: 1:2 CAD Ref.: MSSWBW-DH





INSTALLATION DETAIL - METRO SERIES SLIDING WINDOW ON BEVELBACK WEATHERBOARD DIRECT FIXED CLADDING

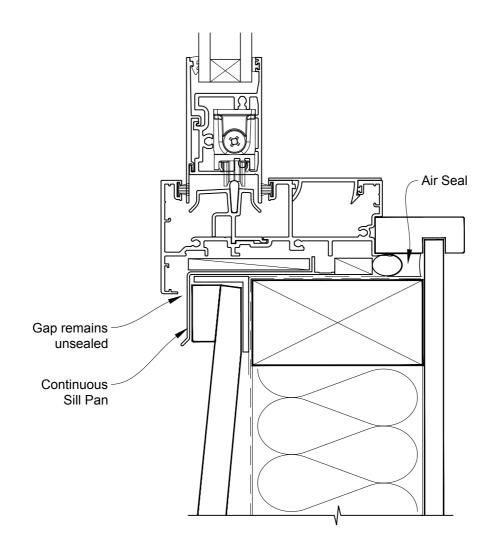
Date: 01.10.16 Scale: 1:2 CAD Ref.: MSSWBW-DJ





INSTALLATION DETAIL - METRO SERIES SLIDING WINDOW ON BEVELBACK WEATHERBOARD DIRECT FIXED CLADDING

Date: 01.10.16 Scale: 1:2 CAD Ref.: MSSWBW-DS





INSTALLATION DETAIL - METRO SERIES SLIDING WINDOW ON BEVELBACK WEATHERBOARD DIRECT FIXED CLADDING

Date: 01.10.16 **Scale:** 1:2 **CAD Ref.:** MSSWBW-DS2

