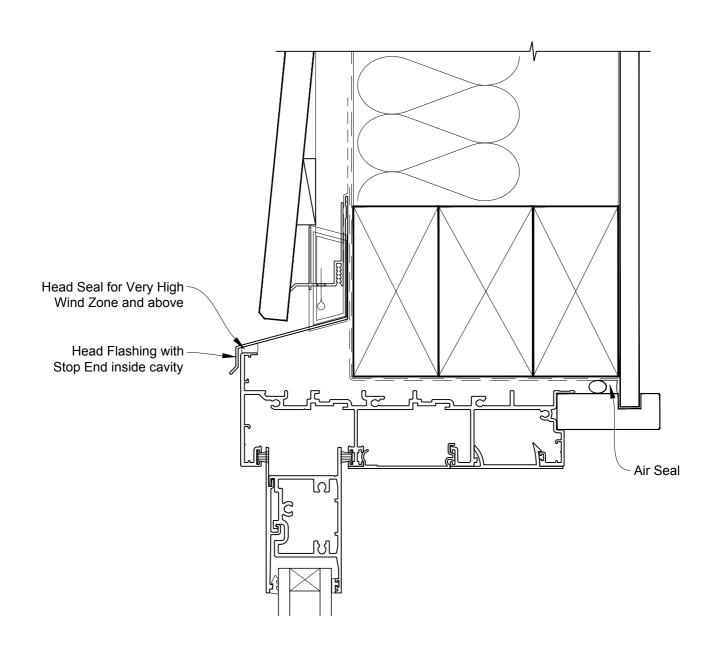
INSTALLATION DETAIL - METRO SERIES MULTISLIDER WINDOW ON BEVELBACK WEATHERBOARD CAVITY CONSTRUCTION

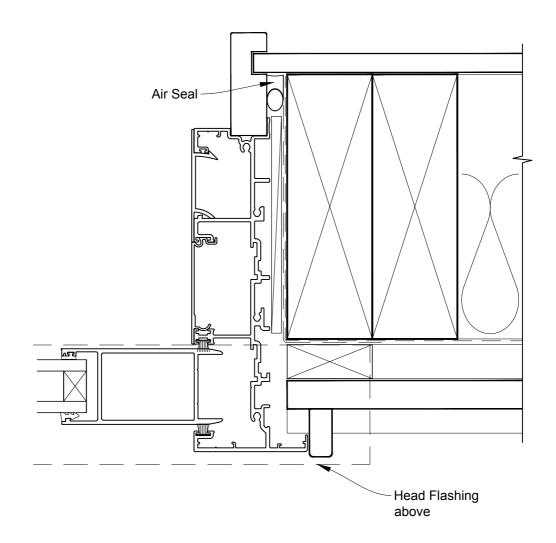
Date: 01.10.16 Scale: 1:2 CAD Ref.: MSMWBW-CH





INSTALLATION DETAIL - METRO SERIES MULTISLIDER WINDOW ON BEVELBACK WEATHERBOARD CAVITY CONSTRUCTION

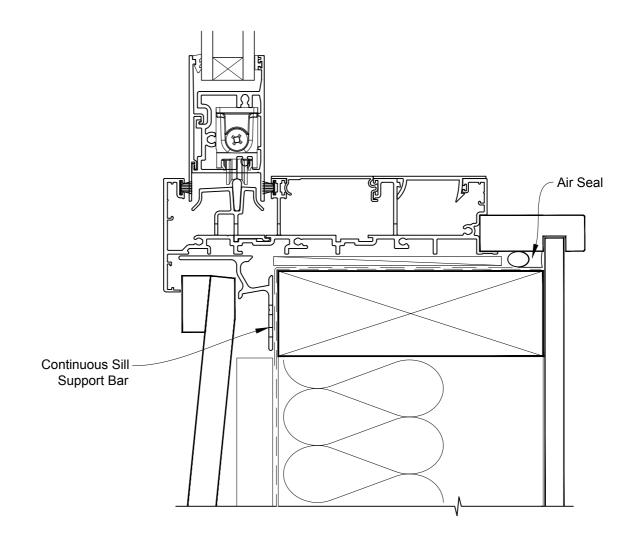
Date: 01.10.16 Scale: 1:2 CAD Ref.: MSMWBW-CJ





INSTALLATION DETAIL - METRO SERIES MULTISLIDER WINDOW ON BEVELBACK WEATHERBOARD CAVITY CONSTRUCTION

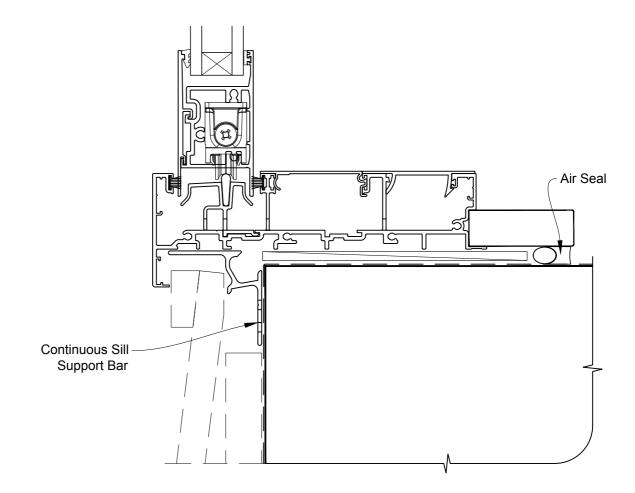
Date: 01.10.16 Scale: 1:2 CAD Ref.: MSMWBW-CS





INSTALLATION DETAIL - METRO SERIES MULTISLIDER WINDOW ON BEVELBACK WEATHERBOARD CAVITY CONSTRUCTION

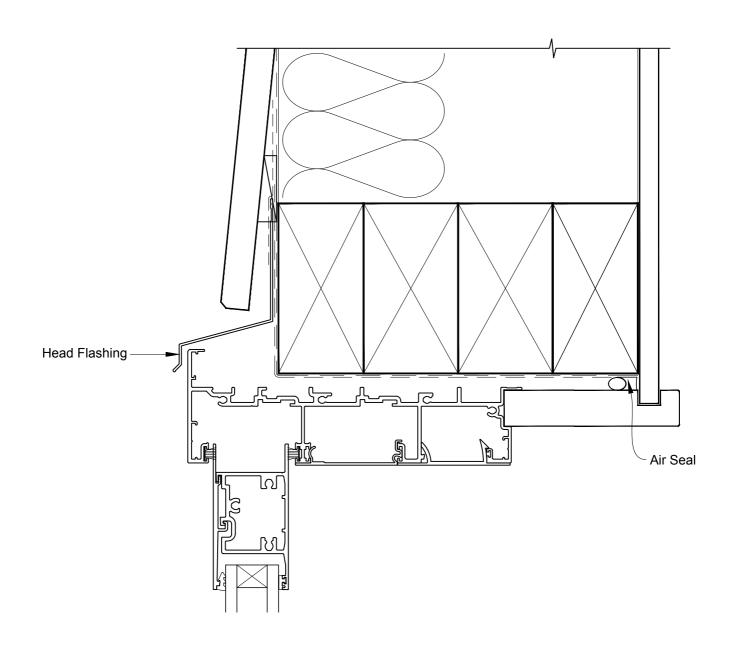
Date: 01.10.16 **Scale:** 1:2 **CAD Ref.:** MSMWBW-CS2





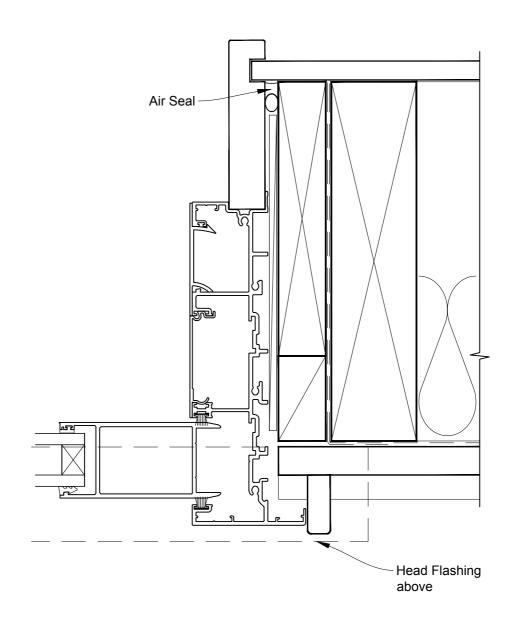
INSTALLATION DETAIL - METRO SERIES MULTISLIDER WINDOW ON BEVELBACK WEATHERBOARD DIRECT FIXED CLADDING

Date: 01.10.16 Scale: 1:2 CAD Ref.: MSMWBW-DH



INSTALLATION DETAIL - METRO SERIES MULTISLIDER WINDOW ON BEVELBACK WEATHERBOARD DIRECT FIXED CLADDING

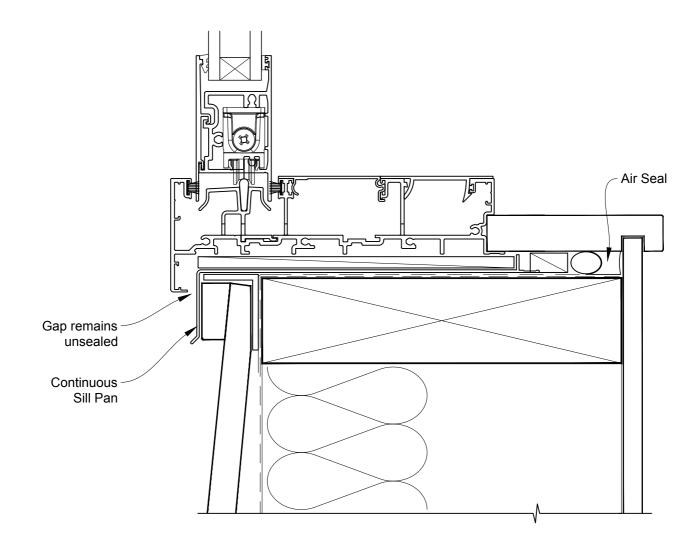
Date: 01.10.16 Scale: 1:2 CAD Ref.: MSMWBW-DJ





INSTALLATION DETAIL - METRO SERIES MULTISLIDER WINDOW ON BEVELBACK WEATHERBOARD DIRECT FIXED CLADDING

Date: 01.10.16 Scale: 1:2 CAD Ref.: MSMWBW-DS





INSTALLATION DETAIL - METRO SERIES MULTISLIDER WINDOW ON BEVELBACK WEATHERBOARD DIRECT FIXED CLADDING

Date: 01.10.16 **Scale:** 1:2 **CAD Ref.:** MSMWBW-DS2

