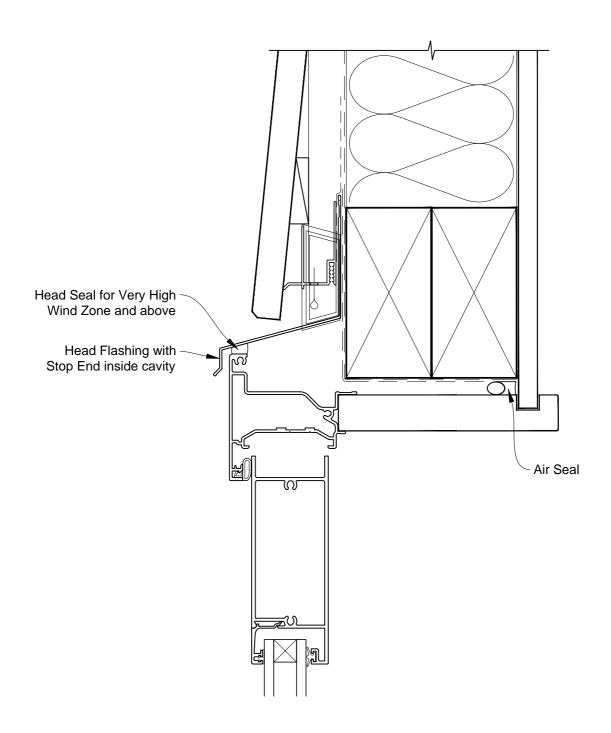
_METRO SERIES

INSTALLATION DETAIL - METRO SERIES HINGED DOOR OPEN IN ON BEVELBACK WEATHERBOARD CAVITY CONSTRUCTION

Date: 01.03.14 Scale: 1:2 CAD Ref.: MSHIBW-CH

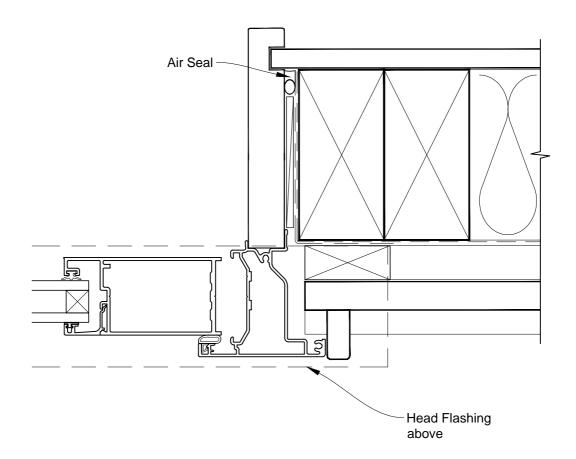




_METRO SERIES

INSTALLATION DETAIL - METRO SERIES HINGED DOOR OPEN IN ON BEVELBACK WEATHERBOARD CAVITY CONSTRUCTION

Date: 01.03.14 Scale: 1:2 CAD Ref.: MSHIBW-CJ

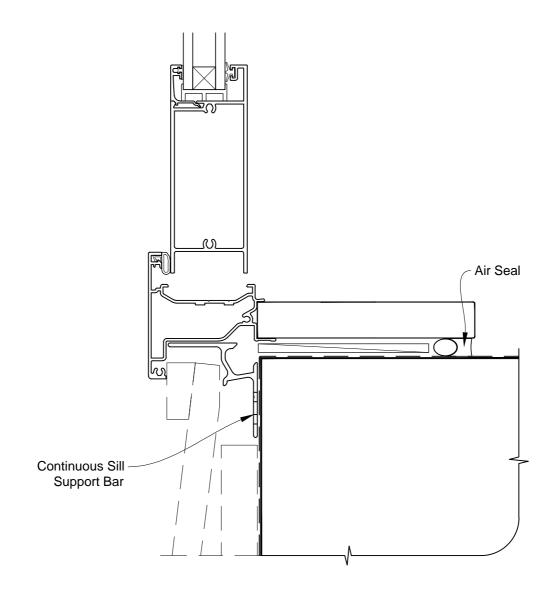




METRO SERIES

INSTALLATION DETAIL - METRO SERIES HINGED DOOR OPEN IN ON BEVELBACK WEATHERBOARD CAVITY CONSTRUCTION

Date: 01.03.14 Scale: 1:2 CAD Ref.: MSHIBW-CS

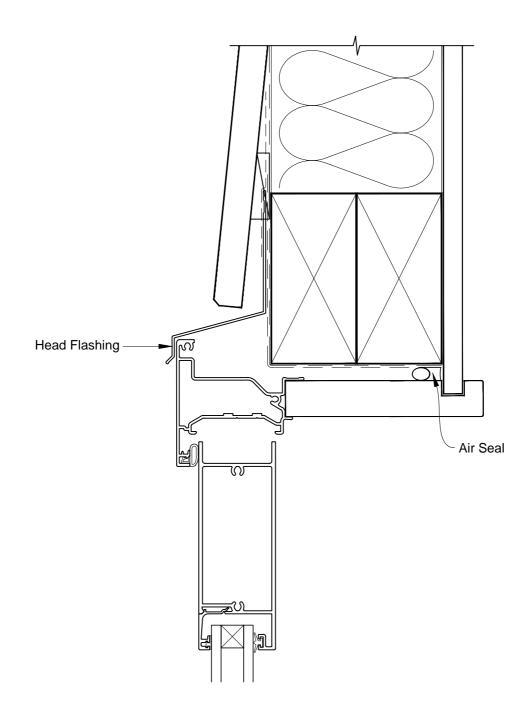




METRO SERIES

INSTALLATION DETAIL - METRO SERIES HINGED DOOR OPEN IN ON BEVELBACK WEATHERBOARD DIRECT FIXED CLADDING

Date: 01.03.14 Scale: 1:2 CAD Ref.: MSHIBW-DH

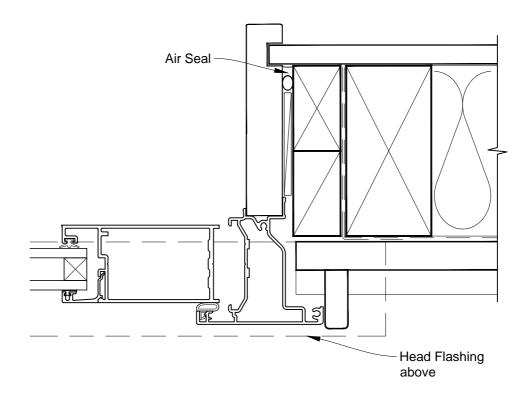




METRO SERIES

INSTALLATION DETAIL - METRO SERIES HINGED DOOR OPEN IN ON BEVELBACK WEATHERBOARD DIRECT FIXED CLADDING

Date: 01.03.14 Scale: 1:2 CAD Ref.: MSHIBW-DJ





_METRO SERIES

INSTALLATION DETAIL - METRO SERIES HINGED DOOR OPEN IN ON BEVELBACK WEATHERBOARD DIRECT FIXED CLADDING

Date: 01.03.14 Scale: 1:2 CAD Ref.: MSHIBW-DS

