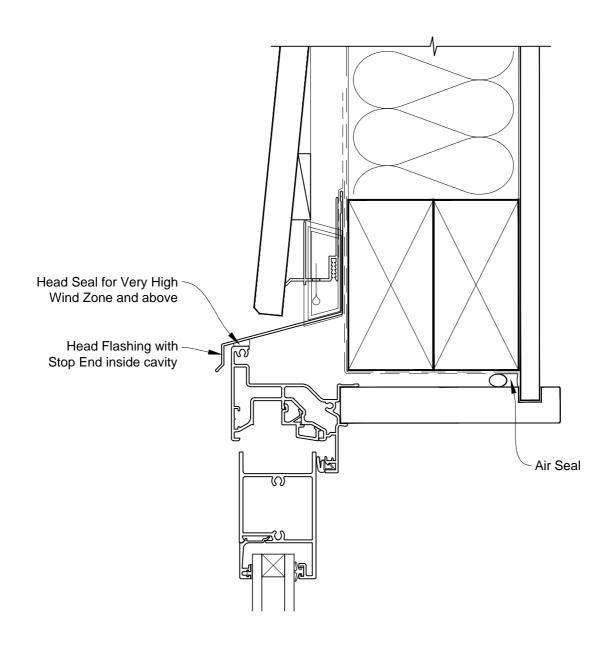
INSTALLATION DETAIL - METRO SERIES BIFOLD WINDOW ON BEVELBACK WEATHERBOARD CAVITY CONSTRUCTION

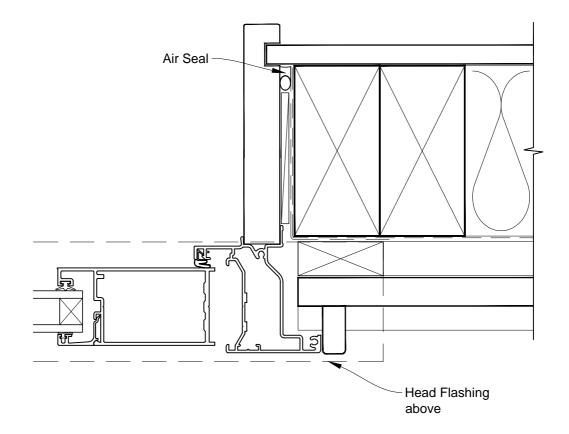
Date: 01.03.14 Scale: 1:2 CAD Ref.: MSBWBW-CH





INSTALLATION DETAIL - METRO SERIES BIFOLD WINDOW ON BEVELBACK WEATHERBOARD CAVITY CONSTRUCTION

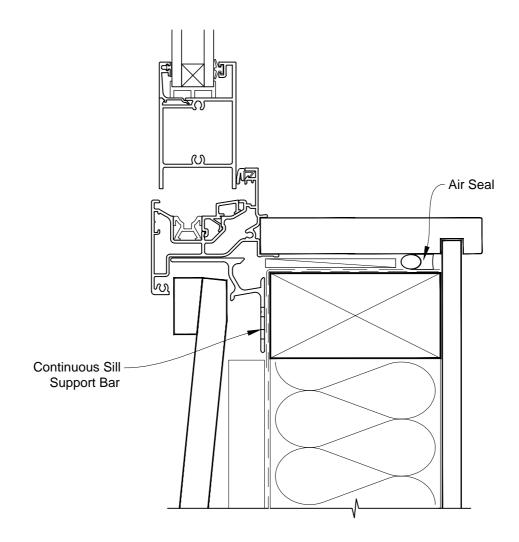
Date: 01.03.14 Scale: 1:2 CAD Ref.: MSBWBW-CJ





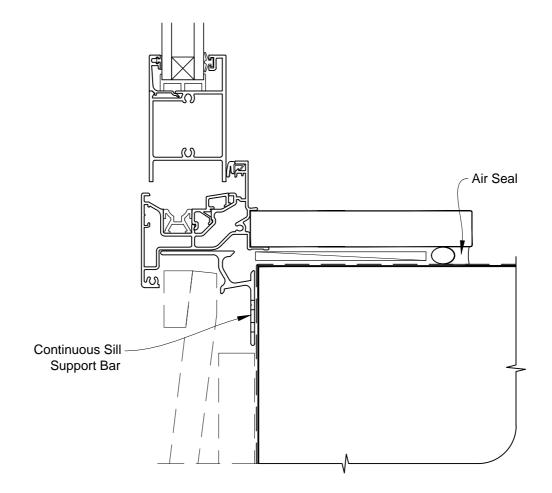
INSTALLATION DETAIL - METRO SERIES BIFOLD WINDOW ON BEVELBACK WEATHERBOARD CAVITY CONSTRUCTION

Date: 01.03.14 Scale: 1:2 CAD Ref.: MSBWBW-CS





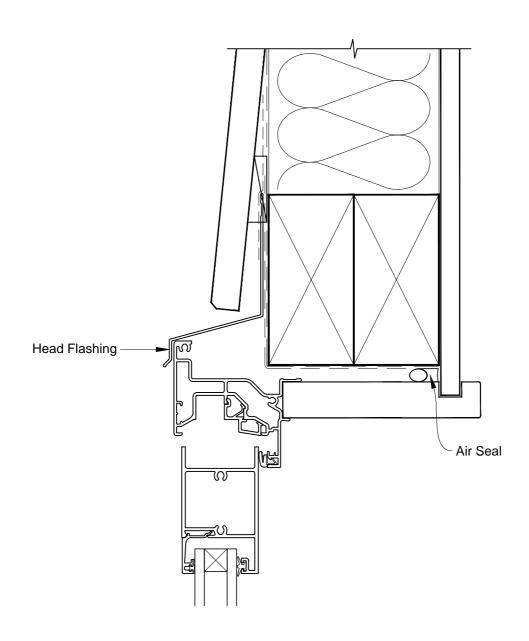
INSTALLATION DETAIL - METRO SERIES BIFOLD WINDOW ON BEVELBACK WEATHERBOARD CAVITY CONSTRUCTION





INSTALLATION DETAIL - METRO SERIES BIFOLD WINDOW ON BEVELBACK WEATHERBOARD DIRECT FIXED CLADDING

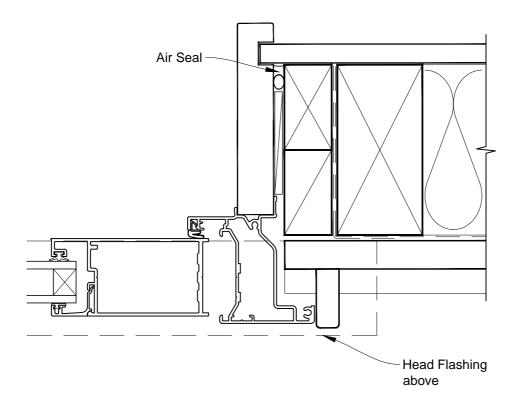
Date: 01.03.14 Scale: 1:2 CAD Ref.: MSBWBW-DH





INSTALLATION DETAIL - METRO SERIES BIFOLD WINDOW ON BEVELBACK WEATHERBOARD DIRECT FIXED CLADDING

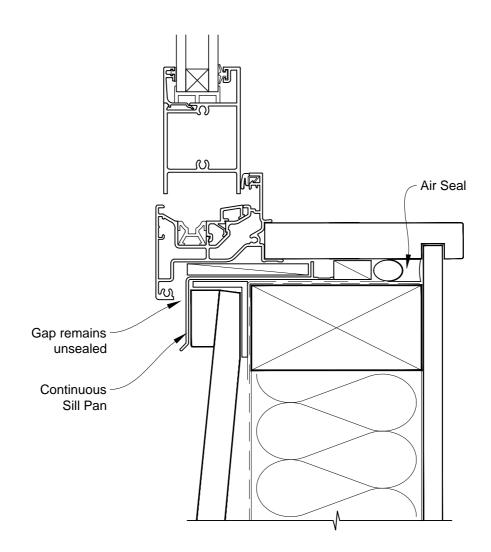
Date: 01.03.14 Scale: 1:2 CAD Ref.: MSBWBW-DJ





INSTALLATION DETAIL - METRO SERIES BIFOLD WINDOW ON BEVELBACK WEATHERBOARD DIRECT FIXED CLADDING

Date: 01.03.14 Scale: 1:2 CAD Ref.: MSBWBW-DS





INSTALLATION DETAIL - METRO SERIES BIFOLD WINDOW ON BEVELBACK WEATHERBOARD DIRECT FIXED CLADDING

Date: 01.03.14 **Scale:** 1:2 **CAD Ref.:** MSBWBW-DS2

