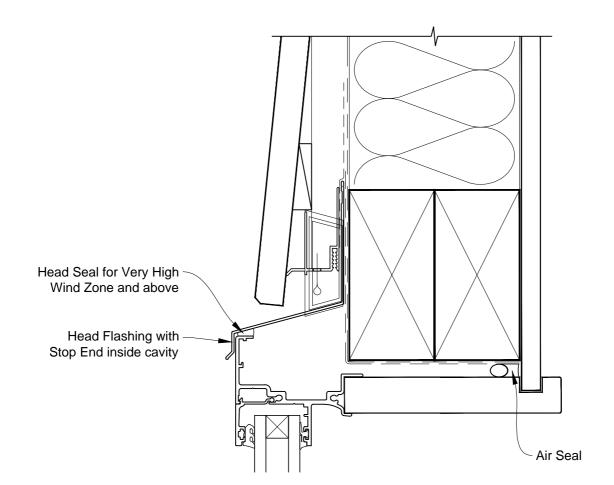
## INSTALLATION DETAIL - METRO SERIES AWNING WINDOW ON BEVELBACK WEATHERBOARD CAVITY CONSTRUCTION

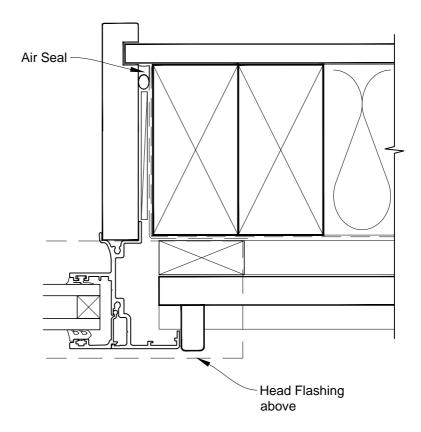
Date: 01.03.14 Scale: 1:2 CAD Ref.: MSAWBW-CH





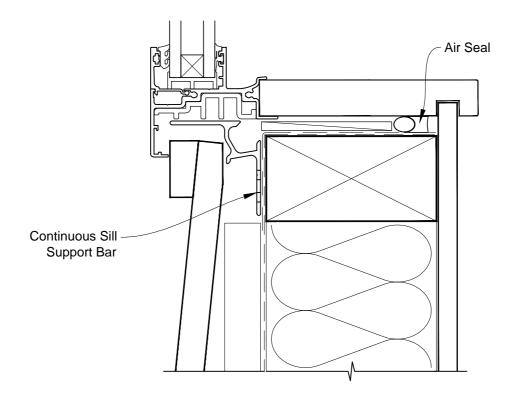
# INSTALLATION DETAIL - METRO SERIES AWNING WINDOW ON BEVELBACK WEATHERBOARD CAVITY CONSTRUCTION

Date: 01.03.14 Scale: 1:2 CAD Ref.: MSAWBW-CJ



## INSTALLATION DETAIL - METRO SERIES AWNING WINDOW ON BEVELBACK WEATHERBOARD CAVITY CONSTRUCTION

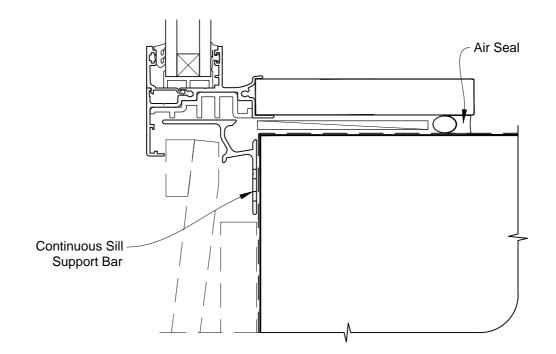
Date: 01.03.14 Scale: 1:2 CAD Ref.: MSAWBW-CS





## INSTALLATION DETAIL - METRO SERIES AWNING WINDOW ON BEVELBACK WEATHERBOARD CAVITY CONSTRUCTION

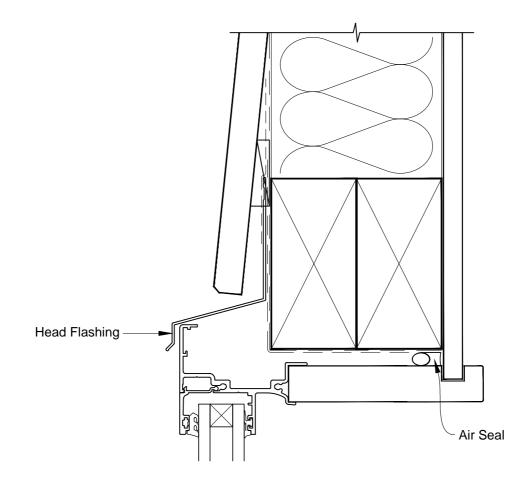
**Date**: 01.03.14 **Scale**: 1:2 **CAD Ref.**: MSAWBW-CS2





### INSTALLATION DETAIL - METRO SERIES AWNING WINDOW ON BEVELBACK WEATHERBOARD DIRECT FIXED CLADDING

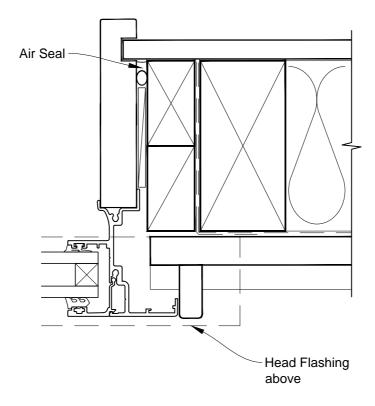
Date: 01.03.14 Scale: 1:2 CAD Ref.: MSAWBW-DH





### INSTALLATION DETAIL - METRO SERIES AWNING WINDOW ON BEVELBACK WEATHERBOARD DIRECT FIXED CLADDING

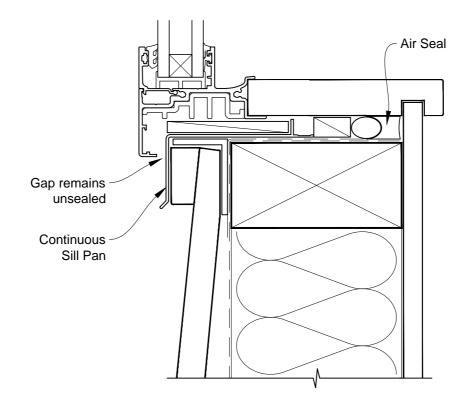
Date: 01.03.14 Scale: 1:2 CAD Ref.: MSAWBW-DJ





### INSTALLATION DETAIL - METRO SERIES AWNING WINDOW ON BEVELBACK WEATHERBOARD DIRECT FIXED CLADDING

Date: 01.03.14 Scale: 1:2 CAD Ref.: MSAWBW-DS





### INSTALLATION DETAIL - METRO SERIES AWNING WINDOW ON BEVELBACK WEATHERBOARD DIRECT FIXED CLADDING

**Date**: 01.03.14 **Scale**: 1:2 **CAD Ref.**: MSAWBW-DS2

