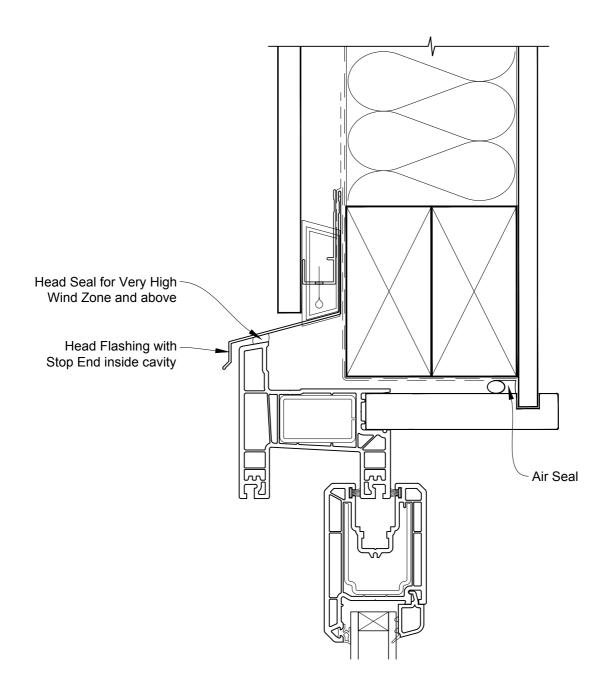


# INSTALLATION DETAIL - KLIMA SERIES SLIDING DOOR TWO PANELS ON FLAT SHEET CAVITY CONSTRUCTION

**Date:** 01.01.17 **Scale:** 1:2 **CAD Ref.:** KSS2FS-CH

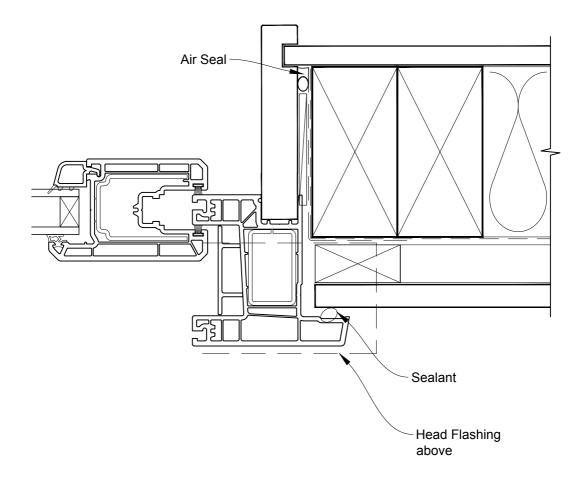






# INSTALLATION DETAIL - KLIMA SERIES SLIDING DOOR TWO PANELS ON FLAT SHEET CAVITY CONSTRUCTION

**Date:** 01.01.17 **Scale:** 1:2 **CAD Ref.:** KSS2FS-CJ

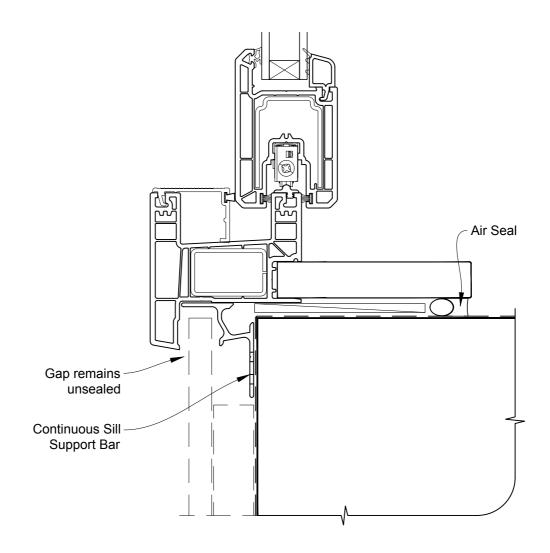






# INSTALLATION DETAIL - KLIMA SERIES SLIDING DOOR TWO PANELS ON FLAT SHEET CAVITY CONSTRUCTION

**Date:** 01.01.17 **Scale:** 1:2 **CAD Ref.:** KSS2FS-CS

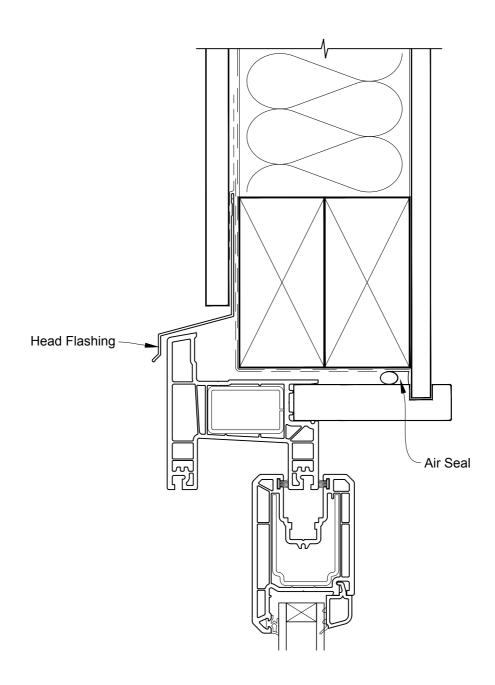






# INSTALLATION DETAIL - KLIMA SERIES SLIDING DOOR TWO PANELS ON FLAT SHEET DIRECT FIXED CLADDING

**Date:** 01.01.17 **Scale:** 1:2 **CAD Ref.:** KSS2FS-DH

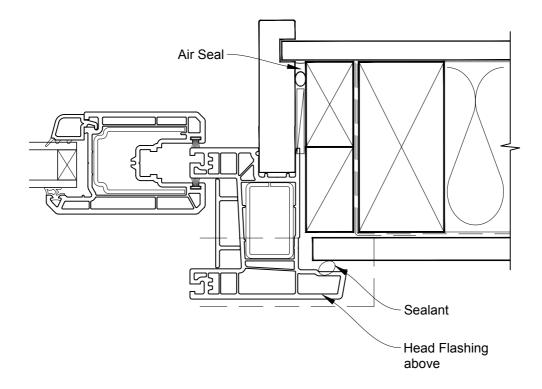






# INSTALLATION DETAIL - KLIMA SERIES SLIDING DOOR TWO PANELS ON FLAT SHEET DIRECT FIXED CLADDING

**Date:** 01.01.17 **Scale:** 1:2 **CAD Ref.:** KSS2FS-DJ







# INSTALLATION DETAIL - KLIMA SERIES SLIDING DOOR TWO PANELS ON FLAT SHEET DIRECT FIXED CLADDING

**Date:** 01.01.17 **Scale:** 1:2 **CAD Ref.:** KSS2FS-DS

