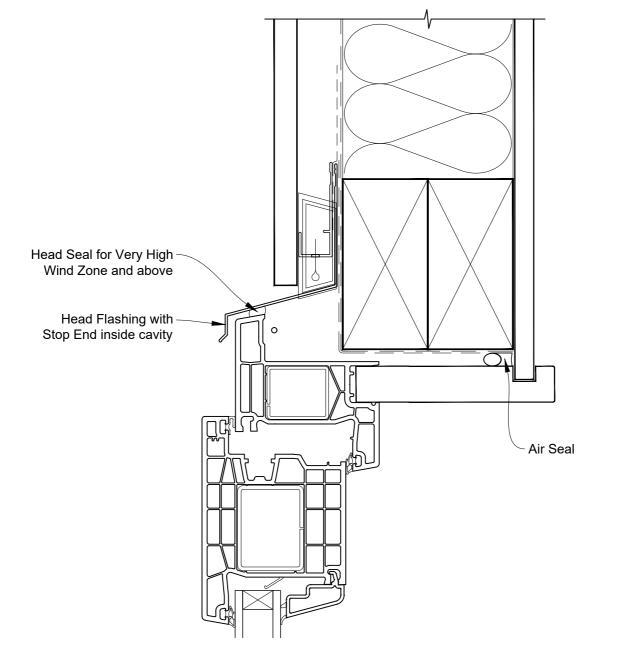


## INSTALLATION DETAIL - KLIMA SERIES HINGED DOOR OPEN OUT ON FLAT SHEET CAVITY CONSTRUCTION

Date: 01.06.20

Scale: 1:2 CAD Ref.: KSHOFS-CH



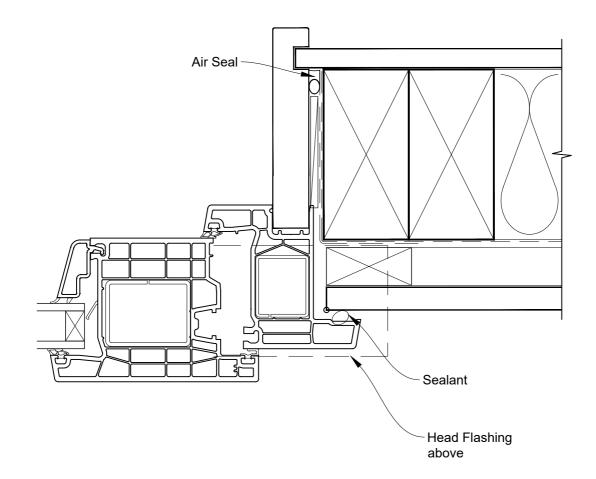




# INSTALLATION DETAIL - KLIMA SERIES HINGED DOOR OPEN OUT ON FLAT SHEET CAVITY CONSTRUCTION

Date: 01.06.20

Scale: 1:2 CAD Ref.: KSHOFS-CJ



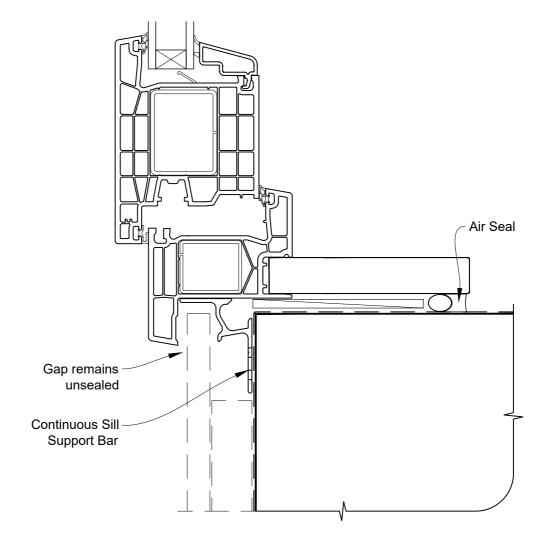


# INSTALLATION DETAIL - KLIMA SERIES HINGED DOOR OPEN OUT ON FLAT SHEET CAVITY CONSTRUCTION

Date: 01.06.20 S

Scale: 1:2 CAD Re

CAD Ref.: KSHOFS-CS





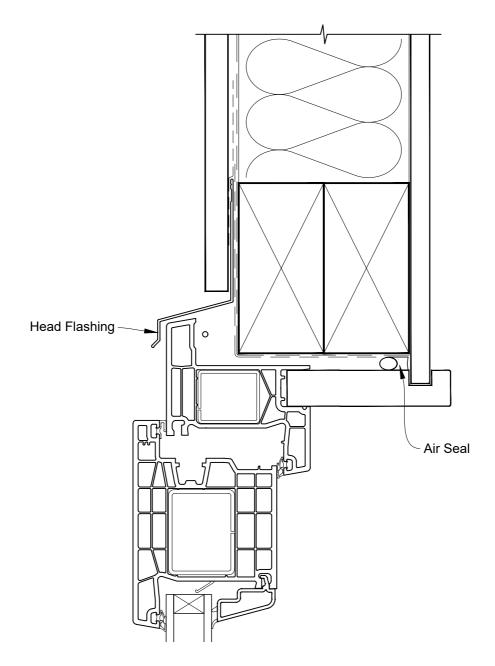


# INSTALLATION DETAIL - KLIMA SERIES HINGED DOOR OPEN OUT ON FLAT SHEET DIRECT FIXED CLADDING

Date: 01.06.20

Scale: 1:2 CAD R

CAD Ref.: KSHOFS-DH





# INSTALLATION DETAIL - KLIMA SERIES HINGED DOOR OPEN OUT ON FLAT SHEET DIRECT FIXED CLADDING

**Date:** 01.06.20 **Scale:** 1:2

1:2 CAD Ref.: KSHOFS-DJ



## INSTALLATION DETAIL - KLIMA SERIES HINGED DOOR OPEN OUT ON FLAT SHEET DIRECT FIXED CLADDING

Date: 01.06.20

Scale: 1:2 CAD Ref.: KSHOFS-DS

Gap remains unsealed Continuous Sill Pan