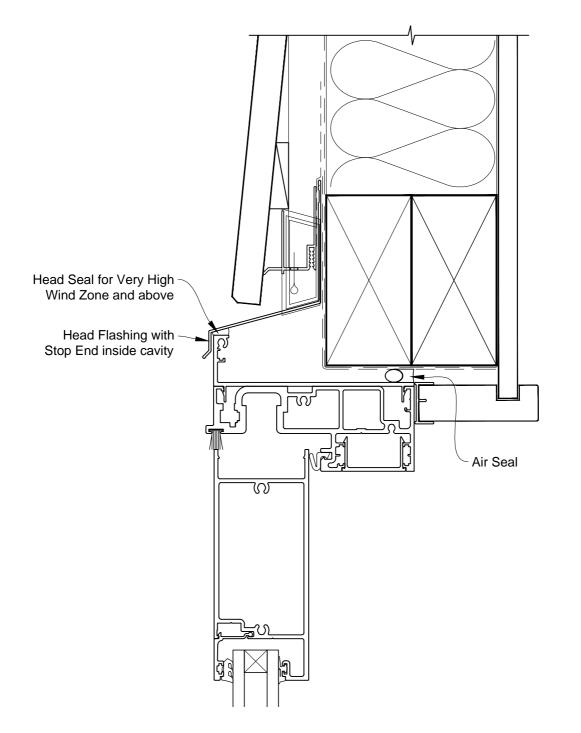


# INSTALLATION DETAIL - ARCHITECTURAL 106mm SERIES BIFOLD DOOR OPEN OUT ON BEVELBACK WEATHERBOARD CAVITY CONSTRUCTION

Date: 01.03.14

Scale: 1:2 CAD Ref.: ASBO106BW-CH



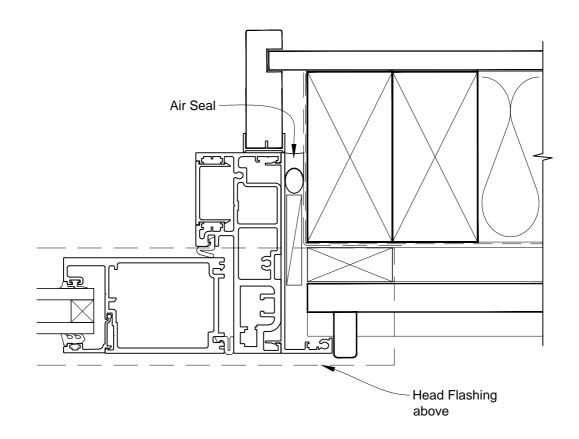




# INSTALLATION DETAIL - ARCHITECTURAL 106mm SERIES BIFOLD DOOR OPEN OUT ON BEVELBACK WEATHERBOARD CAVITY CONSTRUCTION

**Date:** 01.03.14 **Scale:** 1:2

1:2 CAD Ref.: ASBO106BW-CJ





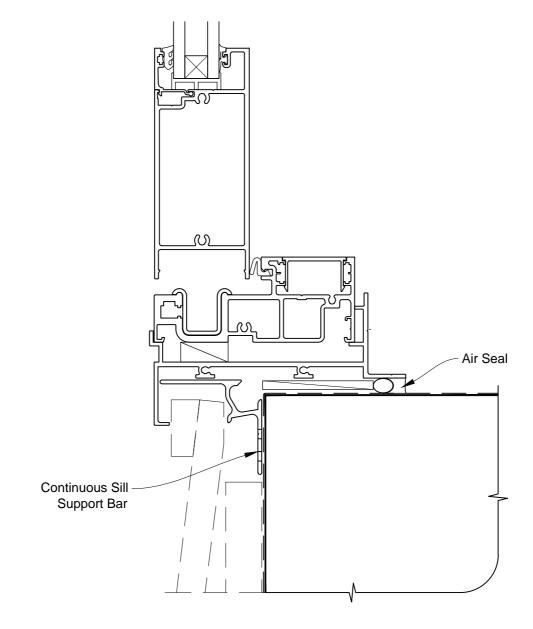


## INSTALLATION DETAIL - ARCHITECTURAL 106mm SERIES BIFOLD DOOR OPEN OUT ON BEVELBACK WEATHERBOARD CAVITY CONSTRUCTION

Date: 01.03.14

**Scale:** 1:2 **CA** 

CAD Ref.: ASBO106BW-CS



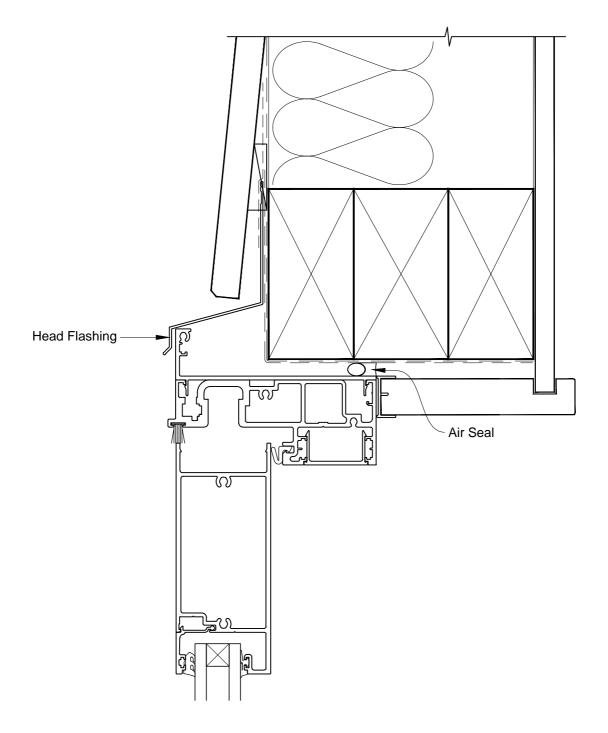




# **INSTALLATION DETAIL - ARCHITECTURAL 106mm SERIES BIFOLD DOOR OPEN OUT ON BEVELBACK WEATHERBOARD** DIRECT FIXED CLADDING

Date: 01.03.14

Scale: 1:2 CAD Ref.: ASBO106BW-DH





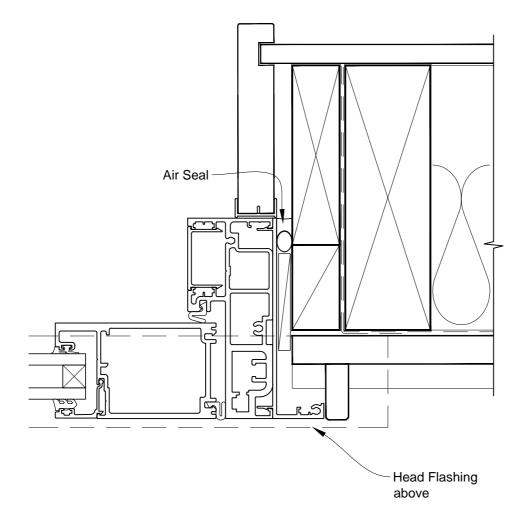


# INSTALLATION DETAIL - ARCHITECTURAL 106mm SERIES BIFOLD DOOR OPEN OUT ON BEVELBACK WEATHERBOARD DIRECT FIXED CLADDING

Date: 01.03.14

Scale: 1:2 CAD Re

2 CAD Ref.: ASBO106BW-DJ





#### INSTALLATION DETAIL - ARCHITECTURAL 106mm SERIES BIFOLD DOOR OPEN OUT ON BEVELBACK WEATHERBOARD DIRECT FIXED CLADDING

Date: 01.03.14

Scale: 1:2 CAD Re

CAD Ref.: ASBO106BW-DS

