2.4.1.1.10 DETAIL DRAWINGS

FIG 1 DIMOND SKYLIGHT FILM DETAIL

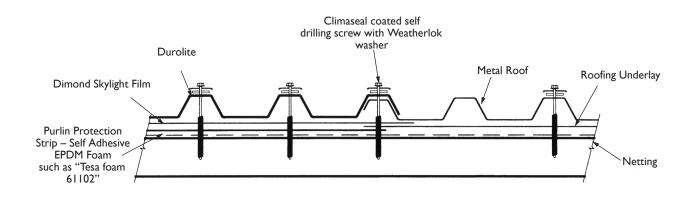
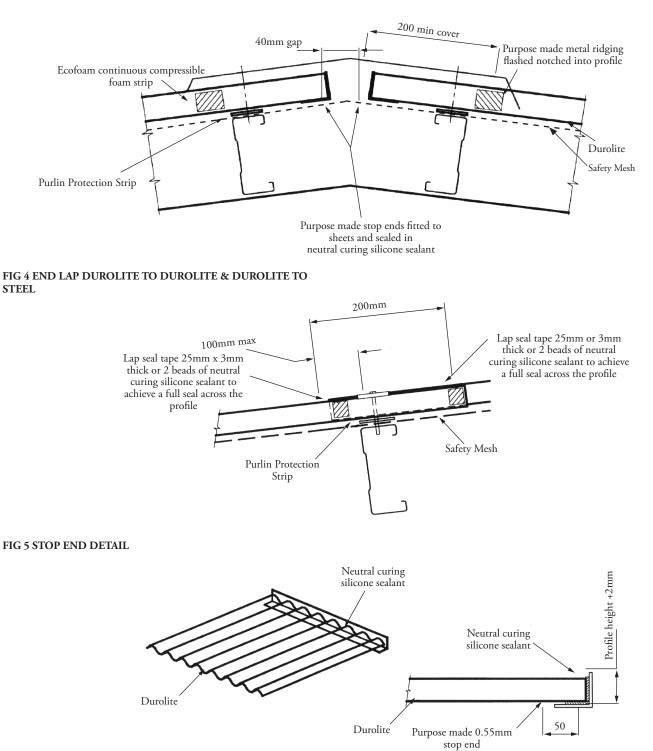


FIG 2 has been deleted

Dimond

2.4.1.1.10 Continued

FIG 3 DETAIL AT RIDGE



2.4.1.1.10 Continued

FIG 6 SIDE LAP DETAIL OF DUROLITE WITH METAL ROOFING (OVER/OVER PROCESS)

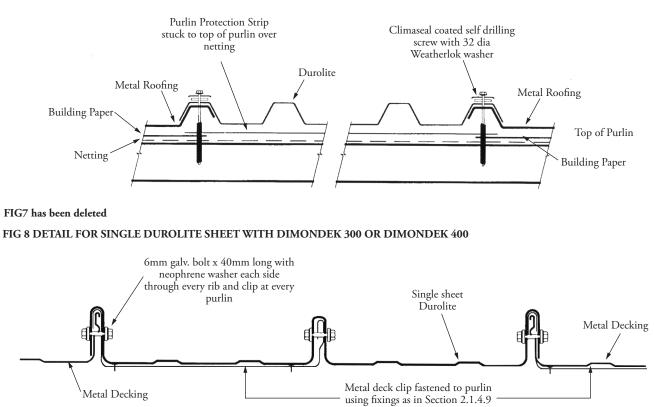


FIG 9 MULTIPLE DUROLITE SHEET DETAIL WITH DIMONDEK 300 OR

DIMONDEK 400 6mm galv. bolt x 40mm long with neophrene washer each side through rib and tee rail at edge laps every 600mm centre Durolite Tee rail at every side lap fastened to purlin through both flanges with 10g x 25mm wafer head screw

Continued on next page...

Dimond

2.4.1.1.10 Continued

FIG 10 DUROLITE DIMONDEK 630 ENDLAP OVER METAL ROOFING

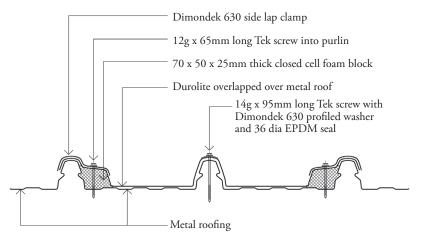
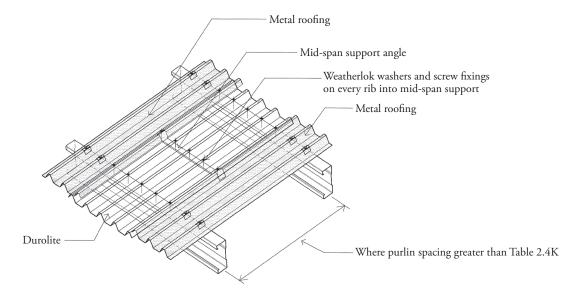


FIG 11 has been deleted

FIG 12 MID-SPAN SUPPORT DETAIL (ALL PROFILES EXCEPT DECKING)



Dimond