

...make it your own!

Rakaia Channel PS1 - Balustrade

PRODUCER STATEMENT-PS1 **DESIGN**





Building Code Clause(s):	B1, F2, F4	Job number: 20073			
ISSUED BY: (Engineering Design Firm)	ExtraMile Consulting Ltd				
TO: (Client)	Storetech Industries Limited				
TO BE SUPPLIED TO: (Building Consent Authority)	Relevant Territorial Authority				
IN RESPECT OF: (Description of building work))	Structural engineering design for proprietary balustrade system ('Rakaia' channel, and Stainless steel handrail.))				
AT: (Address)	Various sites within occupancy and wind limits as stated on drawings				
LEGAL DESCRIPTION	Varies				

We have been engaged by Storetech Industries Limited to provide:

structural engineering design for proprietary balustrade system

in respect of the requirements of the Clause(s) of the Building Code specified above for all of the proposed building work.

The design carried out by ExtraMile Consulting Ltd has been prepared in accordance with:

compliance documents issued by the Ministry of Business, Innovation & Employment (Verification method /acceptable solution): B1/VM1

The proposed building work covered by this producer statement is described in the drawings specified in the attached Schedule, together with the specification, and other documents set out in the attached Schedule.

On behalf of ExtraMile Consulting Ltd, and subject to:

- site verification of the following design assumptions:
 - Occupancy as stated on the drawings
 - Wind zones as stated on the drawings
- all proprietary products meeting their performance specification requirements;

I believe on reasonable grounds that:

- the balustrade, if constructed in accordance with the drawings, specifications, and other documents provided or listed in the attached Schedule, will comply with the relevant provisions of the Building Code specified above; and that
- the persons who have undertaken the design have the necessary competence to do so.

I recommend the Nil level of construction monitoring.

Job Number: 20073

PS1 - DESIGN - SEPTEMBER 2021

Job Address: Various sites within occupancy and wind limits as stated on drawings, and wind limits as stated on drawings Compilation Date and Time: 5 December 2022 at 9:53 AM



I, Pawel Michal Milewski, am:

• CPEng number 1021657

• and hold the following qualifications: MEng(Hons)

ExtraMile Consulting Ltd holds a current policy of Professional Indemnity Insurance no less than \$200,000.

ExtraMile Consulting Ltd is not a member of ACE New Zealand.

SIGNED BY: Pawel Michal Milewski

(Signature): Date: 23.06.2024

ON BEHALF OF: ExtraMile Consulting Ltd

Note: This statement has been prepared solely for Relevant Territorial Building Consent Authority and shall not be relied upon by any other person or entity. Any liability in relation to this statement accrues to ExtraMile Consulting Ltd only. As a condition of reliance on this statement, Relevant Territorial Building Consent Authority accepts that the total maximum amount of liability of any kind arising from this statement and all other statements provided to Relevant Territorial Building Consent Authority in relation to this building work, whether in tort or otherwise, is limited to the sum of \$200,000.

This form is to accompany Form 2 of the Building (Forms) Regulations 2004 for the application of a Building Consent.

SCHEDULE TO PS1

Please include an itemised list of all referenced documents, drawings, or other supporting materials in relation to this producer statement below:

- B2 Letter in Lieu Design
- Engineering Drawing Set: 20073_Rakaia_Channel_Balustrade_R.3_Drgs RB01 to RB02
- F2 Letter of compliance for glass used in the Storetech Balustrade system
- Handrail compliance to comply with F4 and NZS4223:2016

Job Number: 20073

Job Address: Various sites within occupancy and wind limits as stated on drawings, and wind limits as stated on drawings Compilation Date and Time: 5 December 2022 at 9:53 AM

GUIDANCE ON USE OF PRODUCER STATEMENTS

Information on the use of Producer Statements and Construction Monitoring Guidelines can be found on either the <u>ACE New Zealand</u> or <u>Engineering New Zealand</u> websites.

Producer statements were first introduced with the Building Act 1991. The producer statements were developed by a combined task committee consisting of members of the New Zealand Institute of Architects (NZIA), Institution of Professional Engineers New Zealand (now Engineering New Zealand), Association of Consulting and Engineering New Zealand (ACE NZ) in consultation with the Building Officials Institute of New Zealand (BOINZ). The original suite of producer statements has been revised at the date of this form to ensure standard use within the industry.

The producer statement system is intended to provide Building Consent Authorities (BCAs) with part of the reasonable grounds necessary for the issue of a Building Consent or a Code Compliance Certificate, without necessarily having to duplicate review of design or construction monitoring undertaken by others.

PS1 DESIGN: Intended for use by a suitably qualified independent engineering design professional in circumstances where the BCA accepts a producer statement for establishing reasonable grounds to issue a Building Consent;

PS2 DESIGN REVIEW: Intended for use by a suitably qualified independent engineering design review professional where the BCA accepts an independent design professional's review as the basis for establishing reasonable grounds to issue a Building Consent;

PS3 CONSTRUCTION: Forms commonly used as a certificate of completion of building work are Schedule 6 of NZS 3910:2013 or Schedules E1/E2 of NZIA's SCC 20112

PS4 CONSTRUCTION REVIEW: Intended for use by a suitably qualified independent engineering construction monitoring professional who either undertakes or supervises construction monitoring of the building works where the BCA requests a producer statement prior to issuing a Code Compliance Certificate.

This must be accompanied by a statement of completion of building work (Schedule 6).

The following guidelines are provided by ACE New Zealand and Engineering New Zealand to interpret the Producer Statement.

Competence of Engineering Professional

This statement is made by an engineering firm that has undertaken a contract of services for the services named, and is signed by a person authorised by that firm to verify the processes within the firm and competence of its personnel.

The person signing the Producer Statement on behalf of the engineering firm will have a professional qualification and proven current competence through registration on a national competence-based register such as a Chartered Professional Engineer (CPEng). Membership of a professional body, such as Engineering New Zealand provides additional assurance of the designer's standing within the profession. If the engineering firm is a member of ACE New Zealand, this provides additional assurance about the standing of the firm. Persons or firms meeting these criteria satisfy the term "suitably qualified independent engineering professional".

Professional Indemnity Insurance

As part of membership requirements, ACE New Zealand requires all member firms to hold Professional Indemnity Insurance to a minimum level.

The PI Insurance minimum stated on the front of this form reflects standard practice for the relationship between the BCA and the engineering firm.

Professional Services during Construction Phase

There are several levels of service that an engineering firm may provide during the construction phase of a project (CM1-CM5 for engineers3). The BCA is encouraged to require that the service to be provided by the engineering firm is appropriate for the project concerned.

Requirement to provide Producer Statement PS4

BCAs should ensure that the applicant is aware of any requirement for producer statements for the construction phase of building work at the time the building consent is issued. No design professional should be expected to provide a producer statement unless such a requirement forms part of ExtraMile Consulting Ltd's engagement.

Refer Also:

- 1 Conditions of Contract for Building & Civil Engineering Construction NZS 3910: 2013
- 2 NZIA Standard Conditions of Contract SCC 2011
- 3 Guideline on the Briefing & Engagement for Consulting Engineering Services (ACE New Zealand/Engineering New Zealand 2004)
- 4 PN01 Guidelines on Producer Statements

www.acenz.org.nz

www.engineeringnz.org

Job Number: 20073

Par

Job Address: Various sites within occupancy and wind limits as stated on drawings, and wind limits as stated on drawings Compilation Date and Time: 5 December 2022 at 9:53 AM

LETTER IN LIEU - DESIGN

To the Building Official,

Structural engineering design for proprietary balustrade system ('Rakaia' channel) at Various sites within occupancy and wind limits as stated on drawings, and wind limits as stated on drawings

COMPLIANCE WITH BUILDING CODE CLAUSE B2 – DURABILITY

The purpose of this letter is to demonstrate how compliance with Clause B2 (Durability) of the Building Code will be achieved for the above project. We can confirm that for specifically designed structural elements that are included within our design documentation:

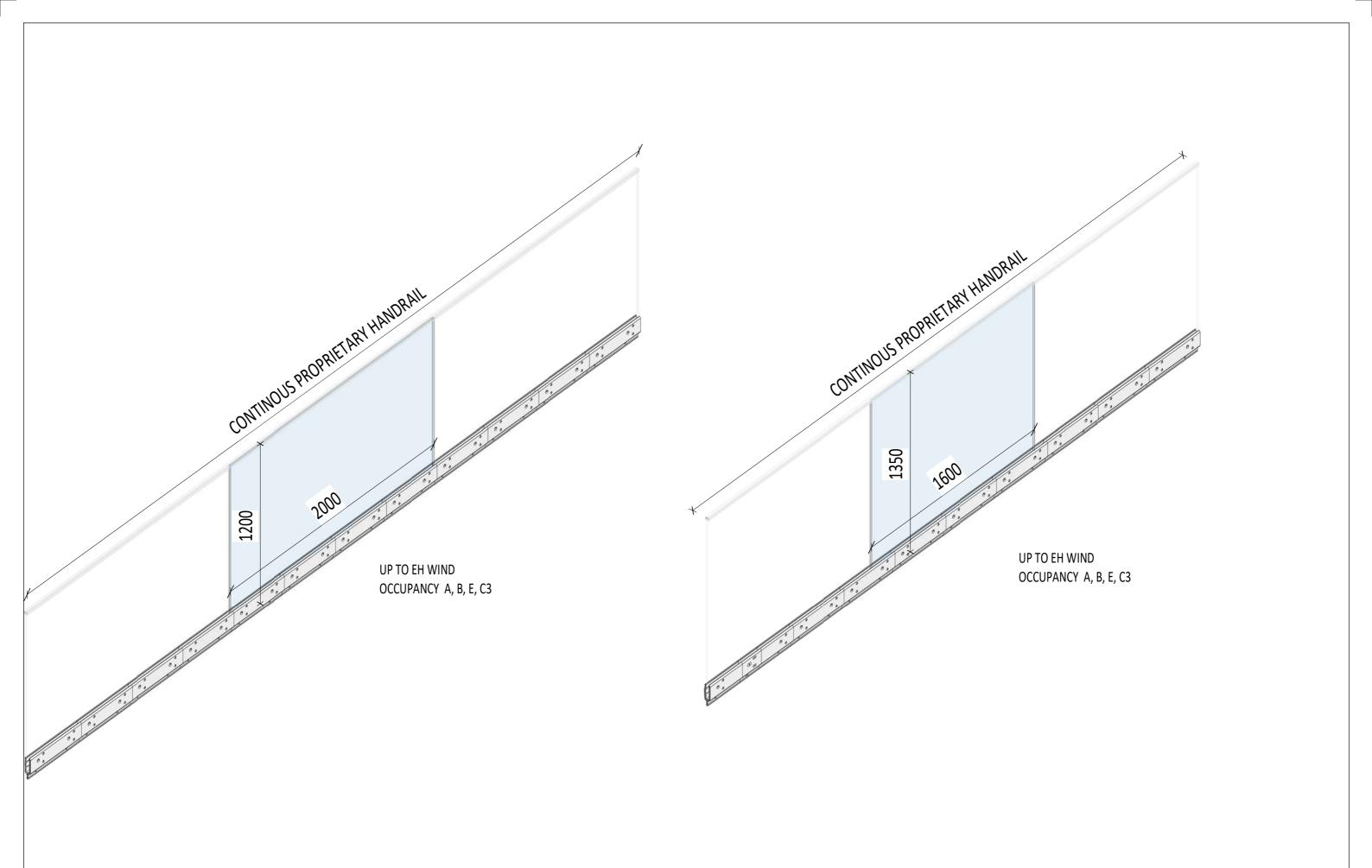
Material	Means of Compliance	Details
Stainless Steel	B2/AS1	brackets and all fixings to be stainless steel

Yours faithfully,

Pawel Michal Milewski

For and on behalf of

ExtraMile Consulting Ltd



=XTRAN consulting		engineers			
7 Market Street	m. 0210398833. m.0211099712				

www.extra-mile.co.nz, info@extra-mile.co.nz

Napier. 4110

Client: STORETECH LIMITED Project: RAKAIA CHANNEL Drawing: PANEL SIZES

REF.	DESCRI	PTION						D	ATE
R.1	MINOR	AMEN	DMENTS					22	0525
R.2	FIXING	ADDED)					22	0919
R.3	ONCRET	ONCRETE FIXING REVISED							1202
scale:	drawn:	AM	checked:	status:	Р	project no: 20073	drg no:	rev:	R.3

MIN. SG8 TIMBER BY DESIGNED BY **OTHERS** TO BE SUFFICIENTLY STRONG AND STIFF TO SUPPORT THE BALUSTRADE

M10 TREADED ROD STAINLESS STEEL (A4) Min 140MM Long 2/NUTS & ROUND WASHERS E/S OF THE CHANNEL AND 2/NUTS+SQ. WASHERS E/S OF TIMBER

8x140 COUNTERSUNK SCREWS BY SPAX (STAINLESS OR DELTA SEAL) LENGTH OF THREAD PENETRATION -INTO TIMBER MIN. 100mm

Storetech Sku for screw is SCETCSK - 8X140 Spax

MIN. 40mm EDGE DISTANCE

SEPARATION BETWEEN BOLT

HEAD AND GLASS TO BE

MAINTAINED.

MIN. SG8 TIMBER BY DESIGNED BY **OTHERS** TO BE SUFFICIENTLY STRONG AND

STIFF TO SUPPORT THE BALUSTRADE

M10 X 140 LAG SCREW HEX DRIVE STAINLESS

8x140 COUNTERSUNK SCREWS BY SPAX (STAINLESS OR DELTA SEAL) LENGTH OF THREAD PENETRATION -INTO TIMBER MIN. 100mm

Storetech Sku for screw is SCETCSK - 8X140 Spax

MIN. 40mm EDGE DISTANCE

SEPARATION BETWEEN BOLT HEAD AND GLASS TO BE MAINTAINED.

OPTION 1

STEEL (A4) 2/NUTS & ROUND WASHERS E/S OF THE

CHANNEL LENGTH OF THREAD PENETRATION

INTO TIMBER MIN. 85mm

Storetech Sku for screw is SCETHR10- 10X140 Spax

OPTION 2

Storetech Sku for screw is SCETHR10 - 10X140 Spax

CONNECTION TO TIMBER

MECHANICAL ANCHORS:

HUS-CR 8 x 75 STAINLESS STEEL (A4) BY HILTI MIN. 80mm EMBEDMENT OR TOGE TSM CSK 8 x 65 A4 STAINLESS STEEL BY ICCONS, MIN.65mm INTO CONCRETE OR

4/W-BS-SK/S 8 x 80 STAINLESS STEEL (A4) BY WURTH, MIN.60mm INTO CONCRETE

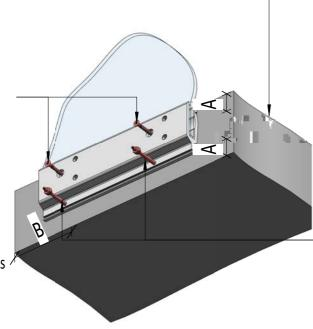
Storetech Sku - SCECCSA M8x80 Stainless countersunk concrete anchor.

A - EDGE DISTANCE MIN. 50mm

B - CORNER DIST. MIN. 100mm

SEPARATION BETWEEN BOLT HEAD AND GLASS TO BE MAINTAINED.

Napier. 4110



CONNECTION TO CONCRETE

www.extra-mile.co.nz, info@extra-mile.co.nz

MIN. 25MPA CONCRETE MIN. 190mm THK. -DESIGNED BY OTHERS TO HAVE SUFFICIENT STRENGTH AND RIGIDITY TO SUPPORT THE BALUSTRADE

CHEMICAL ANCHORS:

HIT-HY 200-R V3 INJECTION MORTAR + HAS-U M10 x 95 TREADED ROD STAINLESS STEEL(A4) BY HILTI MIN. 60mm EMBEDMENT OR

-B+BTec BIS-HY GEN2 INJECTION MORTAR + M10 THREADED RODS 316/A4-70 STAINLESS STEEL BY ICCONS.

MIN.60mm INTO CONCRETE THREADED ROD TO BE MIN 110MM LONG.

Storetech Sku for screw is SCECHEM - Chemset Threaded rod SCETHR10

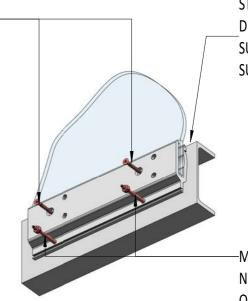
A - EDGE DISTANCE MIN. 50mm

B - CORNER DIST. MIN. 100mm

M10 CSK STAINLESS STEEL SOCKET SCREWS

MIN. EDGE DISTANCE 15mm

SEPARATION BETWEEN BOLT HEAD AND GLASS TO BE MAINTAINED.



STRUCTURAL STEELWORK **DESIGNED BY OTHERS TO HAVE** SUFFICIENT STRENGTH AND RIGIDITY TO SUPPORT THE BALUSTRADE

-M10 STAINLESS STEEL (A4) BOLTS, NUT E/S OF THE CHANNEL AND E/S OF SUPPORTING STEEL

CONNECTION TO STRUCTURAL STEEL

IMPORTANT INSTALLATION INSTRUCTIONS:

ALL PROPRIETARY PRODUCTS INCLUDING ANCHORS MUST BE INSTALLED IN STRICT ORDER WITH MANUFACTURER PROCEDURES.



Client: STORETECH LIMITED Project: **RAKAIA CHANNEL** Drawing: **BALUSTRADE CONNECTION DETAILS**

REF.	DESCRIPTION					DATE			
R.1	MINOR AMEN	MINOR AMENDMENTS						220525	
R.2	FIXING ADDED						220919		
R.3	ONCRETE FIXING REVISED					22	1202		
scale: @A3	drawn:	checked:	status:	Р	project no: 20073	drg no: RB02	rev:	R.3	





...make it your own!

SAFETY GLASS CERTIFICATION **F2: COMPLIANCE**

STATEMENT OF COMPLIANCE

To satisfy the New Zealand Building Code Acceptable Solution F2/AS1, glass likely to come into contact with people must comply with NZS 4223: Part 3:2016 Code of practice for glazing in buildings - Human impact safety requirements.

NZS 4223: Part 3:2016 requires Grade A safety glass to be used in shower doors, shower screens and bath enclosures and Glass Pool Fencing.

BelAire Designer Fencing confirms glass used in our Glass Pool Fencing and Balustrade has been produced to one or more of the following standards as outlined in NZS:4223:2016: Page Vi

AS/NZS 2208:1996 Grade A

NZS 8500:2006

BS 6206 Grade A

ANSI Z97.1

Peter Carney GENERAL MANAGER

M: 0800 235 2473 I sales@belairefencing.co.nz



2 Waitane Place | Onekawa, Napier | New Zealand 3116

Tel: +64 6 8785 752 | Mob: +64 21 220 1403 | Fax: +64 6 8785 758

Signed: Peter Carney



BelAire Designer Fencing To the attention of Peter Carney Storetech Industries Napier

16129 / Structural Assessment of 25x21 "Nanorail" Handrail for Glass Balustrades

To Whom It May Concern,

This is to certify that Storetech Industried Limited (t/a Bel Aire Designer Fencing) engaged ExtraMile Consulting Structural Engineers to assess structural capacity of the "Nanorail" 25x21mm handrail (see appendix B) in the context of the New Zealand building Code.

The assessment was carried out in accordance with New Zealand and Australian Standards (NZS 4223.3:2016, all cited in Compliance Documents B1/VM1 and AS1).

The assessment was carried out by a Chartered Professional Engineer qualified and experienced in design of this type of sections.

It was established that the handrail meets the requirements of part B1/AS1and B2 of the New Zealand Building Code for building occupancy types A, B and E (as defined in table 3.3 of AS/NZS1170.1:2002).

The handrail as shown below has been allowed for and included in this Ps1 Ref page 2.

Pawel Milewski

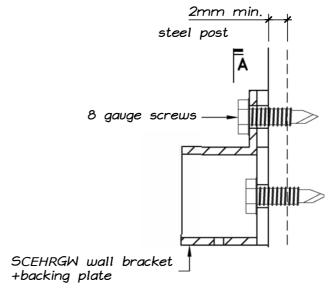
MEng(Hons) CPEng MIPENZ IntPE

For and on Behalf of ExtraMile Consulting Limited



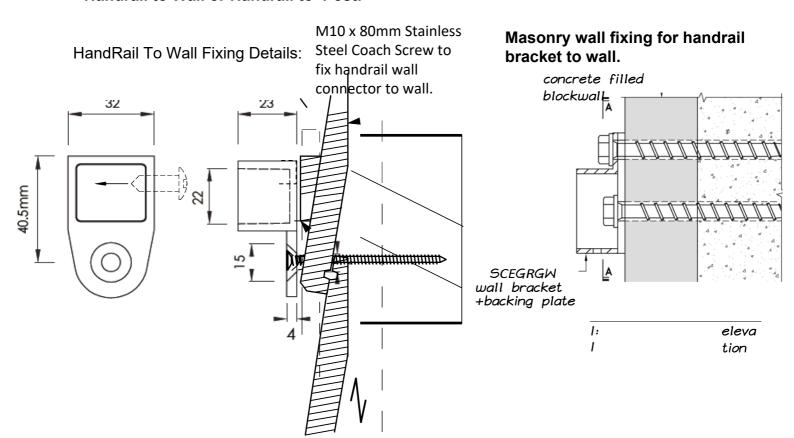
Appendix B: HANDRAIL JOINS All joins can be fixed using a stainless Steel 4.8mm x mm Countersunk Rivet. Grip Range (1/16') Units.





STEEL POST FIXING | I:| elevation

Handrail to Wall or Handrail to Post:



If Wall is a flat surface then mount with the above fixing directly onto the wall.

Please Note: Where this is an exterior house wall please use a good quality silicone applied to the hole prior to screwing.

HANDRAIL – 5800mm x 25mm x 21mm

316 Stainless Steel

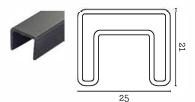


COMPLIANT WITH NZS4223:2016

Order Code: SCEHR5.8 (polish finish)

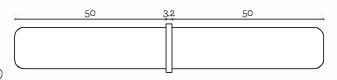
SPECIFICATION

- Slimline stylish profile caps over 12mm thick glass
- 1.2mm wall thickness
- 14 x14mm glazing pocket: silicone onto glass or use in conjunction with glazing rubber
- To be compliant with NZS4223:2016
 - pproved Balistrade Handrail



180° CONNECTOR – 25mm x 21mm 316 Stainless Steel





SPECIFICATION

- In-line rail joiner
- Easy to use tap-in fitting: allows for increased speed of assembly
- Stainless Steel 316; High Polish finish
- Friction fitting or epoxy can be used

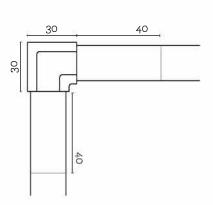
90° CONNECTOR – 25mm x 21mm 316 Stainless Steel



Code: SCEHR90 (polish finish)

SPECIFICATION

- 90 degree corner joiner; easy to use tap-in fitting
- Stainless Steel 316; High Polish finish
- Epoxy glue, weld or drill/tap tube for joining strength





SWIVEL HORIZONTAL CONNECTOR

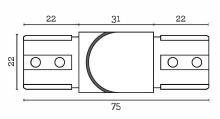
316 Stainless Steel



Order Code: SCEHRH

SPECIFICATION

- Variable angle horizontal joiner
- From straight rail, achieve up to 45 degrees left or right angle joining
- Epoxy glue, weld or dril/top tube for joining strength



SWIVEL VERTICAL CONNECTOR

316 Stainless Steel

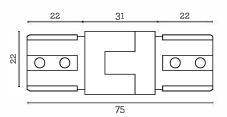




Order Code: SCEHRV

SPECIFICATION

- Variable angle vertical joiner
- From straight rail, achieve up to 45 degrees upwards & downwards
- Ideal for staircase installation



END CAP – 25mm x 21mm

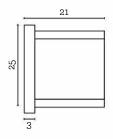
316 Stainless Steel



Order Code: SCEHREC

SPECIFICATION

- End cap; easy to use tap-in fitting
- Stainless Steel 316; high polish finish
- Epoxy glue, weld or drill/tap tube for joining strength



WALL PLATE – 25mm x 21mm

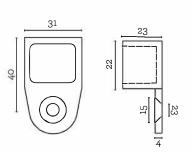
316 Stainless Steel



Order Code: SECHRWC

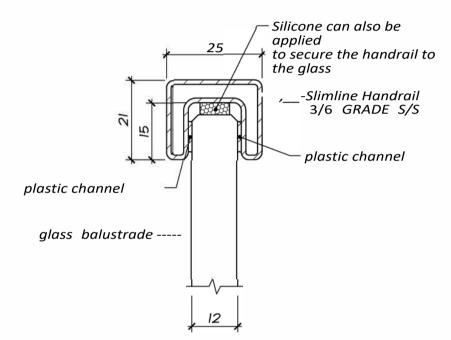
SPECIFICATION

- Bracket can be affixed to wall/post
- 25 x 21mm tube fits into opening (female fit)
- Stainless Steel 316; high polish finish
- Epoxy glue, weld or drill/tap tube for joining strength





INTERLINKING HANDRAIL SYSTEM INTERLINKING HANDRAIL



Channel or Silicone seal

NOTES:

- ·interlinking handrail details are only to be used on cantilevered glass balustrades
- \cdot 'span' refers to the width of glass barrier panels. Span =glass panel width + gap between panels
- ·'3 span continuous' refers to a configuration where the interlinking handrail segment has at least 3 glass barrier panels in a straight line
- ·'I span simple support' refers to a configuration where the interlinking handrail segment has I or 2 glass barrier panels in a straight line 525-
- . all screws are to be stainless steel and have a minimum ultimate shear strength of 3.5KN per screw
- interlinking handrails are applicable for occupancy loading type A -domestic and residential and type C3 areas without obstacles for moving people as per NZSI 170.I only

