

CENTRAL HEATING

Thermodynamic Solar Solution for central heating



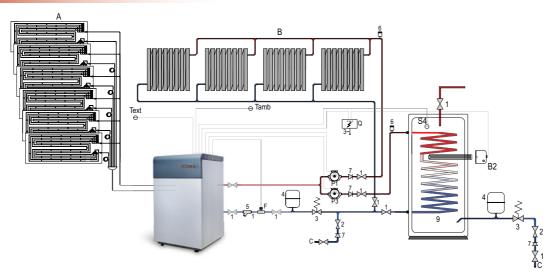
CENTRAL HEATING





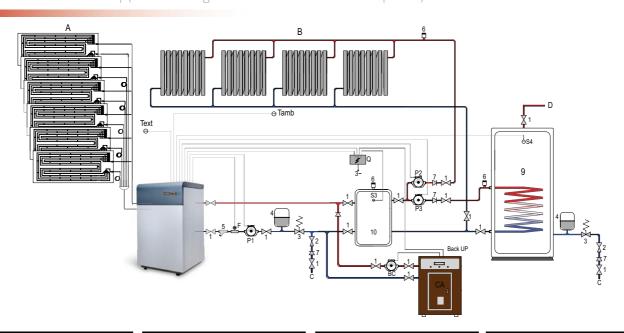
Central heating

Combined Solution (Central heating + Domestic Hot Water)



Central heating

Combined Solution with Backup (Central Heating + Domestic Hot Water with a backup boiler)



1 Shut-off Valve	7 Check Valve (non-return)	D Hot Water Outlet	S4 Temperature Sensor S4
2 Pressure Reducer	9 Thermal Storage	F Flow Switch	Tamb Environment Thermostat
3 Security Valve	10 Buffer Tank	P1 Circulating Pump 1	Text Outside Thermostat
4 Expansion Valve	A Thermodynamic Solar Panels	P2 Circulating Pump 2	BC Boiler Circulator Pump
5 Filter	B Environment Heating	P3 Circulating Pump 3	B2 Resistance Kit (Support)
6 Drain Valve	C Cold Water Inlet	S3 Temperature Sensor S3	Q Control Box

Choose your model

SOLAR BLOCK, BB, PLUS, BBB, A









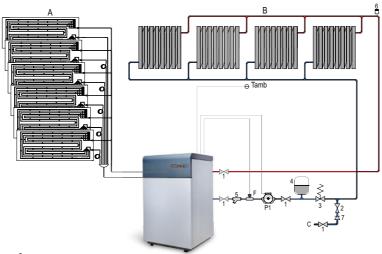






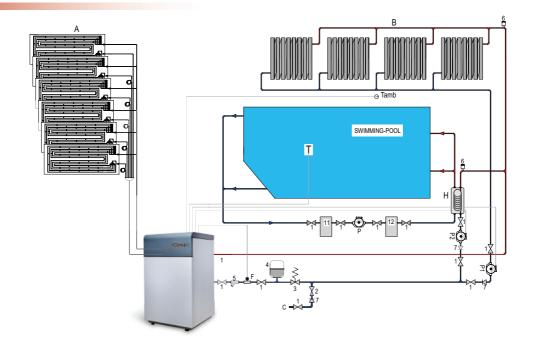
Central heating

Standard Installation



Central heating + Swimming-pool

Combined Installation



1 Shut-off Valve	6 Drain Valve	B Environment Heating	Tamb Environment Thermostat
2 Pressure Reducer	7 Check Valve (non-return)	C Cold Water Inlet	T Thermostat
3 Security Valve	11 Pre-filter	F Flow Switch	G Swimming-pool
4 Expansion Valve	12 Filter	P1 Circulating Pump 1	H Water/Water Titanium Heat Exchanger
5 Filter	A Thermodynamic Solar Panels	P2 Circulating Pump 2	

Model

Environment Heating Solar Block

- Number of Solar Panels 6, 12, 16, 28, or 40
- **3** Combined Solution

Central Heating or Central Heating + Domestic Hot Water (Plus)

- *4 DHW Cylinder capacity of the Combined Solution
 - Capacities available are 200, 300 or 500 litres
- **5** Single-Phase **T**Three-Phase
- **Only for the Combined Solution if applicable



COMFORT, CONVENIENCE WITH MAXIMUM ECONOMY





















- SUPER EFFICIENT ENVIRONMENT HEATING AT LOW TEMPERATURE
- NON-EXISTENT PROGRAMMED MAINTENANCE
- POSSIBILITY OF JOINING ALL HOUSE HEATING EQUIPMENT INTO JUST ONE SOLUTION
- POSSIBILITY OF ALTERNATING BETWEEN ENVIRONMENT HEATING IN THE COLDER SEASONS AND SWIMMING-POOL HEATING IN THE WARMER SEASONS
- ABSOLUTE GUARANTEE OF PRODUCTION OF HOT WATER FOR HEATING AT 55°C DURING THE WINTER
- HIGHLY EFFICIENT SCROLL COMPRESSOR
- HIGH QUALITY STAINLESS STEEL PLATES EXCHANGER
- FREE OF DEFROST CYCLES
- SMALL DIMENSION INDOOR UNIT
- CENTRAL HEATING WITHOUT CHIMNEYS AND BURNT GASES, TOTALLY ENVIRONMENTALLY **FRIENDLY**
- WORKS WITH UNDERFLOOR HEATING, RADIATORS, CONVECTORS OR FAN COILS
- ELECTRONIC EXPANSION VALVE

















Stainless Steel Plates Exchanger

Technical drawing of Solar Block on page 54

Specifications

Model		Solar Block 6	Solar Block 12	Solar Block 16	Solar Block 28	Solar Block 40
Solar Panels	Nr.	6	12	16	28	40
Maximum Thermal Power.	W	7500	16580	24210	38220	54600
Power Consumption Min.	W	1230	2010	3210	5650	8450
Water Flow	m³/h	0,7	1,0	1,5	3,0	5,0
Pressure Drop	kPa	3,0	9	7	11	36
Electrical Supply		1~/ 230	V / 50 Hz ou 3~/ 400	V / 50 Hz	3~/40	0V/50 Hz
Protection (M/T)*	А	16/6	25/10	2x16/16	20	25
Hydraulic Connections	Pol.	1	1	1	1	1
Block Gross Weight	kg	48	96	128	210	320

^{*}Magnetothermic Protection Switch (S, for the Single-Phase version and T for the Three-Phase version) to be fitted by the installer.

Model	Panels	Area to be heated*	Cylinder	Electrical Supply
Solar Block 6	6	90 m²	-	230V ou 400V
Solar Block 12	12	150 m²	-	230V ou 400V
Solar Block 16	16	220 m²	-	230V ou 400V
Solar Block 28	28	300 m²	-	400V
Solar Block 40	40	450 m²	-	400V
Solar Block 6 Plus	б	90 m²	200	230V ou 400V
Solar Block 12 Plus	12	150 m²	300	230V ou 400V
Solar Block 16 Plus	16	220 m²	300	230V ou 400V
Solar Block 28 Plus	28	300 m²	500	400V
Solar Block 40 Plus	40	450 m²	500	400V
·		·		

^{*}Does not relieve the sizing of the solar system according to the building, installation and geographic location.

