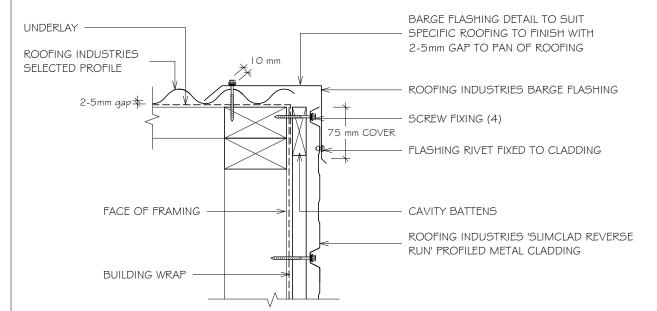
## RESIDENTIAL SLIMCLAD REVERSE RUN WALL CLADDING BARGE DETAIL FOR HORIZONTAL CLADDING (KICK OUT)

Detail Number: RI-RSCW021A

Date drawn: 25/11/2021

Scale: 1:5@ A4

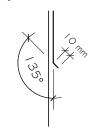


SLIMCLAD REVERSE RUN IS OUTSIDE THE SCOPE OF E2/AS I BUT MAYBE APPLICABLE FOR NON RESIDENTIAL BUILDINGS OR AS AN ALTERNATIVE SOLUTION

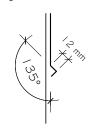
## DETAIL ANNOTATION:

- I. SITUATION I, 2 \$ 3 AS PER E2/AS I TABLE 7
- EXCLUDING DRIP EDGE.
- 3. CAVITY BATTENS CONTAINING CORROSIVE
  MATERIAL MUST BE SEPARATED FROM METAL
  CLADDING BY DPC, BUILDING WRAP, PVC OR
  PAINTING
- 4. FASTENERS TO BE COMPATIBLE WITH MATERIAL BEING FIXED AND THE SUITABLE GRADE FOR THE ENVIRONMENT IN WHICH LOCATED
- 5. ALTERNATIVELY REFER TO E2/AS1 FOR FLASHING COVER GUIDANCE

KICK-OUT at bottom edge of vertical flashing



BIRDS BEAK OPTION at bottom edge of vertical flashing



Copyright detail © 2021



## NOTES:

- These details are to be read with Roofing Industries profile technical summary regarding wind loads and fixings.
- These details are generally in compliance E2/AS I and/or the NZ Metal Roof \$ Wall Cladding Code of Practice and in some cases specific details by 'Roofing Industries'.
- The building designer is ultimately responsible to ensure that details used meet the requirements of the NZ Building Code for the specific project.
- Details of the supporting structure including cavity battens are indicative only and are the responsibility of the building designer. For steel framed buildings thermal break cavity battens may be required.
- Roof/Wall underlay selection are the responsibility of the designer. Underlay to be installed in accordance with underlay manufacturer's recommendations and requirements.
- These details are for Roofing Industries profile/s as nominated and may not be applicable to other profiles.
- This drawing is the copyright of 'Roofing Industries' and can only be copied or reproduced with their permission.
- Further information can be obtained from the NZ Metal Roof \$ Wall Cladding Code of Practice: www.metalroofing.org.nz or E2/AS I.
- Details are for steel based materials, other substrates may require some changes.
- All dimensions are nominal.