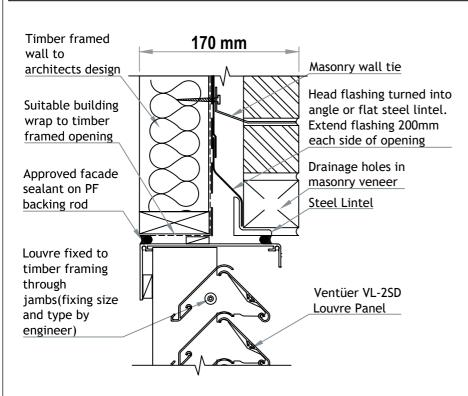
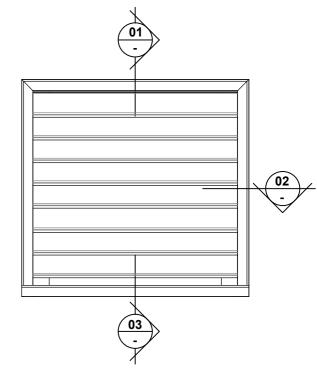
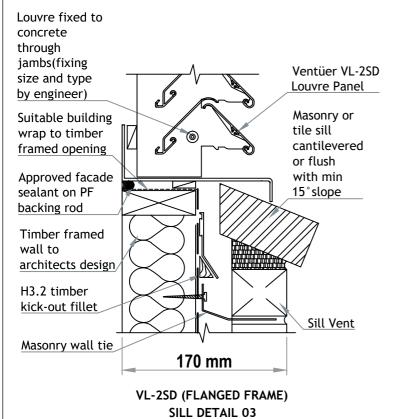
VENTÜER TECHNICAL DATA SHEET





VL-2SD (FLANGED FRAME) HEAD DETAIL 01 SCALE 1 : 4 VL-2SD LOUVRE (FLANGED FRAME)



SCALE 1:4

Line of head and 170 mm sill flashing extended 200mm Masonry veneer each side of opening Line of masonry wall tie Wall underlay Suitable building wrap to timber Jamb flashing framed opening Approved facade sealant on PF backing rod Ventüer VL-2SD Louvre Panel Louvre fixed to timber framing through jambs(fixing size and type by engineer)

> VL-2SD (FLANGED FRAME) JAMB DETAIL 02 SCALE 1 : 4

VENTILATION LOUVRE

VL-2SD

FIXING TO BRICK



Scale: 1:4

Date: 29/03/2019

VL-2SD

SD Ver.1