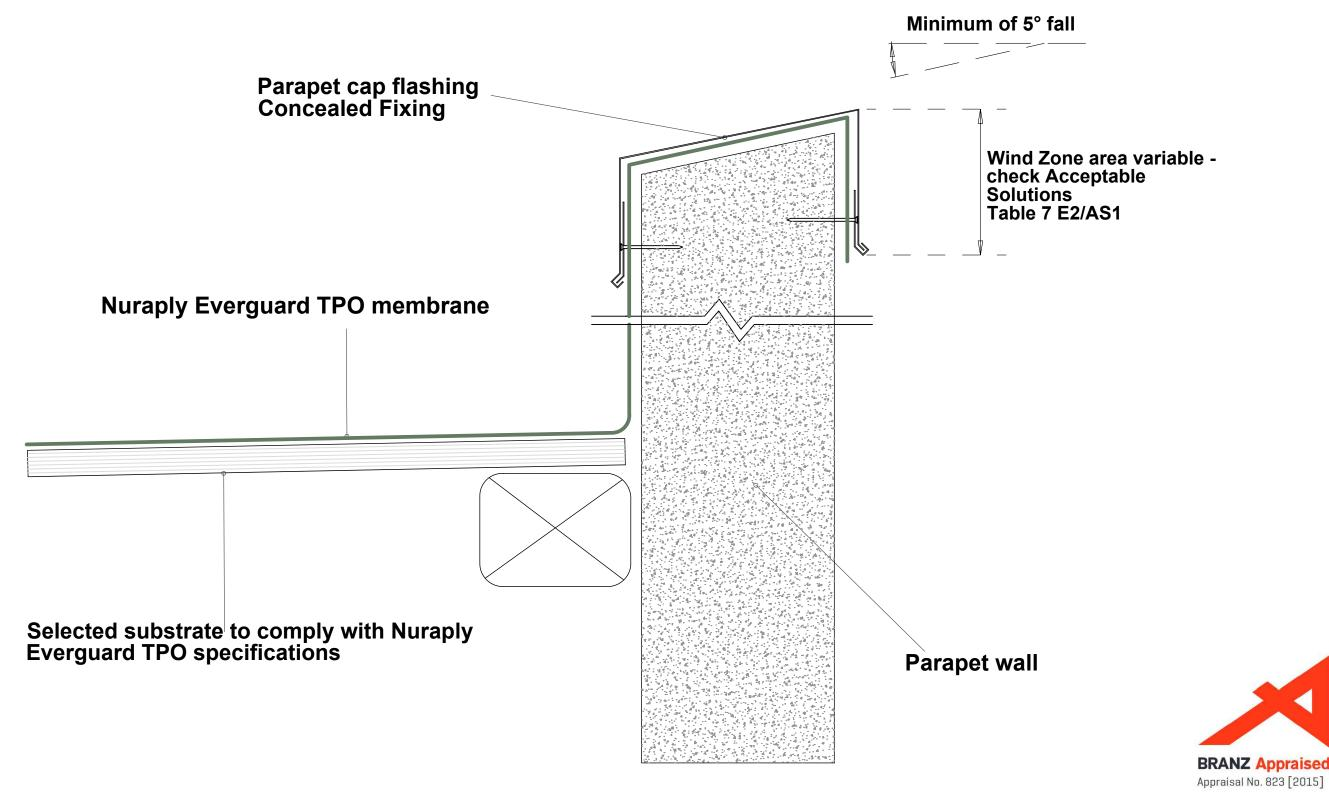
TPO to be laid with adhesive to substrate and parapet prior to installation of parapet cap.







All Nuralite products/systems to be installed by an authorized Nuralite applicator and in accordance with Nuralite published instruction. Product data sheets should be consulted at all times. This drawing is a guide and is not for construction. This detail drawing is to be used only as part of the Nuralite specification package. All drawings are subject to copyright. Unauthorized use is prohibited. © Nuralite Waterproofing Ltd

0800 - NURALITE (687254) www.nuralite.co.nz

PRODUCT/SYSTEM:

NURAPLY EVERGUARD TPO

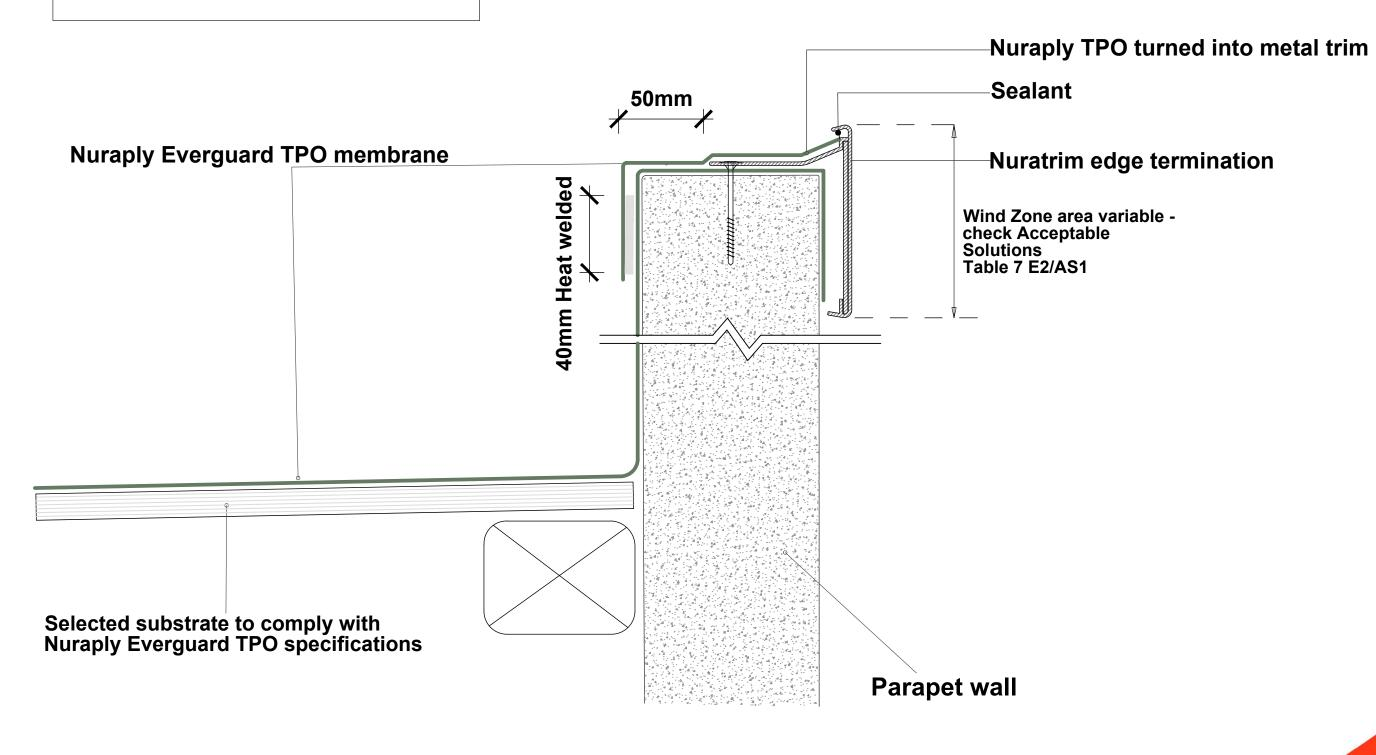
DETAIL:

PARAPET FLASHING DETAIL

SCALE: NTS DATE: JULY 2017 PREVIOUS DWG no:

REVISION: -

TPO to be laid with adhesive to substrate and parapet.







All Nuralite products/systems to be installed by an authorized Nuralite applicator and in accordance with Nuralite published instruction. Product data sheets should be consulted at all times. This drawing is a guide and is not for construction. This detail drawing is to be used only as part of the Nuralite specification package. All drawings are subject to copyright. Unauthorized use is prohibited. © Nuralite Waterproofing Ltd

0800 - NURALITE (687254) www.nuralite.co.nz

PRODUCT/SYSTEM:

NURAPLY EVERGUARD TPO

DETAIL:

PARAPET FLASHING ALTERNATIVE DETAIL

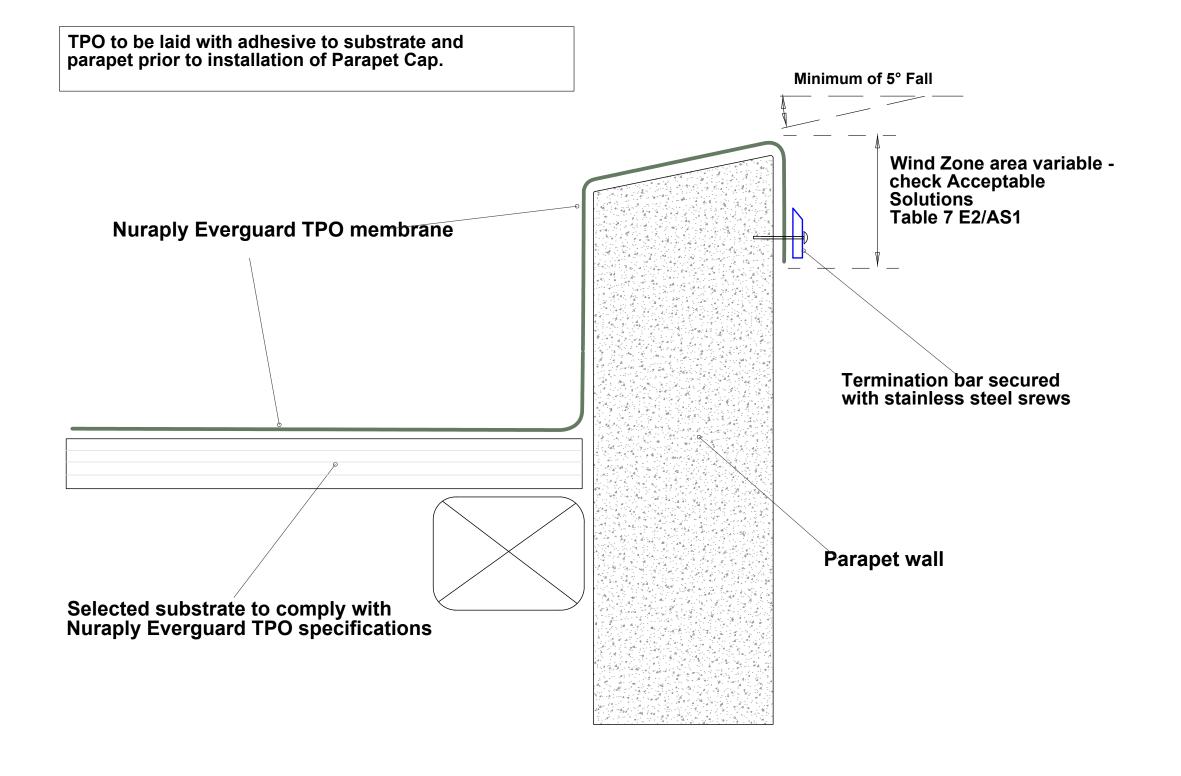
REVISION: -

SCALE: NTS DATE: JULY 2017

PREVIOUS DWG no:

DWG no: ETPO.A2

BRANZ Appraised
Appraisal No. 823 [2015]









All Nuralite products/systems to be installed by an authorized Nuralite applicator and in accordance with Nuralite published instruction. Product data sheets should be consulted at all times. This drawing is a guide and is not for construction. This detail drawing is to be used only as part of the Nuralite specification package. All drawings are subject to copyright. Unauthorized use is prohibited. © Nuralite Waterproofing Ltd

0800 - NURALITE (687254) www.nuralite.co.nz

PRODUCT/SYSTEM:

NURAPLY EVERGUARD TPO

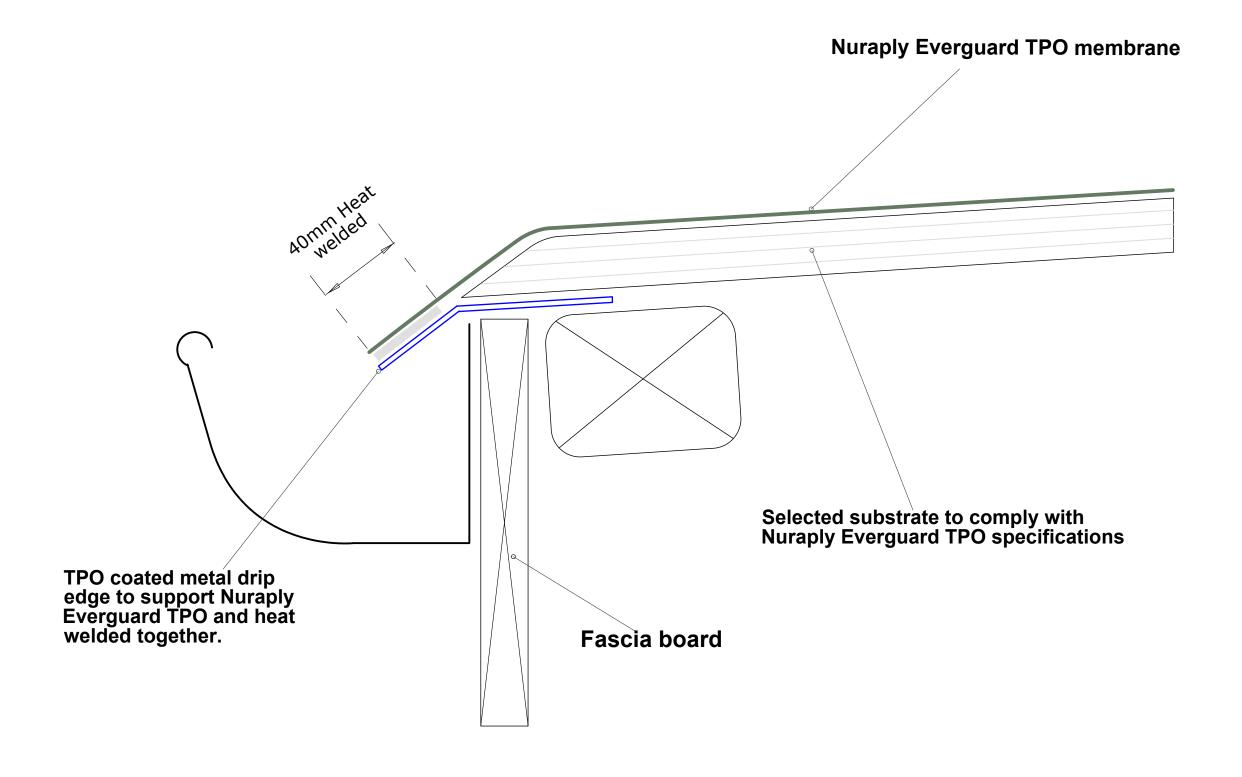
DETAIL:

PARAPET TERMINATION BAR

SCALE: NTS **DATE: JULY 2017**

PREVIOUS DWG no:

DWG no: **ETPO.A3** REVISION: -









All Nuralite products/systems to be installed by an authorized Nuralite applicator and in accordance with Nuralite published instruction. Product data sheets should be consulted at all times. This drawing is a guide and is not for construction. This detail drawing is to be used only as part of the Nuralite specification package. All drawings are subject to copyright. Unauthorized use is prohibited. © Nuralite Waterproofing Ltd

0800 - NURALITE (687254) www.nuralite.co.nz

PRODUCT/SYSTEM:

NURAPLY EVERGUARD TPO

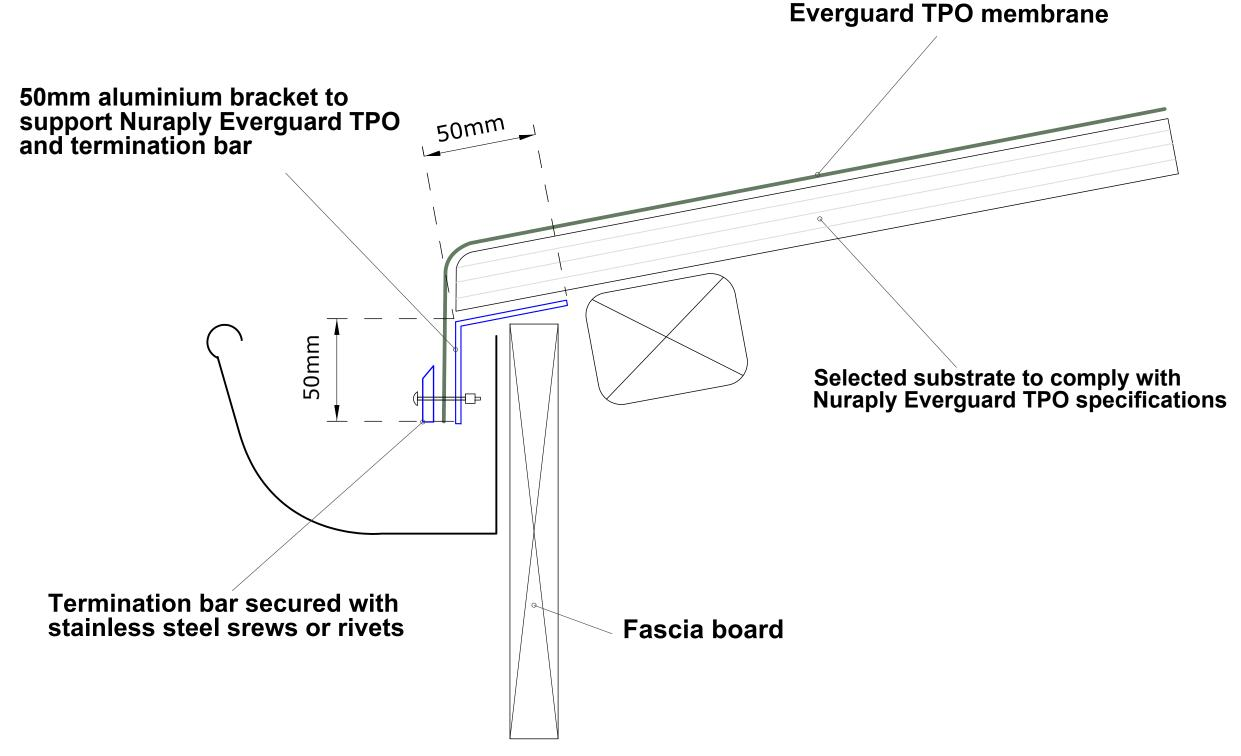
DETAIL:

DRIP EDGE SYSTEM

SCALE: NTS DATE: JULY 2017

PREVIOUS DWG no:

REVISION: - DWG no









All Nuralite products/systems to be installed by an authorized Nuralite applicator and in accordance with Nuralite published instruction. Product data sheets should be consulted at all times. This drawing is a guide and is not for construction. This detail drawing is to be used only as part of the Nuralite specification package. All drawings are subject to copyright. Unauthorized use is prohibited. © Nuralite Waterproofing Ltd

0800 - NURALITE (687254) www.nuralite.co.nz

PRODUCT/SYSTEM:

NURAPLY EVERGUARD TPO

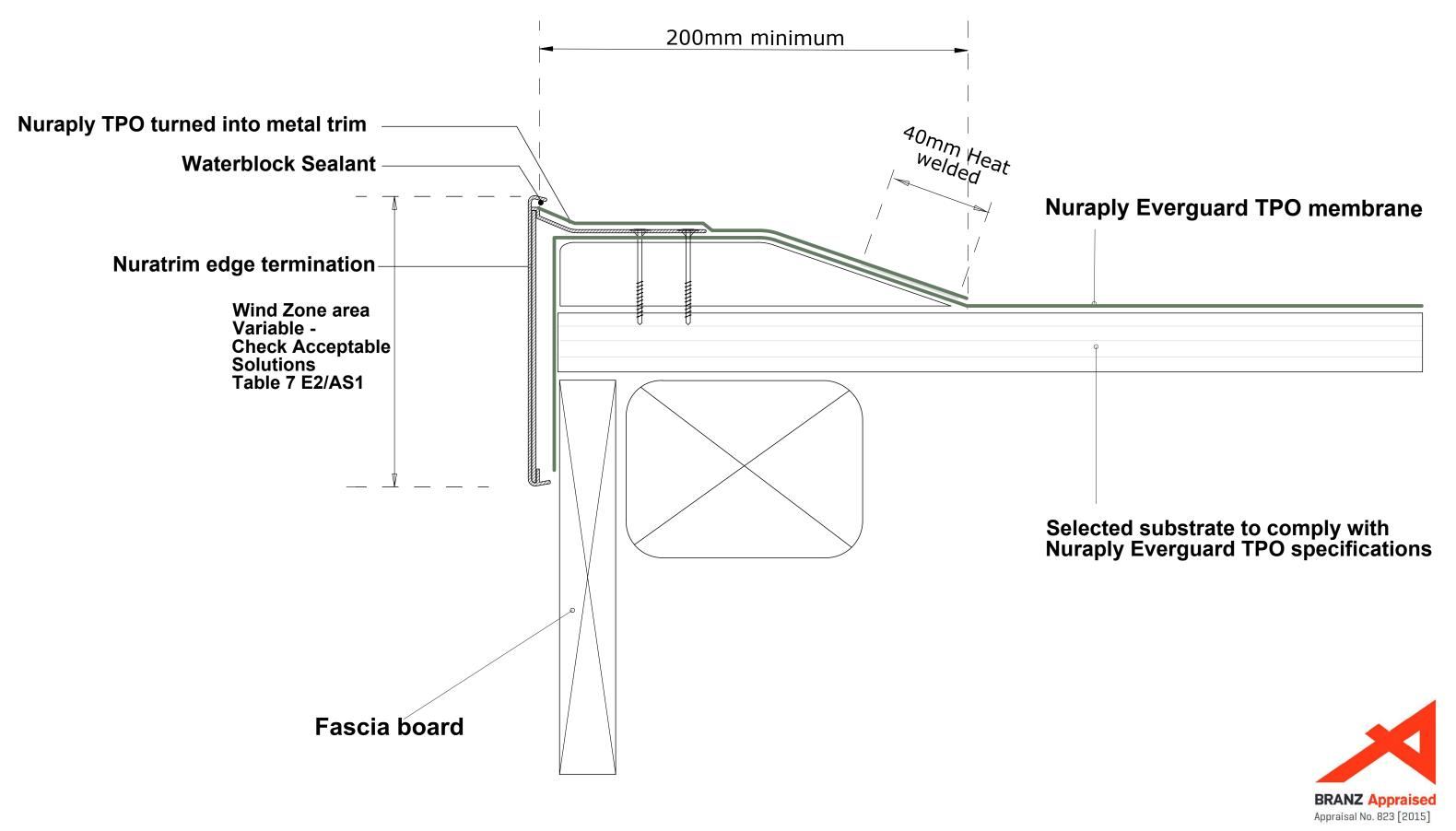
DETAIL:

DRIP EDGE

REVISION: -

SCALE: NTS DATE: JULY 2017

PREVIOUS DWG no:







All Nuralite products/systems to be installed by an authorized Nuralite applicator and in accordance with Nuralite published instruction. Product data sheets should be consulted at all times. This drawing is a guide and is not for construction. This detail drawing is to be used only as part of the Nuralite specification package. All drawings are subject to copyright. Unauthorized use is prohibited. © Nuralite Waterproofing Ltd

0800 - NURALITE (687254) www.nuralite.co.nz

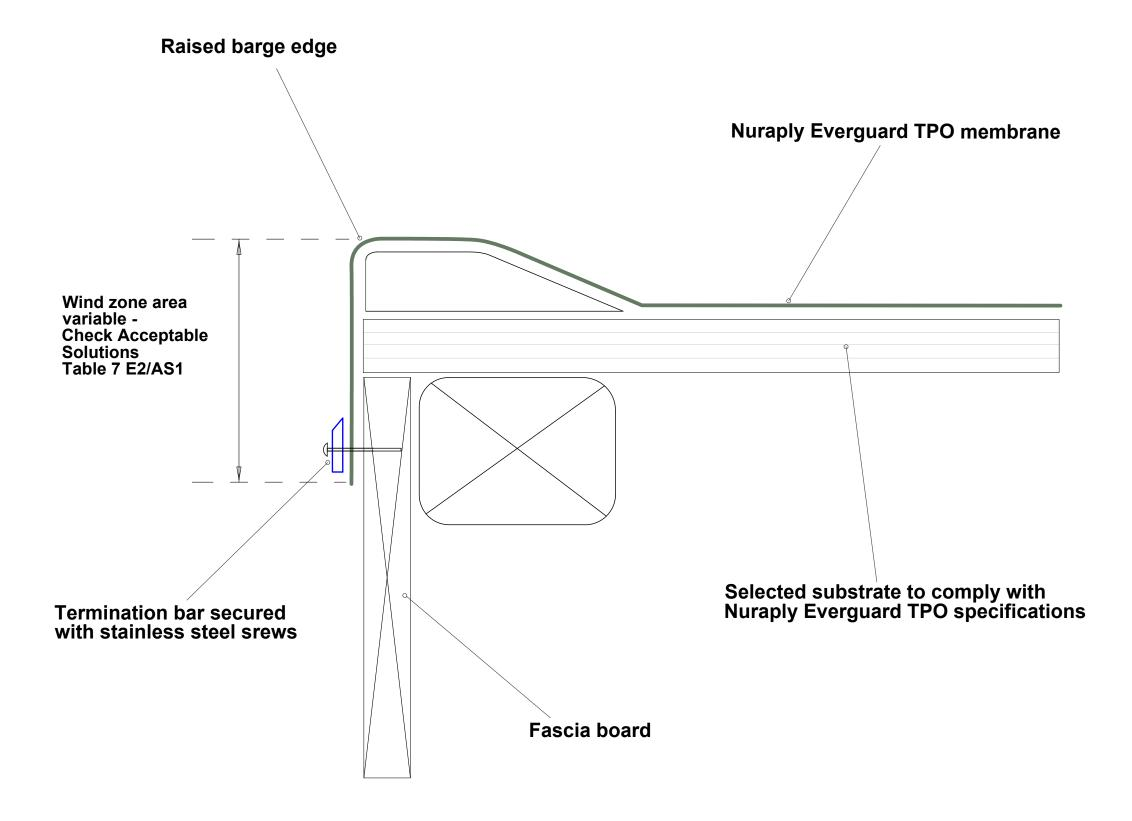
PRODUCT/SYSTEM:

NURAPLY EVERGUARD TPO

DETAIL: NURATRIM BARGE FLASHING

SCALE: NTS DATE: JULY 2017 PREVIOUS DWG no:

REVISION: -









All Nuralite products/systems to be installed by an authorized Nuralite applicator and in accordance with Nuralite published instruction. Product data sheets should be consulted at all times. This drawing is a guide and is not for construction. This detail drawing is to be used only as part of the Nuralite specification package. All drawings are subject to copyright. Unauthorized use is prohibited. © Nuralite Waterproofing Ltd

0800 - NURALITE (687254) www.nuralite.co.nz

PRODUCT/SYSTEM:

NURAPLY EVERGUARD TPO

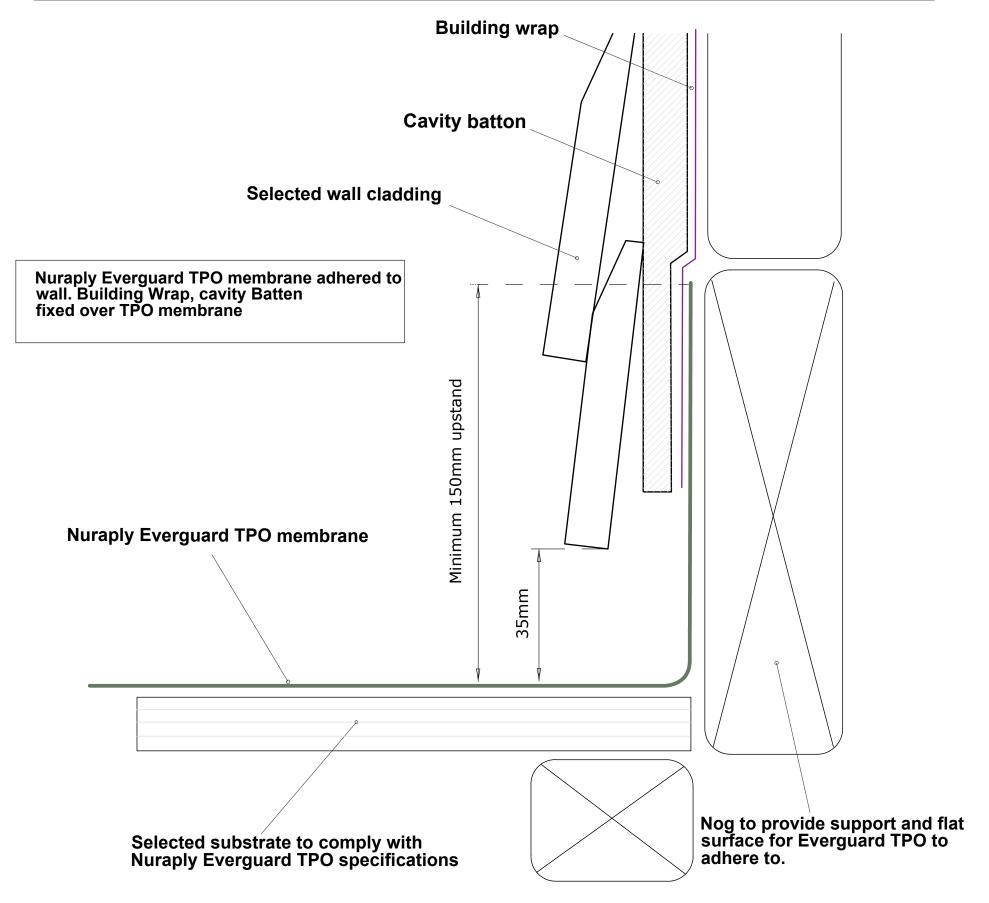
DETAIL:

BARGE TERMINATION BAR

SCALE: NTS DATE: JULY 2017

PREVIOUS DWG no:

REVISION: - DWG no: **ETPO.A7**









All Nuralite products/systems to be installed by an authorized Nuralite applicator and in accordance with Nuralite published instruction. Product data sheets should be consulted at all times. This drawing is a guide and is not for construction. This detail drawing is to be used only as part of the Nuralite specification package. All drawings are subject to copyright. Unauthorized use is prohibited. © Nuralite Waterproofing Ltd

0800 - NURALITE (687254) www.nuralite.co.nz

PRODUCT/SYSTEM:

NURAPLY EVERGUARD TPO

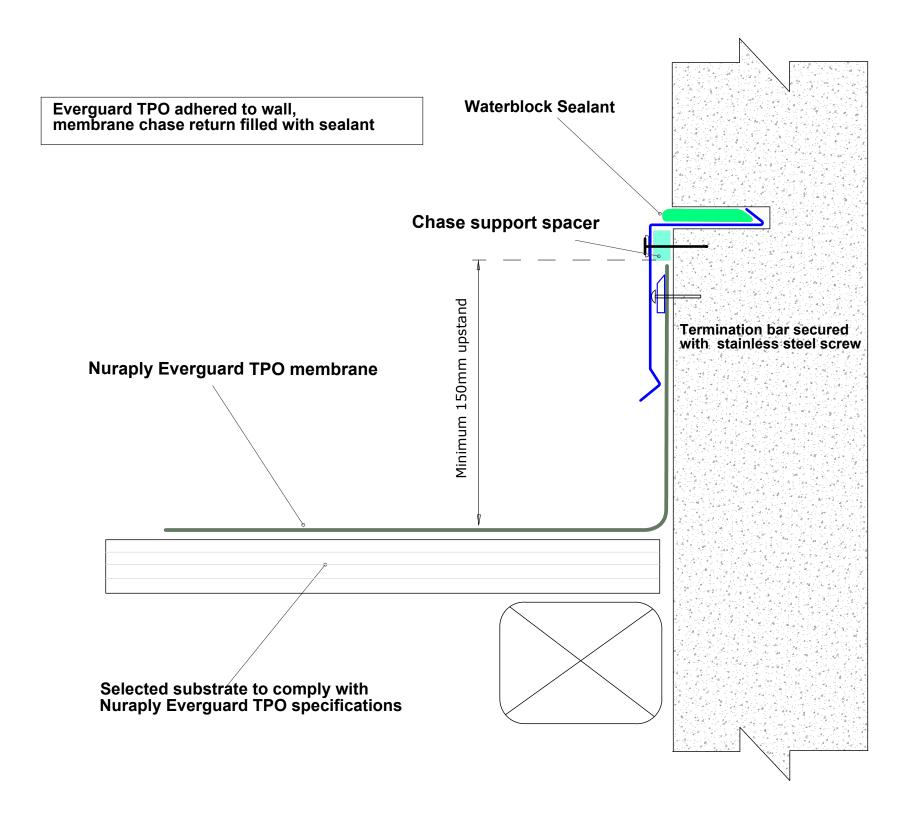
DETAIL:

TRANSITION WALL

SCALE: NTS DATE: JULY 2017

PREVIOUS DWG no:

REVISION: -









All Nuralite products/systems to be installed by an authorized Nuralite applicator and in accordance with Nuralite published instruction. Product data sheets should be consulted at all times. This drawing is a guide and is not for construction. This detail drawing is to be used only as part of the Nuralite specification package. All drawings are subject to copyright. Unauthorized use is prohibited. © Nuralite Waterproofing Ltd

0800 - NURALITE (687254) www.nuralite.co.nz

PRODUCT/SYSTEM:

NURAPLY EVERGUARD TPO

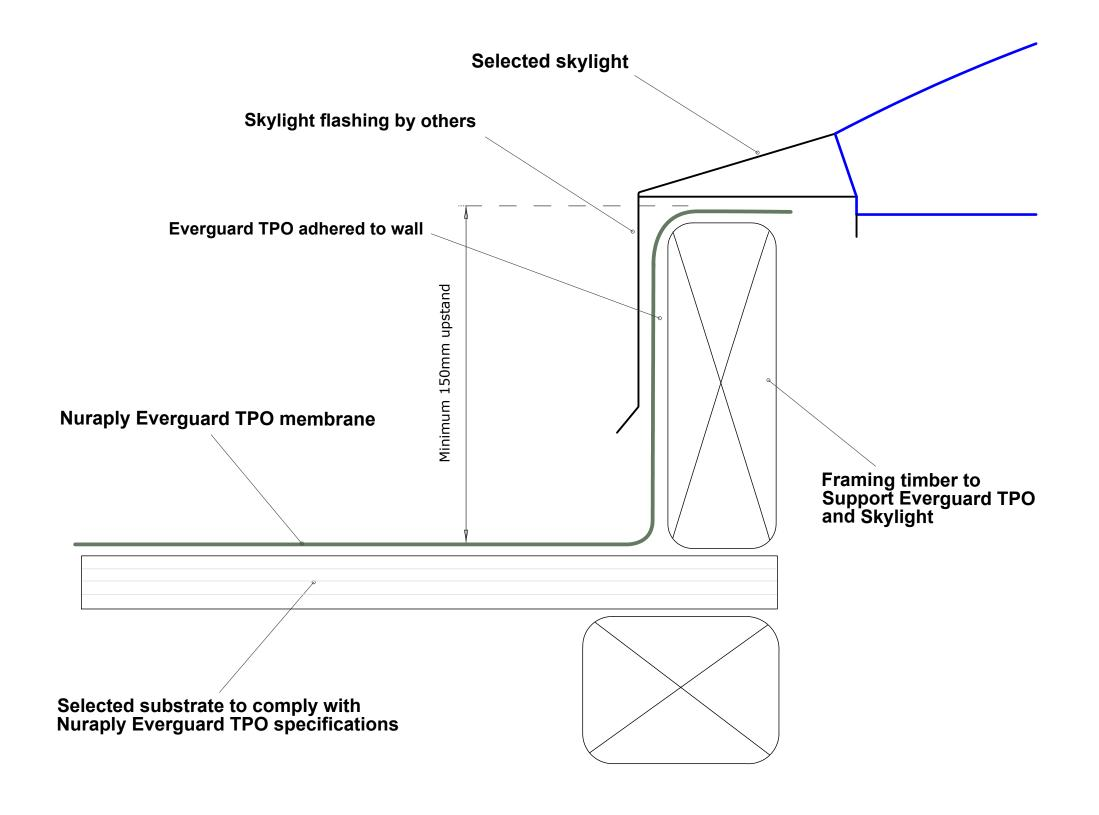
DETAIL:

WALL CHASE FLASHING

SCALE: NTS DATE: JULY 2017

PREVIOUS DWG no:

REVISION: - DWG no









All Nuralite products/systems to be installed by an authorized Nuralite applicator and in accordance with Nuralite published instruction. Product data sheets should be consulted at all times. This drawing is a guide and is not for construction. This detail drawing is to be used only as part of the Nuralite specification package. All drawings are subject to copyright. Unauthorized use is prohibited. © Nuralite Waterproofing Ltd

0800 - NURALITE (687254) www.nuralite.co.nz

PRODUCT/SYSTEM:

NURAPLY EVERGUARD TPO

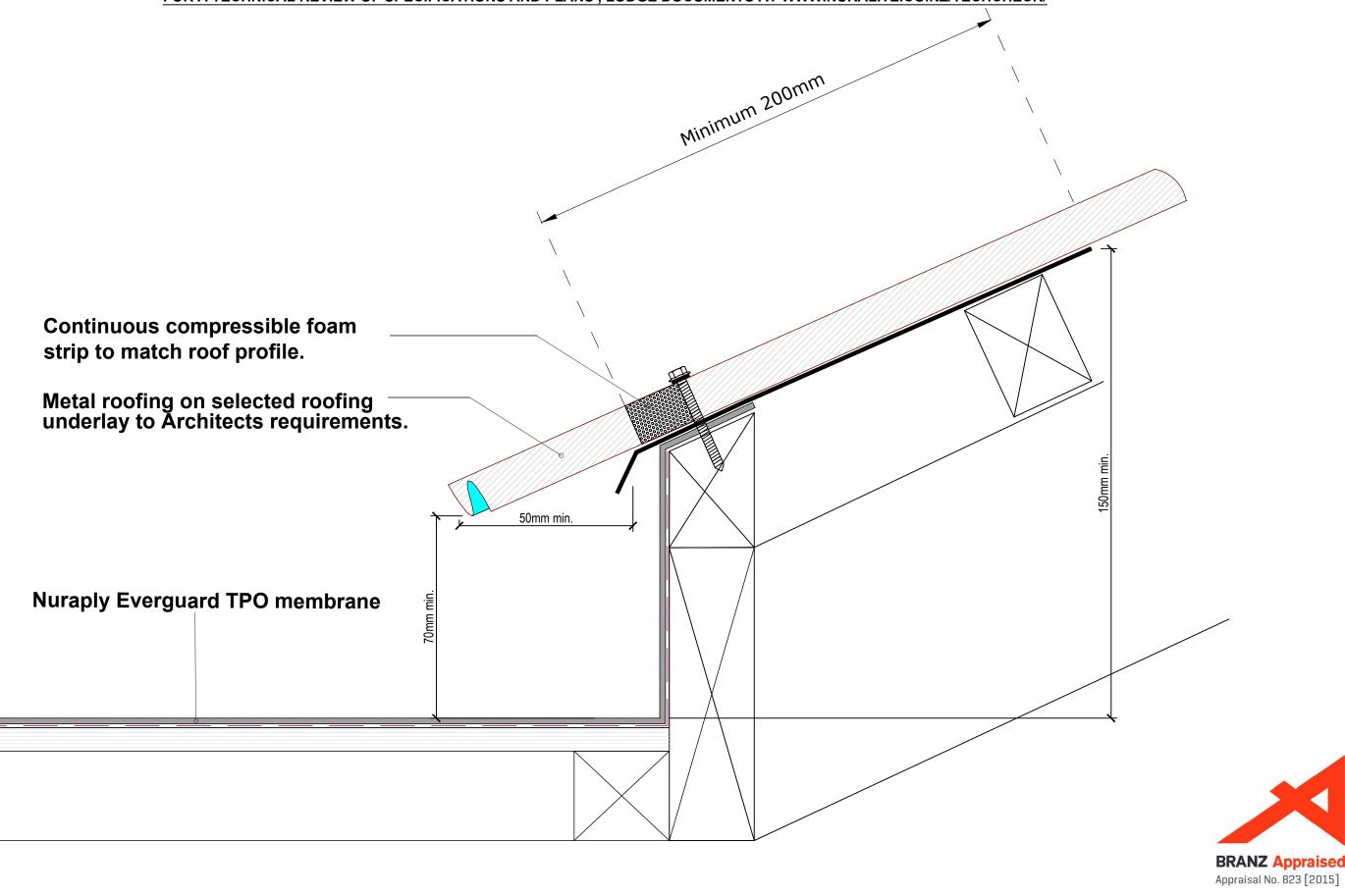
DETAIL:

SKYLIGHT FLASHING

SCALE: NTS DATE: JULY 2017

PREVIOUS DWG no:

REVISION: -







All Nuralite products/systems to be installed by an authorized Nuralite applicator and in accordance with Nuralite published instruction. Product data sheets should be consulted at all times. This drawing is a guide and is not for construction. This detail drawing is to be used only as part of the Nuralite specification package. All drawings are subject to copyright. Unauthorized use is prohibited. © Nuralite Waterproofing Ltd

0800 - NURALITE (687254) www.nuralite.co.nz

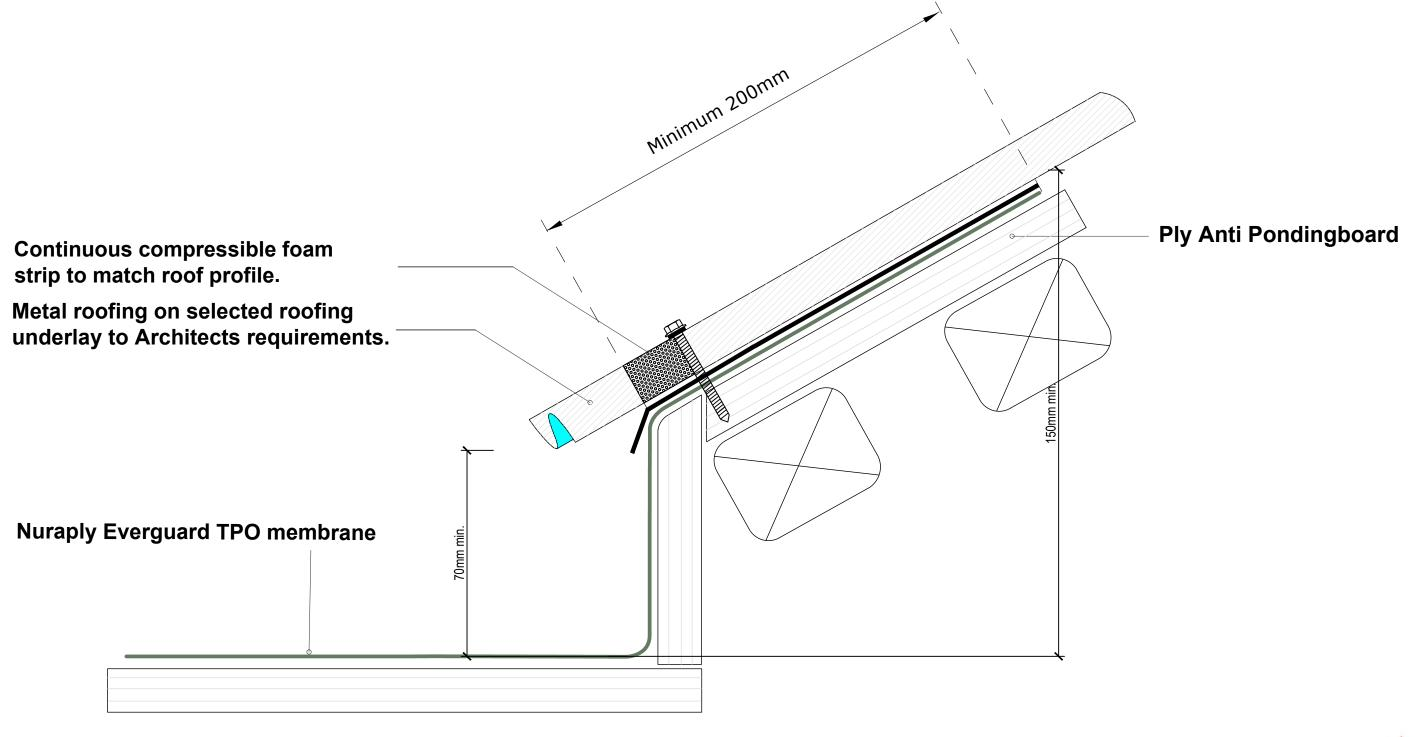
PRODUCT/SYSTEM:

NURAPLY EVERGUARD TPO

DETAIL: METAL ROOF TO TPO TRANSITION

SCALE: NTS DATE: JULY 2017 PREVIOUS DWG

PREVIOUS DWG no: REVISION: =









All Nuralite products/systems to be installed by an authorized Nuralite applicator and in accordance with Nuralite published instruction. Product data sheets should be consulted at all times. This drawing is a guide and is not for construction. This detail drawing is to be used only as part of the Nuralite specification package. All drawings are subject to copyright. Unauthorized use is prohibited. © Nuralite Waterproofing Ltd

0800 - NURALITE (687254) www.nuralite.co.nz

PRODUCT/SYSTEM:

NURAPLY EVERGUARD TPO

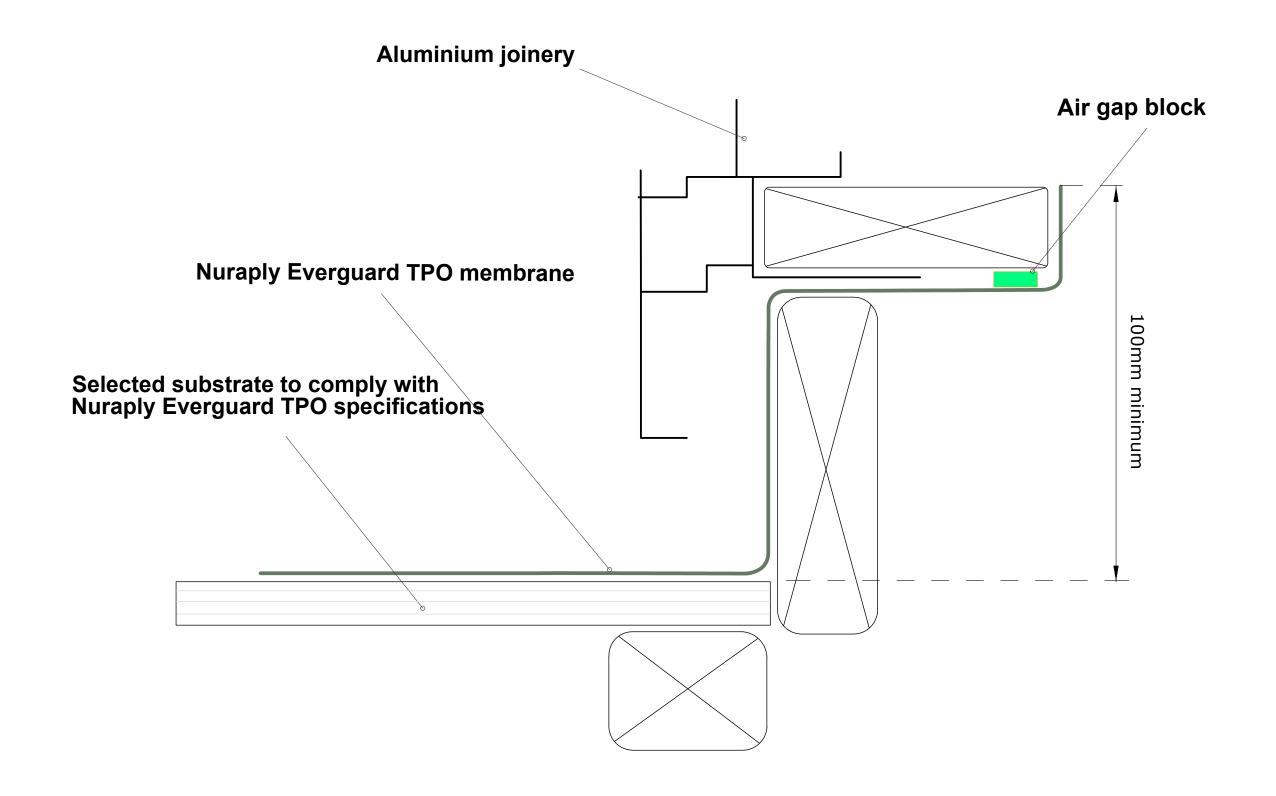
DETAIL:

METAL ROOF TO TPO TRANSITION

SCALE: NTS DAT

DATE: **JULY 2017** PREVIOUS DWG no:

REVISION: -









All Nuralite products/systems to be installed by an authorized Nuralite applicator and in accordance with Nuralite published instruction. Product data sheets should be consulted at all times. This drawing is a guide and is not for construction. This detail drawing is to be used only as part of the Nuralite specification package. All drawings are subject to copyright. Unauthorized use is prohibited. © Nuralite Waterproofing Ltd

0800 - NURALITE (687254) www.nuralite.co.nz

PRODUCT/SYSTEM:

NURAPLY EVERGUARD TPO

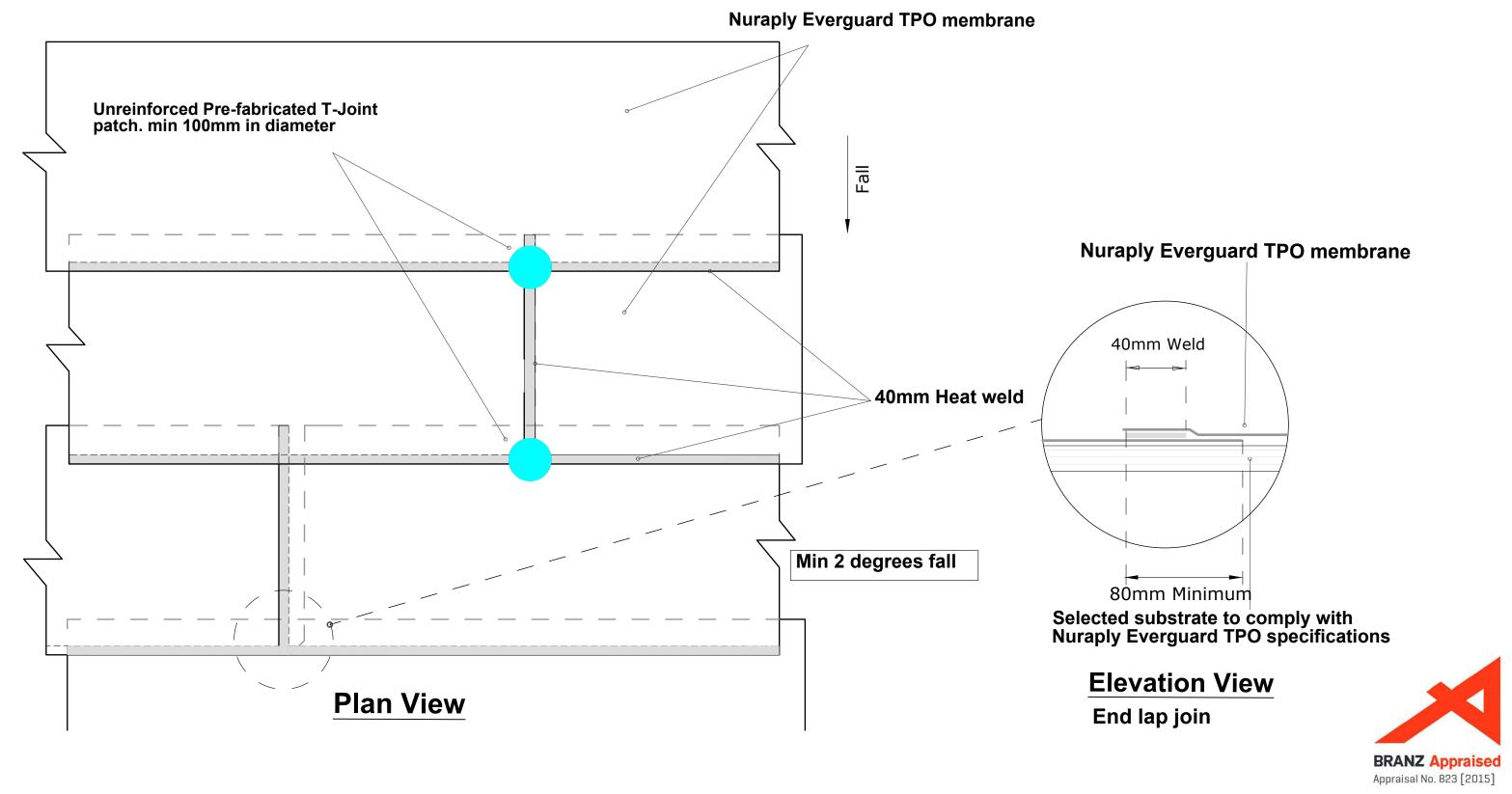
DETAIL:

EVERGUARD TPO TO ALUMINIUM JOINERY

SCALE: NTS DATE: JULY 2017

PREVIOUS DWG no:

REVISION: -







All Nuralite products/systems to be installed by an authorized Nuralite applicator and in accordance with Nuralite published instruction. Product data sheets should be consulted at all times. This drawing is a guide and is not for construction. This detail drawing is to be used only as part of the Nuralite specification package. All drawings are subject to copyright. Unauthorized use is prohibited. © Nuralite Waterproofing Ltd

0800 - NURALITE (687254) www.nuralite.co.nz

PRODUCT/SYSTEM:

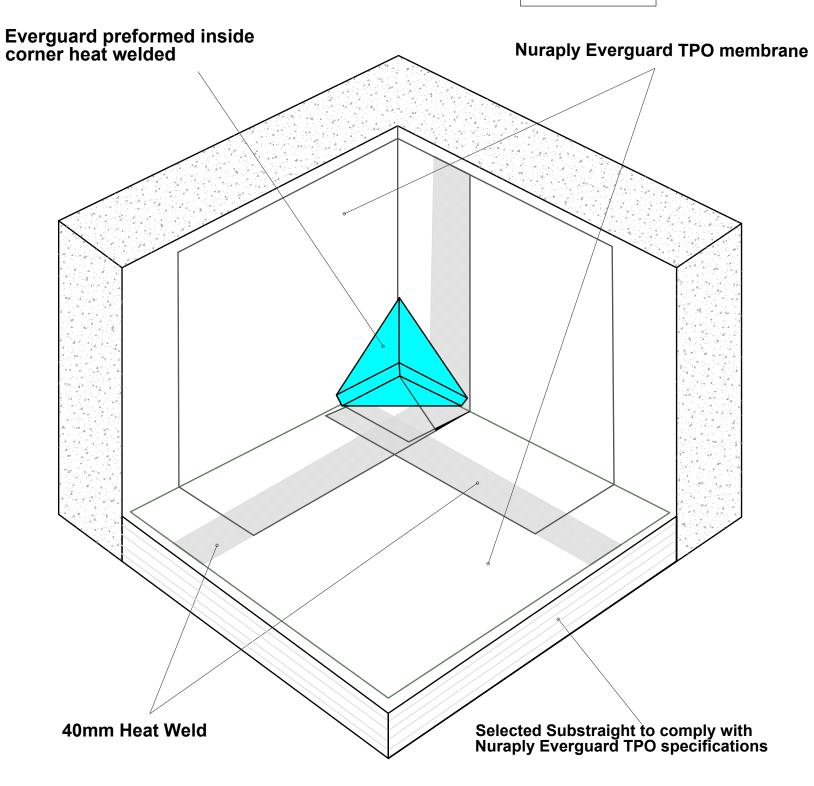
NURAPLY EVERGUARD TPO

DETAIL: TJOINT AND JOIN DETAIL

SCALE: NTS DATE: JULY 2017 PREVIOUS DWG no:

REVISION: - DWG no: **ETPO.D1**

Isometric View









All Nuralite products/systems to be installed by an authorized Nuralite applicator and in accordance with Nuralite published instruction. Product data sheets should be consulted at all times. This drawing is a guide and is not for construction. This detail drawing is to be used only as part of the Nuralite specification package. All drawings are subject to copyright. Unauthorized use is prohibited. © Nuralite Waterproofing Ltd

0800 - NURALITE (687254) www.nuralite.co.nz

PRODUCT/SYSTEM:

SCALE:NTS

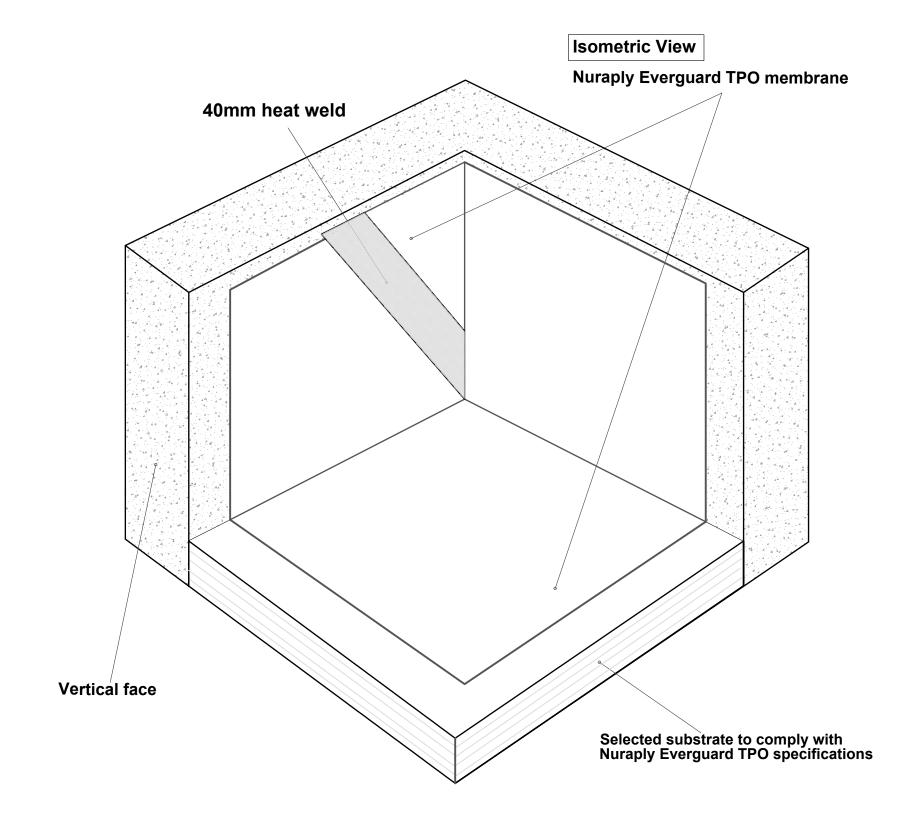
NURAPLY EVERGUARD TPO

DETAIL: PERFO

DATE: JULY 2017

PERFORMED INSIDE CORNER

PREVIOUS DWG no: REVISION: -









All Nuralite products/systems to be installed by an authorized Nuralite applicator and in accordance with Nuralite published instruction. Product data sheets should be consulted at all times. This drawing is a guide and is not for construction. This detail drawing is to be used only as part of the Nuralite specification package. All drawings are subject to copyright. Unauthorized use is prohibited. © Nuralite Waterproofing Ltd

0800 - NURALITE (687254) www.nuralite.co.nz

PRODUCT/SYSTEM:

NURAPLY EVERGUARD TPO

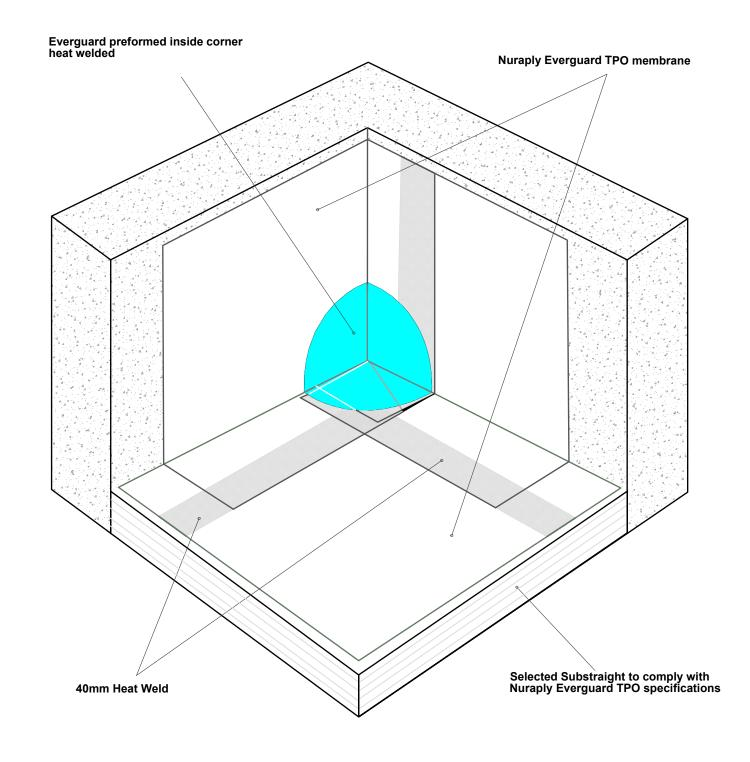
DETAIL:

FOLDED INSIDE CORNER

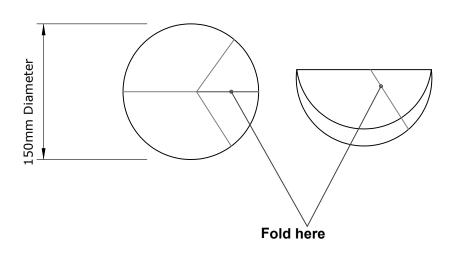
SCALE: NTS DATE: JULY 2017

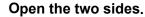
PREVIOUS DWG no:

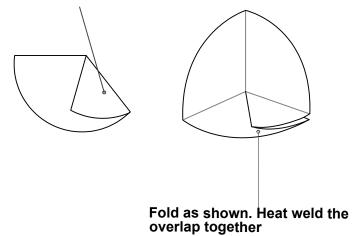
REVISION: - DWG



Everguard TPO field fabricated cut from non-reinforced membrane













All Nuralite products/systems to be installed by an authorized Nuralite applicator and in accordance with Nuralite published instruction. Product data sheets should be consulted at all times. This drawing is a guide and is not for construction. This detail drawing is to be used only as part of the Nuralite specification package. All drawings are subject to copyright. Unauthorized use is prohibited. © Nuralite Waterproofing Ltd

0800 - NURALITE (687254) www.nuralite.co.nz

PRODUCT/SYSTEM:

NURAPLY EVERGUARD TPO

DETAIL:

FABRICATED INSIDE CORNER

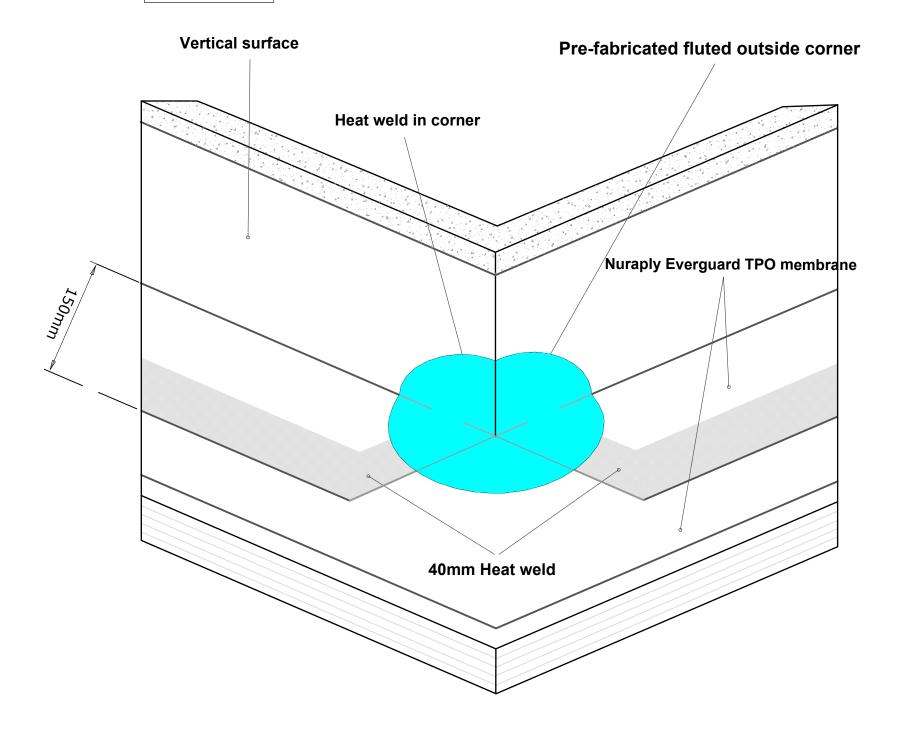
, SCALE:NTS

DATE: JULY 2017

PREVIOUS DWG no:

REVISION: -

Isometric View









All Nuralite products/systems to be installed by an authorized Nuralite applicator and in accordance with Nuralite published instruction. Product data sheets should be consulted at all times. This drawing is a guide and is not for construction. This detail drawing is to be used only as part of the Nuralite specification package. All drawings are subject to copyright. Unauthorized use is prohibited. © Nuralite Waterproofing Ltd

0800 - NURALITE (687254) www.nuralite.co.nz

PRODUCT/SYSTEM:

NURAPLY EVERGUARD TPO

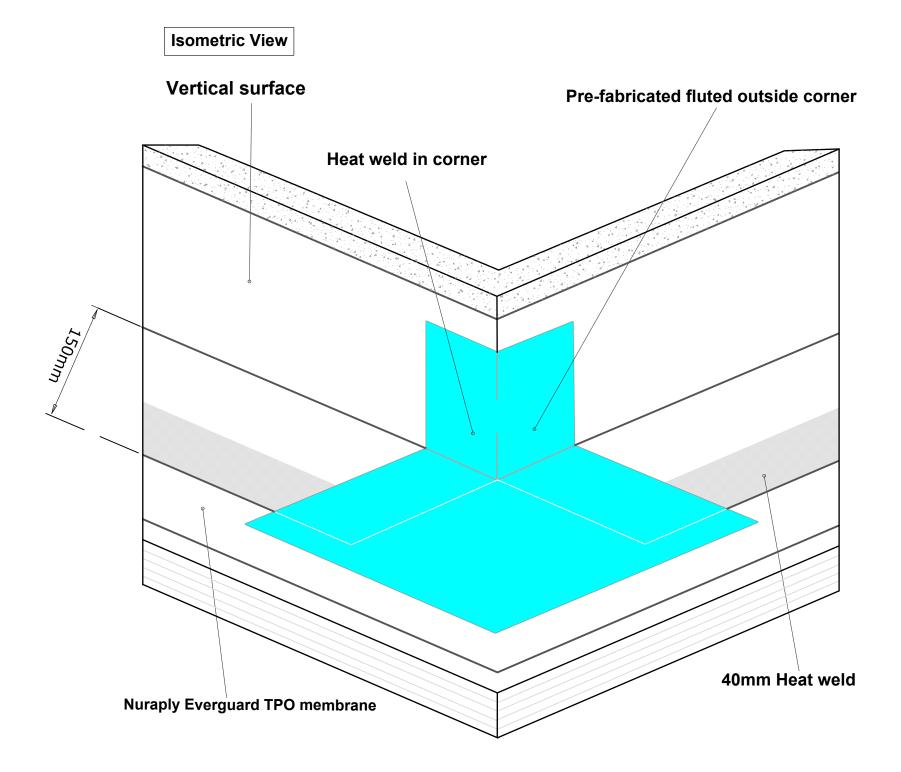
DETAIL:

FLUTED OUTSIDE CORNER

SCALE: NTS DATE: JULY 2017

PREVIOUS DWG no:

REVISION: - DW









All Nuralite products/systems to be installed by an authorized Nuralite applicator and in accordance with Nuralite published instruction. Product data sheets should be consulted at all times. This drawing is a guide and is not for construction. This detail drawing is to be used only as part of the Nuralite specification package. All drawings are subject to copyright. Unauthorized use is prohibited. © Nuralite Waterproofing Ltd

0800 - NURALITE (687254) www.nuralite.co.nz

PRODUCT/SYSTEM:

NURAPLY EVERGUARD TPO

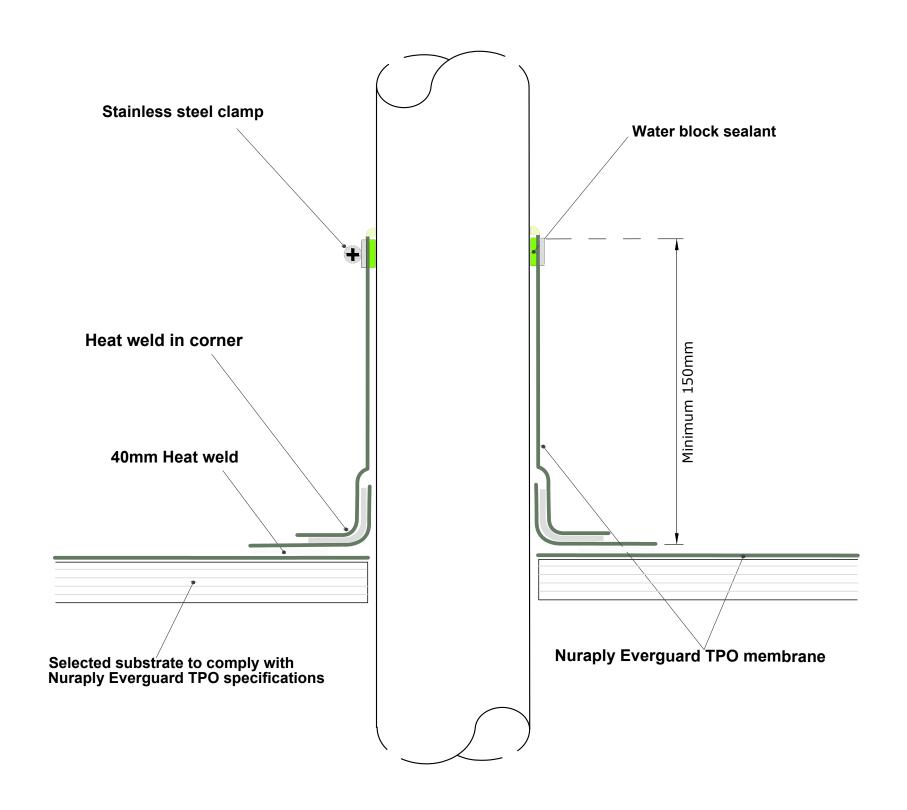
DETAIL:

WALL CURB OUTSIDE CORNER

SCALE: NTS DATE: JULY 2017

PREVIOUS DWG no:

REVISION: - DWG no:









All Nuralite products/systems to be installed by an authorized Nuralite applicator and in accordance with Nuralite published instruction. Product data sheets should be consulted at all times. This drawing is a guide and is not for construction. This detail drawing is to be used only as part of the Nuralite specification package. All drawings are subject to copyright. Unauthorized use is prohibited. © Nuralite Waterproofing Ltd

0800 - NURALITE (687254) www.nuralite.co.nz

PRODUCT/SYSTEM:

SCALE: NTS

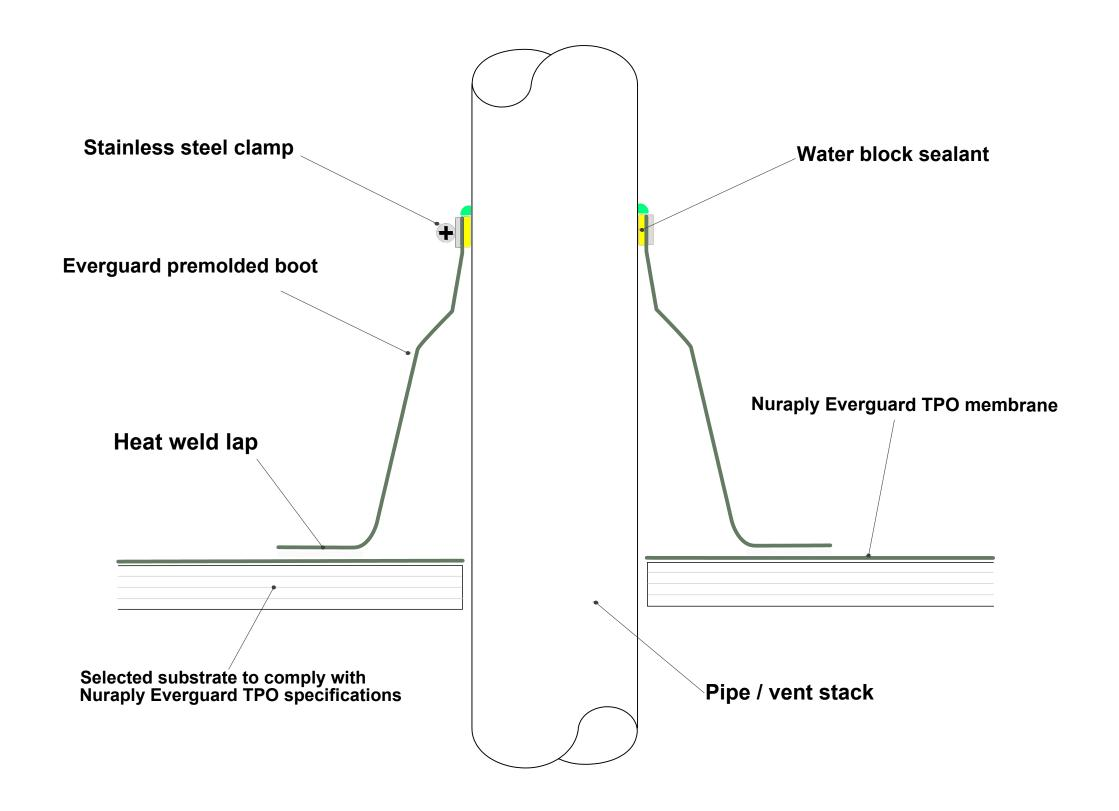
NURAPLY EVERGUARD TPO

DETAIL:

DATE: JULY 2017

PIPE PENETRATION

DWG no: **ETPO.E1** PREVIOUS DWG no: REVISION: -









All Nuralite products/systems to be installed by an authorized Nuralite applicator and in accordance with Nuralite published instruction. Product data sheets should be consulted at all times. This drawing is a guide and is not for construction. This detail drawing is to be used only as part of the Nuralite specification package. All drawings are subject to copyright. Unauthorized use is prohibited. © Nuralite Waterproofing Ltd

0800 - NURALITE (687254) www.nuralite.co.nz

PRODUCT/SYSTEM:

NURAPLY EVERGUARD TPO

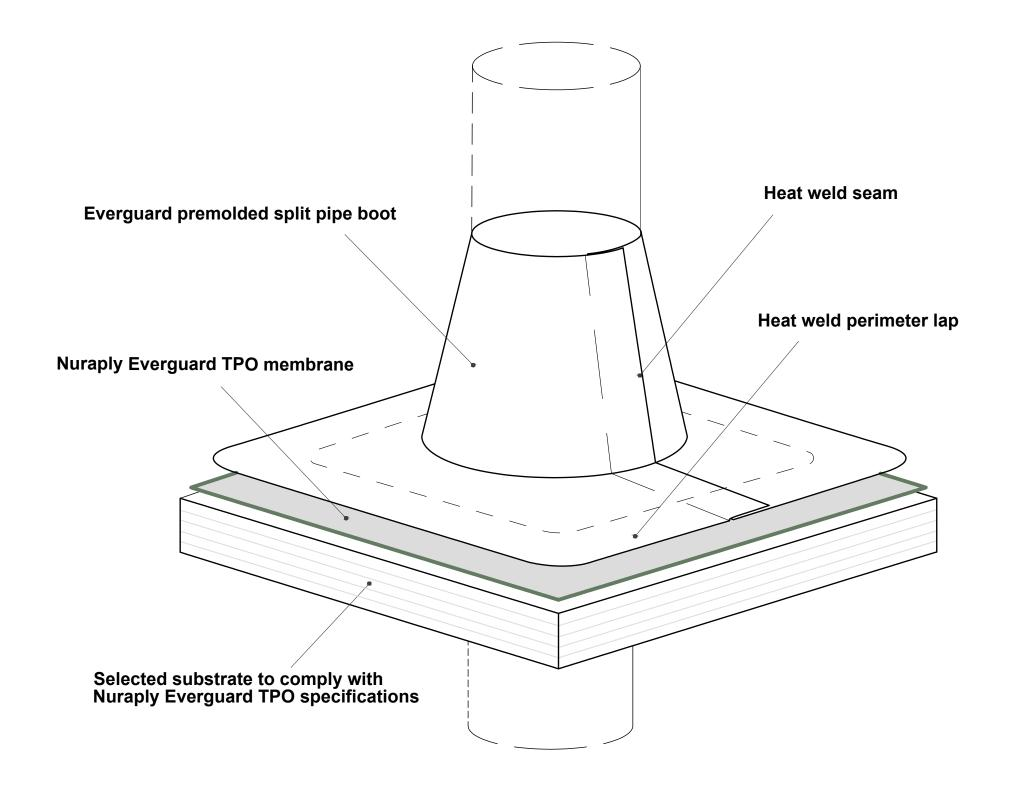
DETAIL:

PREMOLDED PIPE BOOT

SCALE: NTS DATE: JULY 2017

PREVIOUS DWG no:

REVISION:- DWG no: **ETPO.E2**









All Nuralite products/systems to be installed by an authorized Nuralite applicator and in accordance with Nuralite published instruction. Product data sheets should be consulted at all times. This drawing is a guide and is not for construction. This detail drawing is to be used only as part of the Nuralite specification package. All drawings are subject to copyright. Unauthorized use is prohibited. © Nuralite Waterproofing Ltd

0800 - NURALITE (687254) www.nuralite.co.nz

PRODUCT/SYSTEM:

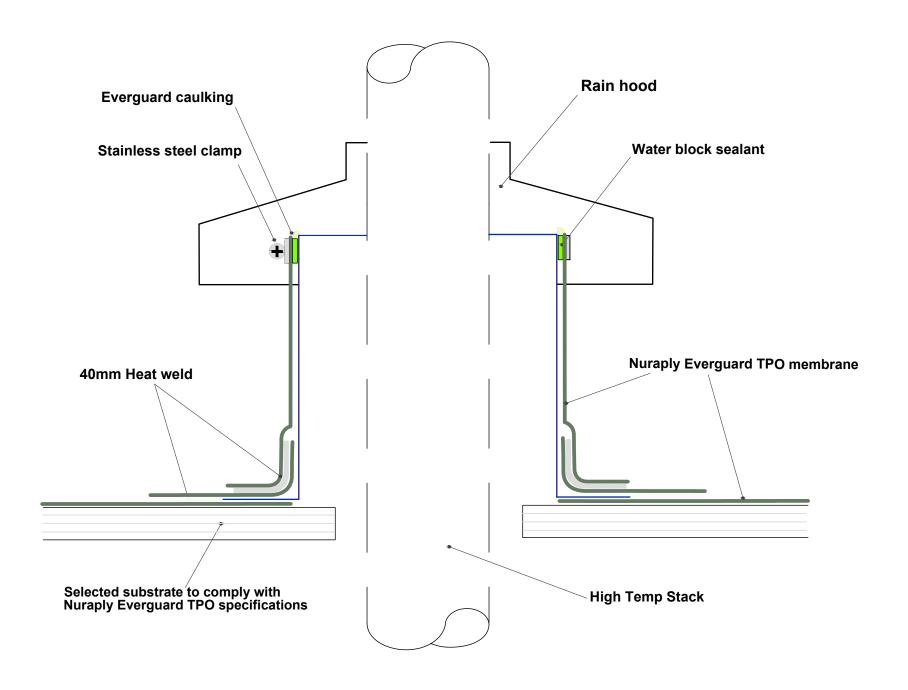
SCALE: NTS

NURAPLY EVERGUARD TPO

DETAIL:

SPLIT PIPE BOOT

DATE: JULY 2017 PREVIOUS DWG no: REVISION:- DWG no: **ETPO.E3**









All Nuralite products/systems to be installed by an authorized Nuralite applicator and in accordance with Nuralite published instruction. Product data sheets should be consulted at all times. This drawing is a guide and is not for construction. This detail drawing is to be used only as part of the Nuralite specification package. All drawings are subject to copyright. Unauthorized use is prohibited. © Nuralite Waterproofing Ltd

0800 - NURALITE (687254) www.nuralite.co.nz

PRODUCT/SYSTEM:

NURAPLY EVERGUARD TPO

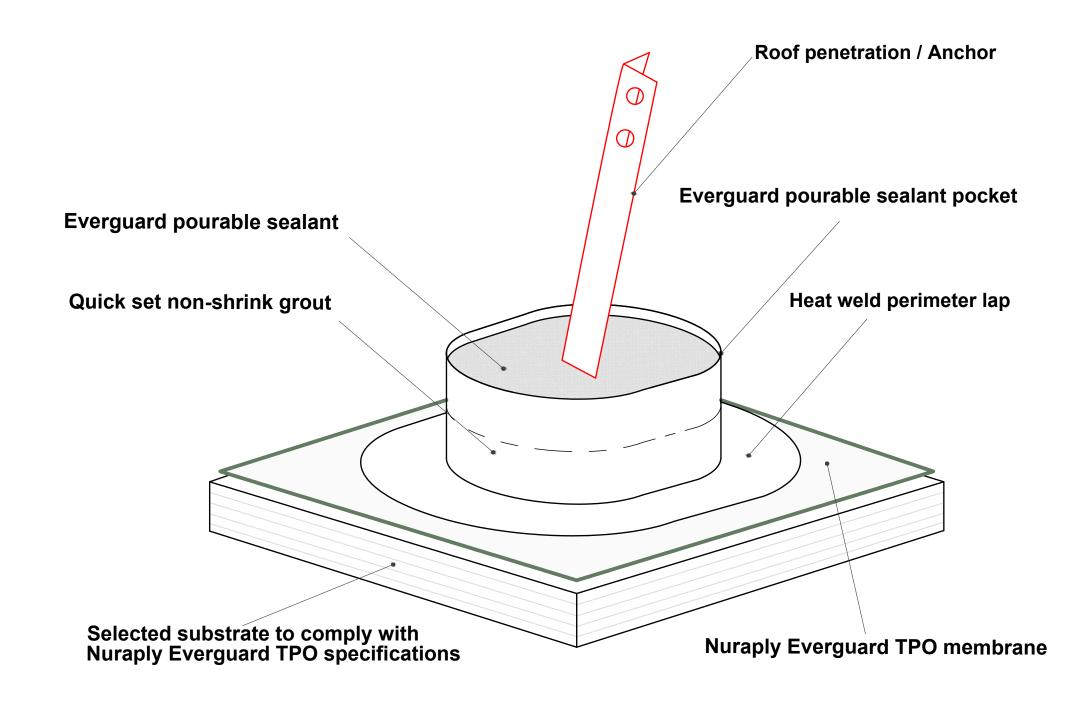
DETAIL:

HIGH TEMPERATURE STACK FLASHING

SCALE:NTS DATE

DATE: **JULY 2017** PREVIOUS DWG no:

REVISION: -









All Nuralite products/systems to be installed by an authorized Nuralite applicator and in accordance with Nuralite published instruction. Product data sheets should be consulted at all times. This drawing is a guide and is not for construction. This detail drawing is to be used only as part of the Nuralite specification package. All drawings are subject to copyright. Unauthorized use is prohibited. © Nuralite Waterproofing Ltd

0800 - NURALITE (687254) www.nuralite.co.nz

PRODUCT/SYSTEM:

NURAPLY EVERGUARD TPO

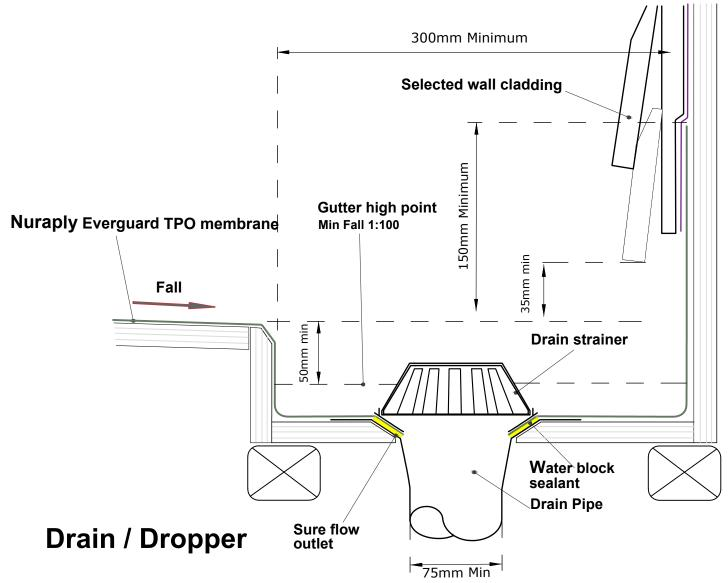
DETAIL:

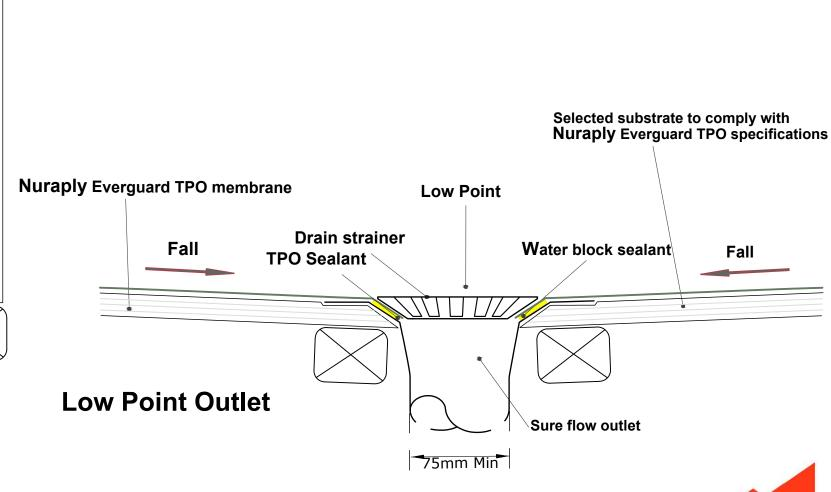
POURABLE SEALANT POCKET

REVISION: -

SCALE: NTS DATE: JULY 2017

PREVIOUS DWG no:









All Nuralite products/systems to be installed by an authorized Nuralite applicator and in accordance with Nuralite published instruction. Product data sheets should be consulted at all times. This drawing is a guide and is not for construction. This detail drawing is to be used only as part of the Nuralite specification package. All drawings are subject to copyright. Unauthorized use is prohibited. © Nuralite Waterproofing Ltd

0800 - NURALITE (687254) www.nuralite.co.nz

PRODUCT/SYSTEM:

SCALE: NTS

NURAPLY EVERGUARD TPO

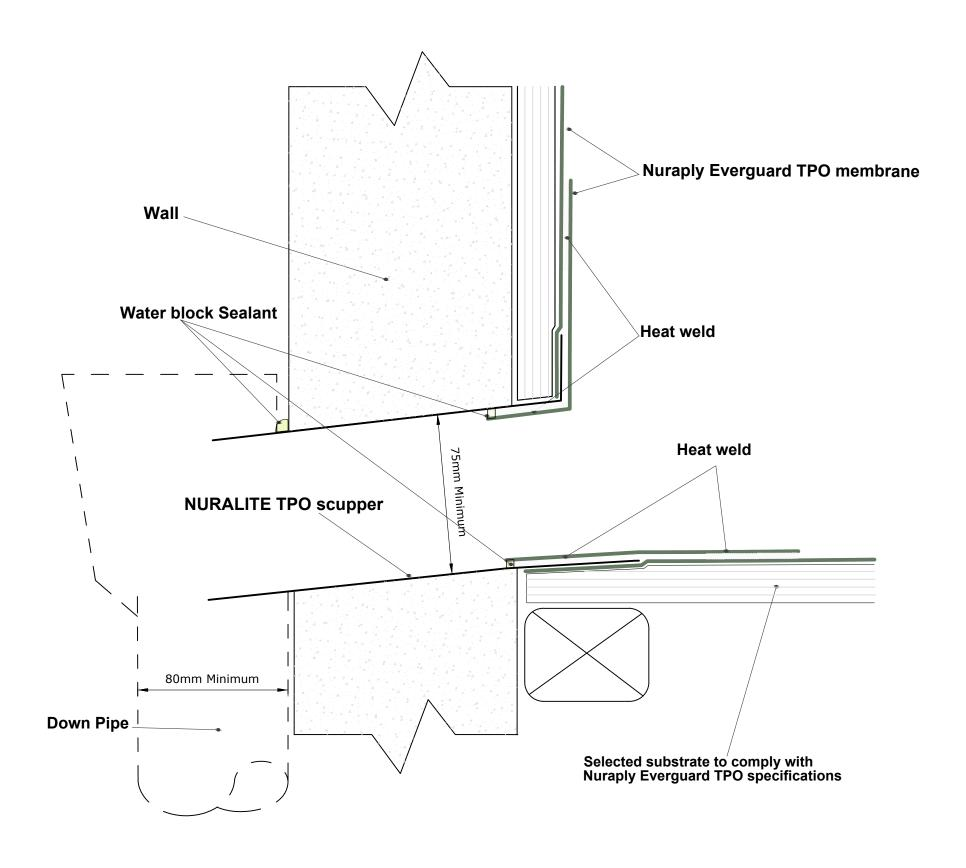
DETAIL: DRAIN DROPPER

DATE: JULY 2017

PREVIOUS DWG no:

REVISION: - DWG no: **ETPO.E6**

BRANZ Appraised
Appraisal No. 823 [2015]









All Nuralite products/systems to be installed by an authorized Nuralite applicator and in accordance with Nuralite published instruction. Product data sheets should be consulted at all times. This drawing is a guide and is not for construction. This detail drawing is to be used only as part of the Nuralite specification package. All drawings are subject to copyright. Unauthorized use is prohibited. © Nuralite Waterproofing Ltd

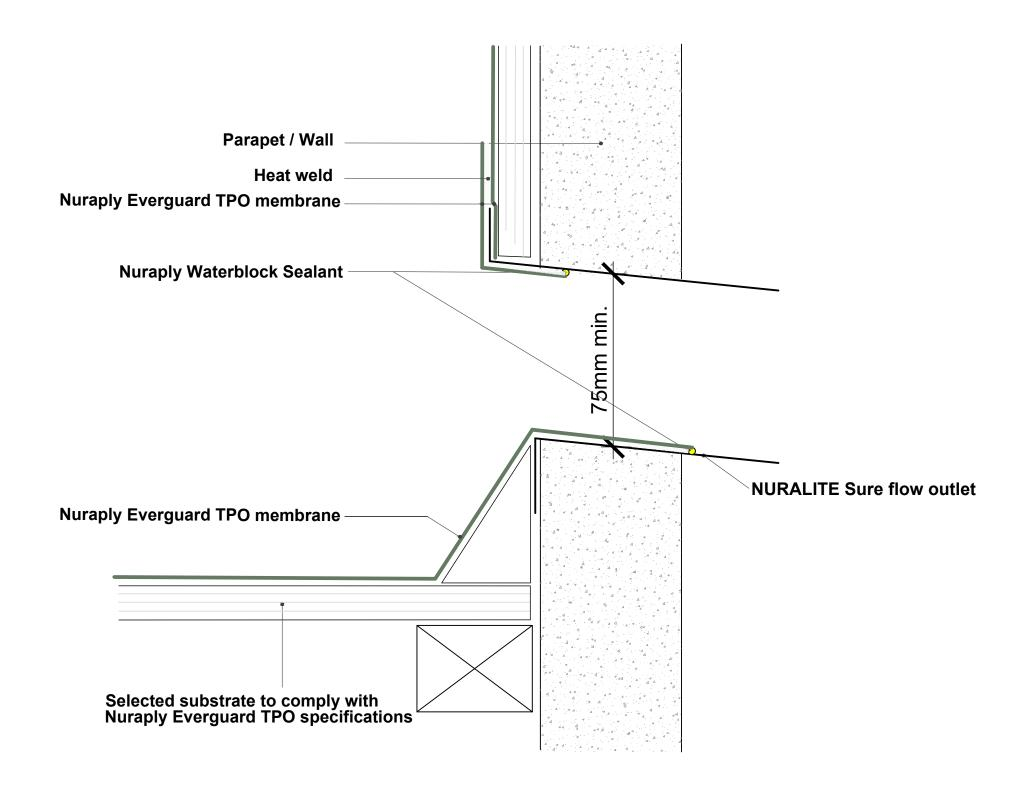
0800 - NURALITE (687254) www.nuralite.co.nz

PRODUCT/SYSTEM:

NURAPLY EVERGUARD TPO

DETAIL: TPO SCUPPER

SCALE: NTS DATE: JULY 2017 PREVIOUS DWG no: REVISION:- DWG no: ETPO.E7









All Nuralite products/systems to be installed by an authorized Nuralite applicator and in accordance with Nuralite published instruction. Product data sheets should be consulted at all times. This drawing is a guide and is not for construction. This detail drawing is to be used only as part of the Nuralite specification package. All drawings are subject to copyright. Unauthorized use is prohibited. © Nuralite Waterproofing Ltd

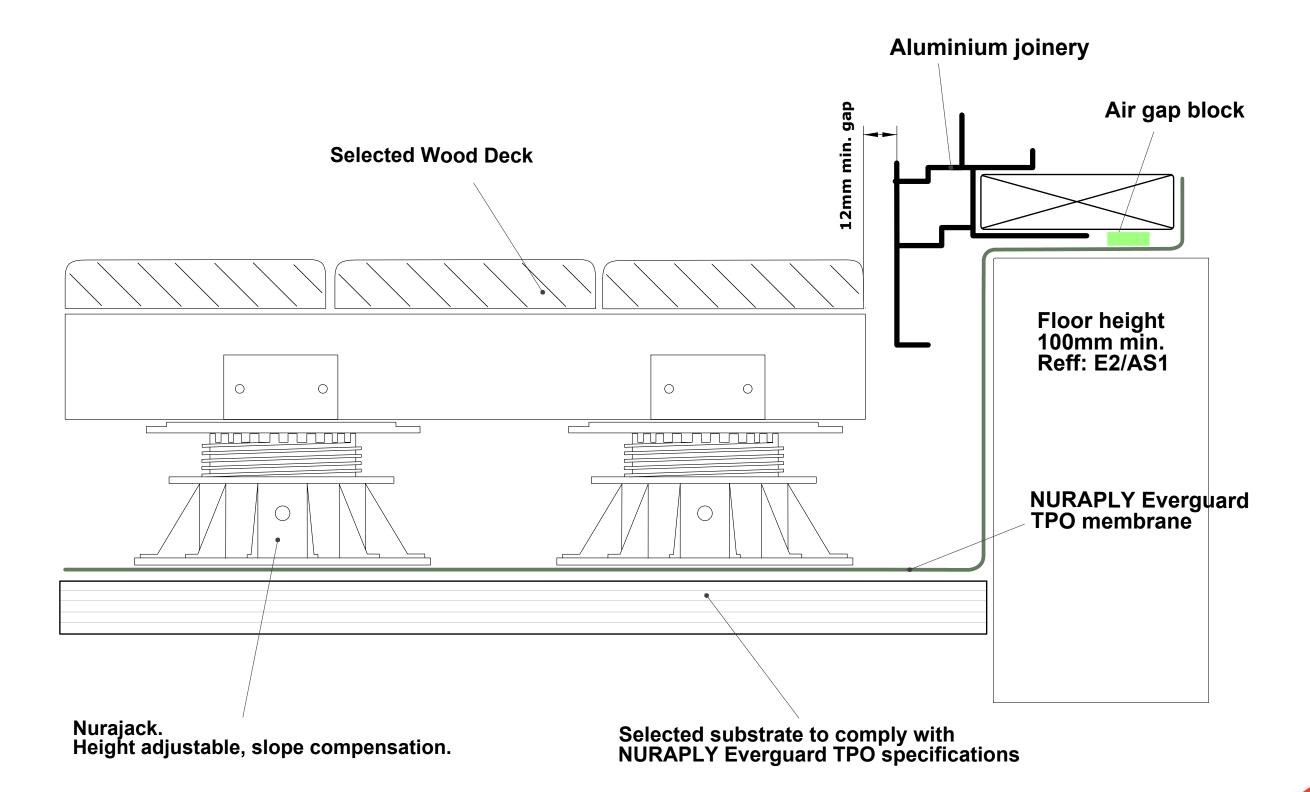
0800 - NURALITE (687254) www.nuralite.co.nz

PRODUCT/SYSTEM:

NURAPLY EVERGUARD TPO

DETAIL: OVERFLOW SCUPPER

SCALE: NTS DATE: JULY 2017 PREVIOUS DWG no: REVISION:- DWG no: ETPO.E8







All Nuralite products/systems to be installed by an authorized Nuralite applicator and in accordance with Nuralite published instruction. Product data sheets should be consulted at all times. This drawing is a guide and is not for construction. This detail drawing is to be used only as part of the Nuralite specification package. All drawings are subject to copyright. Unauthorized use is prohibited. © Nuralite Waterproofing Ltd

0800 - NURALITE (687254) www.nuralite.co.nz

PRODUCT/SYSTEM:

NURAPLY EVERGUARD TPO

DETAIL:

NURAJACK PEDESTAL DECK

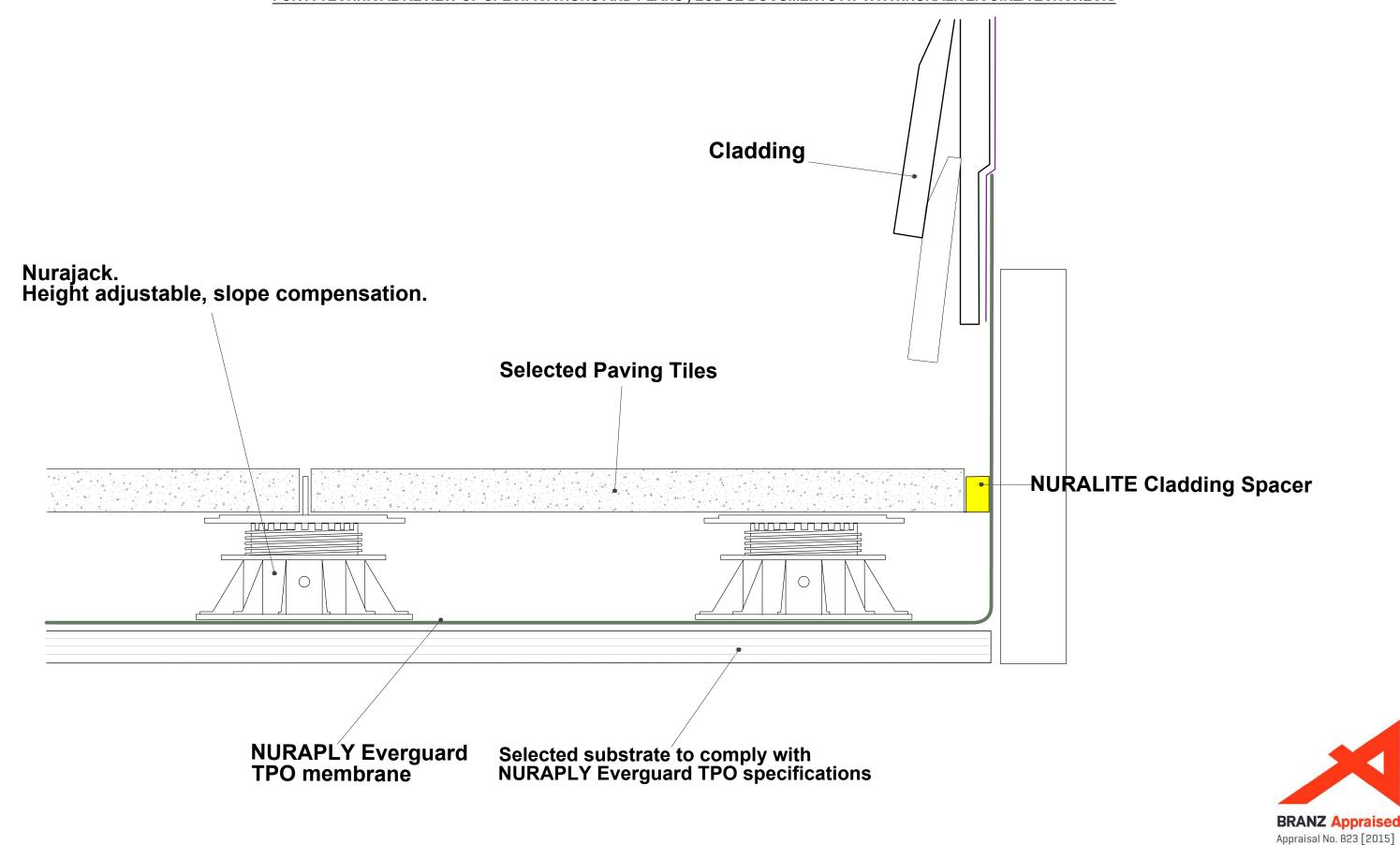
SCALE: NTS DATE: JULY 2017

PREVIOUS DWG no:

REVISION: - DWG r

DWG no: ETPO.F1

BRANZ Appraised
Appraisal No. 823 [2015]







All Nuralite products/systems to be installed by an authorized Nuralite applicator and in accordance with Nuralite published instruction. Product data sheets should be consulted at all times. This drawing is a guide and is not for construction. This detail drawing is to be used only as part of the Nuralite specification package. All drawings are subject to copyright. Unauthorized use is prohibited. © Nuralite Waterproofing Ltd

0800 - NURALITE (687254) www.nuralite.co.nz

PRODUCT/SYSTEM:

NURAPLY EVERGUARD TPO

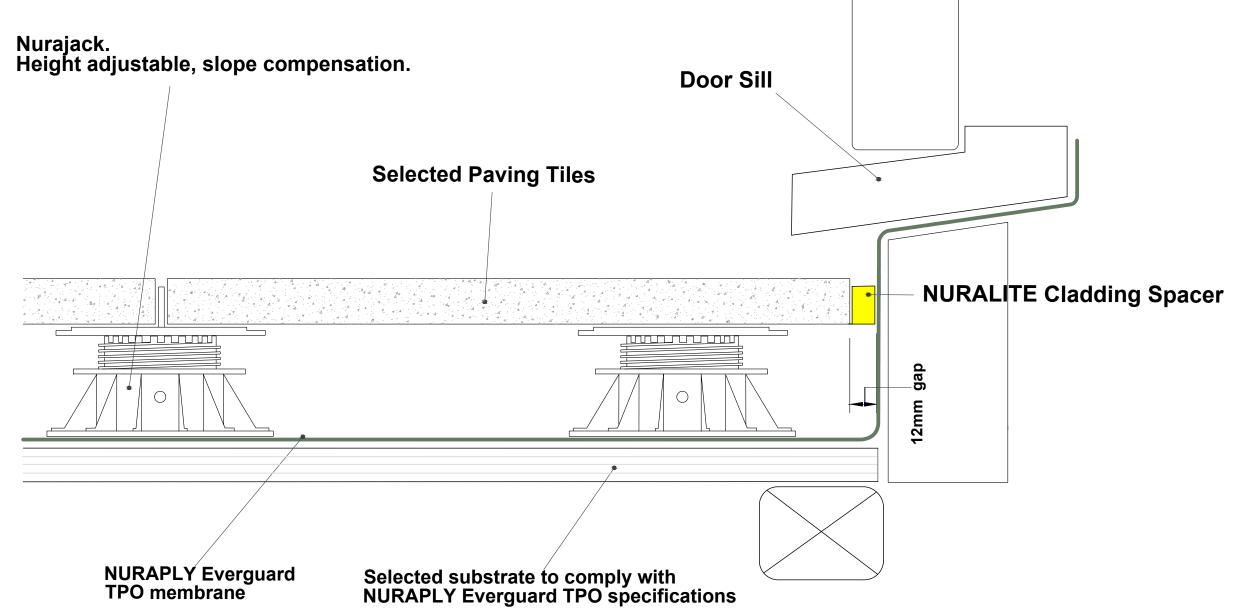
DETAIL:

NURAJACK PEDESTAL PAVING TILES

SCALE: NTS DA

DATE: **JULY 2017**

PREVIOUS DWG no: REVISION: =









All Nuralite products/systems to be installed by an authorized Nuralite applicator and in accordance with Nuralite published instruction. Product data sheets should be consulted at all times. This drawing is a guide and is not for construction. This detail drawing is to be used only as part of the Nuralite specification package. All drawings are subject to copyright. Unauthorized use is prohibited. © Nuralite Waterproofing Ltd

0800 - NURALITE (687254) www.nuralite.co.nz

PRODUCT/SYSTEM:

NURAPLY EVERGUARD TPO

DETAIL:

NURAJACK PEDESTAL DOOR SILL

SCALE: NTS

DATE: JULY 2017

PREVIOUS DWG no: REVISION: -