## THD — Titen HD Heavy Duty Screw Anchor (Concrete & Masonry)



#### Material

Carbon Steel

## Material

Mechanically Galvanised

Corrosion Resistance Level

Size: See the table below

## Features & Benefits

- Serrated cutting teeth and patented thread design reduce installation torque, enable quick and easy installation
- Head Stamp with the Simpson Strong-Tie "±" sign and the anchor size for easy post-installation inspection
- Specialised Heat-Treatment Process creates tip hardness to facilitate cutting while the anchor body remains ductile
- With high ductility it can be bent to a right angle (90 degrees) and remain intact without snapping or breakage
- Hex-Washer Head increases bearing surface and requires no separate washer, unless required by specification and provides a clean installed appearance
- No special drill bit required designed to install using standard-sized ANSI tolerance drill bits
- Testing shows the Titen HD installs in concrete with 50% less torque than competitor anchors
- Removable ideal for temporary anchoring (e.g., formwork, bracing) or applications where fixtures may need to be moved
- Vibration and Shock Resistance
- Excellent minimum edge distance performance
- Qualified for static and seismic loading conditions
- Available in a wide range of diameters and lengths

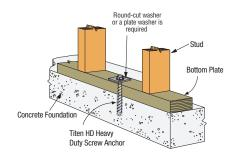
## Approvals

- Complies with AS5216
- ETA-12/0060 (Option 1)
- Code listed under IBC/IRC in accordance with ICC-ES AC193 and ACI 355.2 for cracked and uncracked concrete per ICC-ES ESR-2713
- Code listed under IBC/IRC in accordance with ICC-ES AC106 for masonry per ICC-ES ESR-1056
- BRANZ Appraisal 983 (2018) for applications related to bottom plate fixings and holdown applications per NZS 3604 using Titen HD

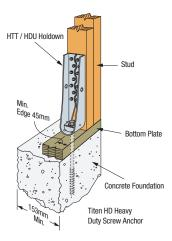
## **Applications**

- Electrical Boxes
- Light Fixtures
- Window Frames
- Timber Strapping
- Pipe and calbe Clips

## **Construction Details**



**Titen HD Bottom Plate Fixing** 



Titen HD With HTT/HDU Holdown Bottom Plate Fixing



**Serrated Teeth** facilitate cutting and reduce installation torque



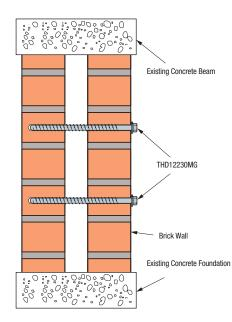
Easy Post-installation Inspection: The head is stamped with the Simpson Strong-Tie "±" sign and the anchor size in mm



Highly Ductile: Can be bent to a right angle (90 degrees) and remain intact without snapping or breakage



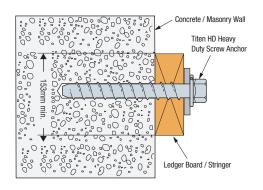
THD

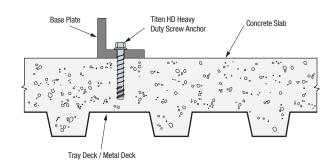


**Titen HD Brick Walls Restoration** 

## **SIMPSON** Strong-Tie

## **THD** — Titen HD Heavy Duty Screw Anchor (Concrete & Masonry)





Titen HD Fastening Ledger / Stringer on Concrete Wall

Titen HD Fastening on Tray Deck / Metal Deck

## Specifications - THD

Model No.		Size	Head	Thread	Material & Finish	Box Qty	Ctn Qty
THD08080MG		80mm		Serrated Threads		50	200
THD08100MG	N40	100mm			Mechanically Galvanised		
THD08120MG	M8	120mm					100
THD08140MG		140mm					
THD10060MG		60mm					
THD10080MG		80mm					
THD10090MG		90mm					200
THD10100MG	M10	100mm					
THD10120MG		120mm	Hex Head				
THD10140MG		140mm					100
THD10160MG		160mm					
THD12075MG		75mm				20	
THD12110MG		110mm					
THD12130MG	MAG	130mm					80
THD12150MG	M12	150mm					
THD12190MG		190mm					
THD12230MG		230mm				25	50
THD16130MG	NATO	130mm				10	40
THD16150MG	M16	150mm				10	40
THD20150MG	1400	150mm				5	20
THD20170MG	M20	170mm					10

- Mechanically galvanised finish is ≥ 12 microns in accordance with EN ISO 12683, Type 1. Not for use in highly corrosive or outdoor environments. Other sizes available in MG finish by special order, contact Simpson Strong-Tie for details.

  Length is measured from the underside of the head to the tip of the anchor.

  The max. fixture holes are limited to the outside diameter of the anchor based on ETAG 001, Annex C.

- Titen HD® 12 x 230mm Masonry Screw for retrofitting URM cavity walls for out-of-plane composite behaviour.

# Strong-Tie

## **THD** — Titen HD Heavy Duty Screw Anchor (Concrete & Masonry)

## Installation Data

Description	Symbol	Units	Anchor Size					
Description	Syllibol		M8	M10	M12	M16	M20	
Drill Hole Diameter	d <sub>o</sub>		8	10	12	16	20	
Maximum Diameter of Drill Bit	d <sub>cut, max</sub>	mm	8.45	10.45	12.5	16.5	20.55	
Drill Depth	h <sub>1</sub>		75	85	105	130	150	
Nominal Embedment Depth	h <sub>nom</sub>		65	75	95	115	135	
Anchor Length Range	L		70–140	60–160	75–150	130-150	150–170	
Clearance Hole Diameter in Fixture	d <sub>f</sub>		12	14	16	22	26	
Maximum Thickness of Fixture	t <sub>fix,max</sub>		85	85	85	85	85	
Recommended impact screw driver with max. power output specified according to manufacturer's instructions.								
Installation Torque	T <sub>inst, max</sub>	Nm	20	00		515		

## Concrete Thickness, Edge Distance and Spacing

Description	Symbol	Units	M8	M10	M12	M16	M20			
Minimum Concrete Thickness	h <sub>min</sub>		105	125	150	180	220			
Minimum Edge Distance	C <sub>min</sub>		50	60	80	100	120			
Minimum Spacing	S <sub>min</sub>		50	60	80	100	120			
Critical Edge Distance (cone)	C <sub>cr,N</sub>	C <sub>cr,N</sub> mm			1. 5 x h <sub>ef</sub>		120			
Critical Spacing (cone)	S <sub>cr,N</sub>		3 x h <sub>ef</sub>							
Critical Edge Distance (splitting)	C <sub>cr,sp</sub>		1. 5 x h <sub>ef</sub>							
Critical Spacing (splitting)	S <sub>cr,sp</sub>		3 x h <sub>ef</sub>							

## Design Resistance - Single Anchor, No Concrete Edge or Spacing Influence

Description	Symbol	Units	M8	M10	M12	M16	M20	
Embedment Depth	h <sub>ef</sub>		47	55	70	86	102	
Minimum Concrete Thickness	h <sub>min</sub>	mm	105	125	150	180	220	
Uncracked Concrete								
TENSION	N <sub>Rd</sub>	kN	5.1	7.1	16.9	20.3	33.8	
SHEAR	V <sub>Rd</sub>	KIN	11.7	18.3	25.2	46.7	73.6	
Cracked Concrete								
TENSION	N <sub>Rd</sub>	kN	4.1	5.1	8.1	16.9	23.7	
SHEAR	$V_{Rd}$		11.7	18.3	25.2	46.7	60.2	

- Concrete strength is 30MPa (cylinder) unreinforced.

  Tabulated loads are based on no edge distance, no anchor spacing and installed at min. allowable concrete thickness and embedment depth N<sub>Rd</sub> and V<sub>Rd</sub> is based on use of a Carbon Steel, Zinc plated bolt, or mechanically galvanised.

  All design resistances are derived from the product's ETA (European Technical Assessment).
- t<sub>fix</sub>  $h_1$ h<sub>min</sub>