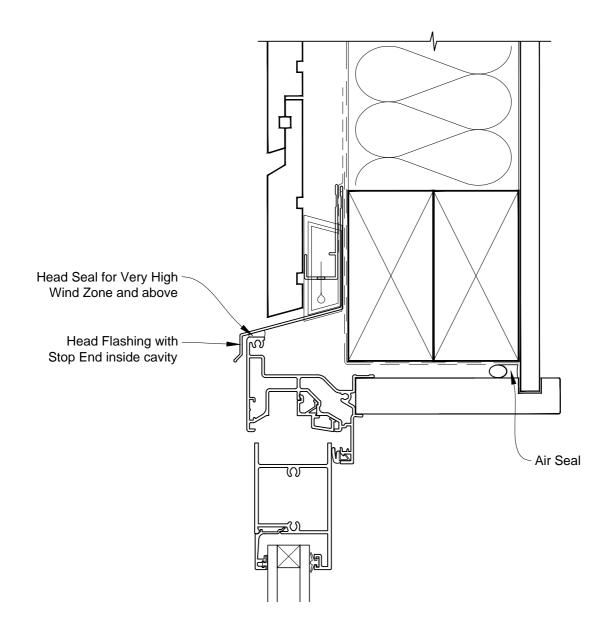
INSTALLATION DETAIL - METRO SERIES BIFOLD WINDOW ON RUSTICATED WEATHERBOARD CAVITY CONSTRUCTION

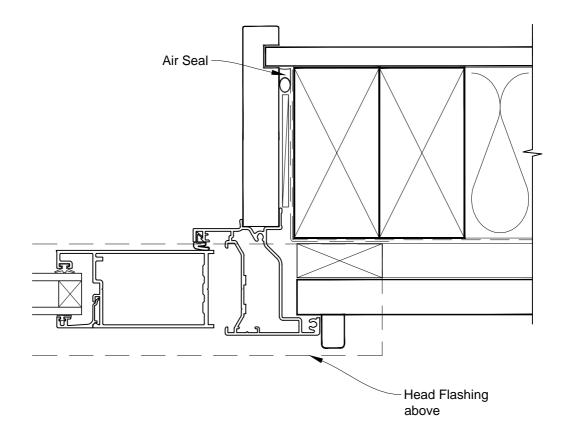
Date: 01.03.14 Scale: 1:2 CAD Ref.: MSBWRW-CH





INSTALLATION DETAIL - METRO SERIES BIFOLD WINDOW ON RUSTICATED WEATHERBOARD CAVITY CONSTRUCTION

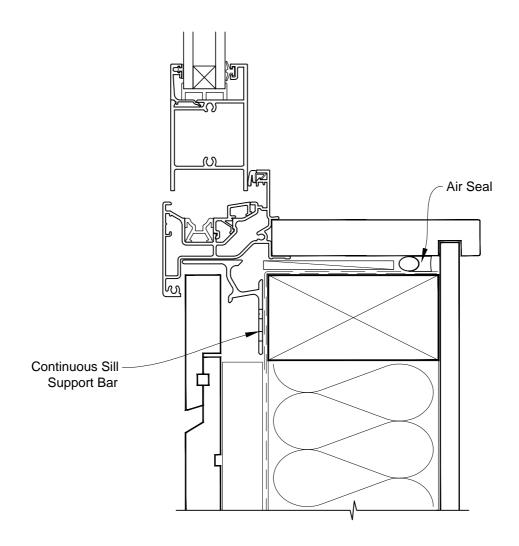
Date: 01.03.14 Scale: 1:2 CAD Ref.: MSBWRW-CJ





INSTALLATION DETAIL - METRO SERIES BIFOLD WINDOW ON RUSTICATED WEATHERBOARD CAVITY CONSTRUCTION

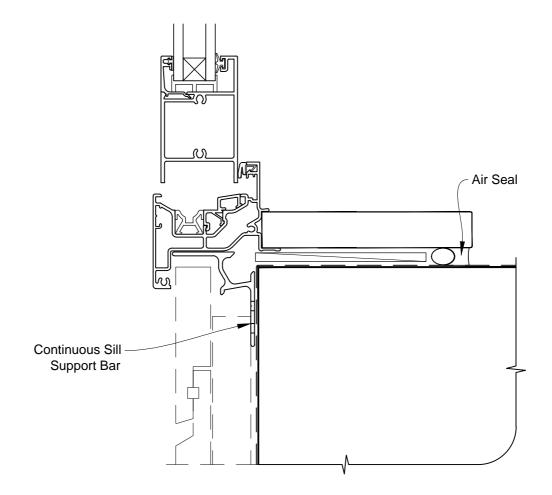
Date: 01.03.14 Scale: 1:2 CAD Ref.: MSBWRW-CS





INSTALLATION DETAIL - METRO SERIES BIFOLD WINDOW ON RUSTICATED WEATHERBOARD CAVITY CONSTRUCTION

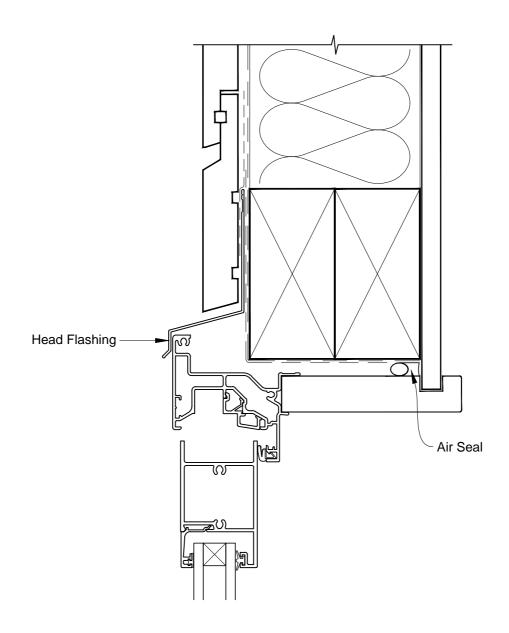
Date: 01.03.14 Scale: 1:2 CAD Ref.: MSBWRW-CS2





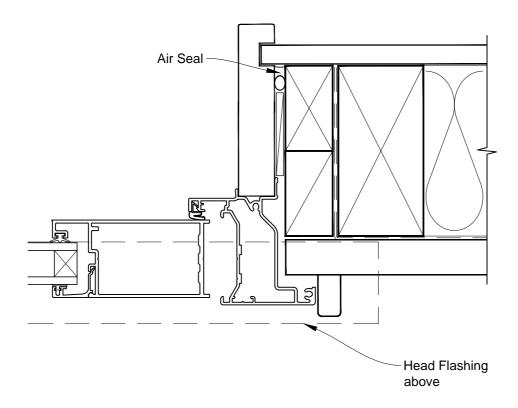
INSTALLATION DETAIL - METRO SERIES BIFOLD WINDOW ON RUSTICATED WEATHERBOARD DIRECT FIXED CLADDING

Date: 01.03.14 Scale: 1:2 CAD Ref.: MSBWRW-DH



INSTALLATION DETAIL - METRO SERIES BIFOLD WINDOW ON RUSTICATED WEATHERBOARD DIRECT FIXED CLADDING

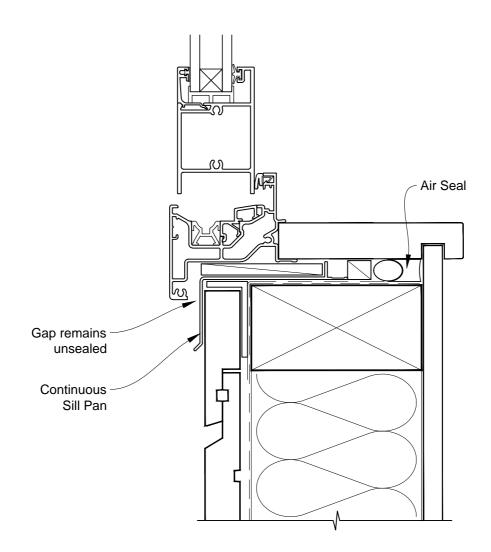
Date: 01.03.14 Scale: 1:2 CAD Ref.: MSBWRW-DJ





INSTALLATION DETAIL - METRO SERIES BIFOLD WINDOW ON RUSTICATED WEATHERBOARD DIRECT FIXED CLADDING

Date: 01.03.14 Scale: 1:2 CAD Ref.: MSBWRW-DS





INSTALLATION DETAIL - METRO SERIES BIFOLD WINDOW ON RUSTICATED WEATHERBOARD DIRECT FIXED CLADDING

Date: 01.03.14 **Scale**: 1:2 **CAD Ref.**: MSBWRW-DS2

