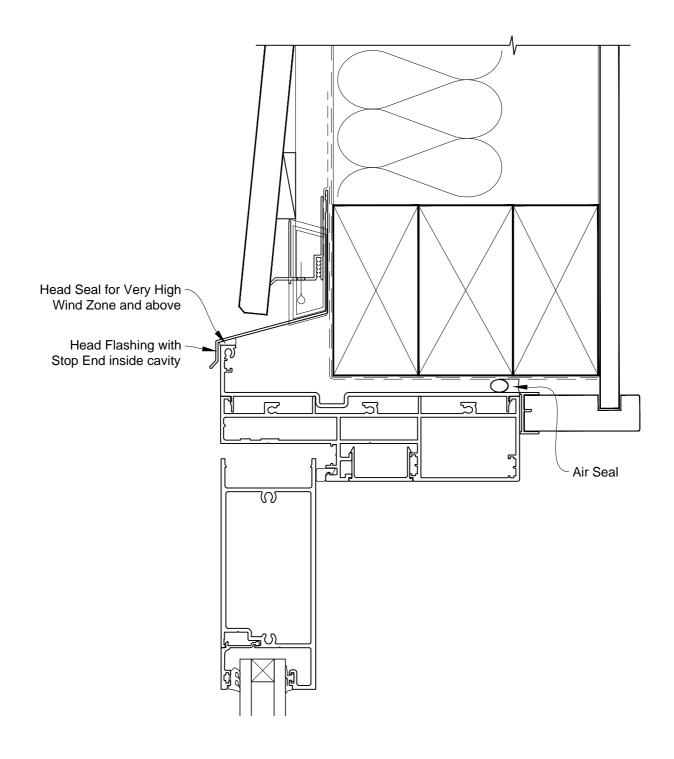


INSTALLATION DETAIL - ARCHITECTURAL 158mm SERIES HINGED DOOR OPEN OUT ON BEVELBACK WEATHERBOARD CAVITY CONSTRUCTION

Date: 01.03.14 **Scale:** 1:2 **CAD Ref.:** ASHO158BW-CH

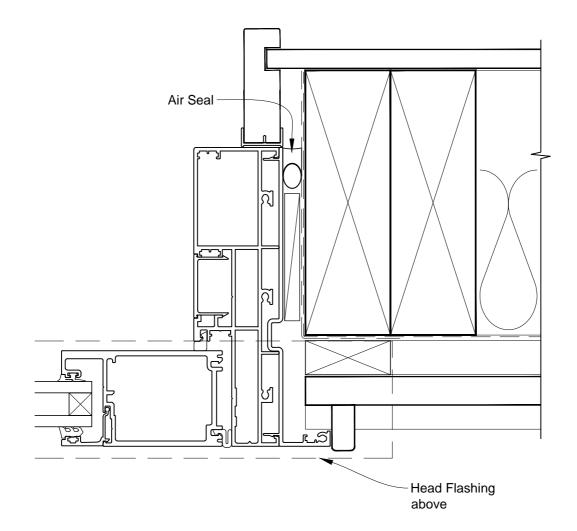






INSTALLATION DETAIL - ARCHITECTURAL 158mm SERIES HINGED DOOR OPEN OUT ON BEVELBACK WEATHERBOARD CAVITY CONSTRUCTION

Date: 01.03.14 **Scale:** 1:2 **CAD Ref.:** ASHO158BW-CJ

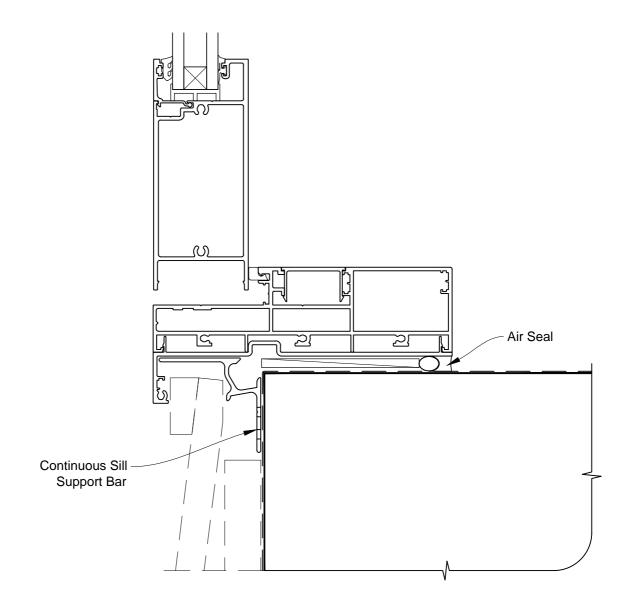






INSTALLATION DETAIL - ARCHITECTURAL 158mm SERIES HINGED DOOR OPEN OUT ON BEVELBACK WEATHERBOARD CAVITY CONSTRUCTION

Date: 01.03.14 **Scale:** 1:2 **CAD Ref.:** ASHO158BW-CS

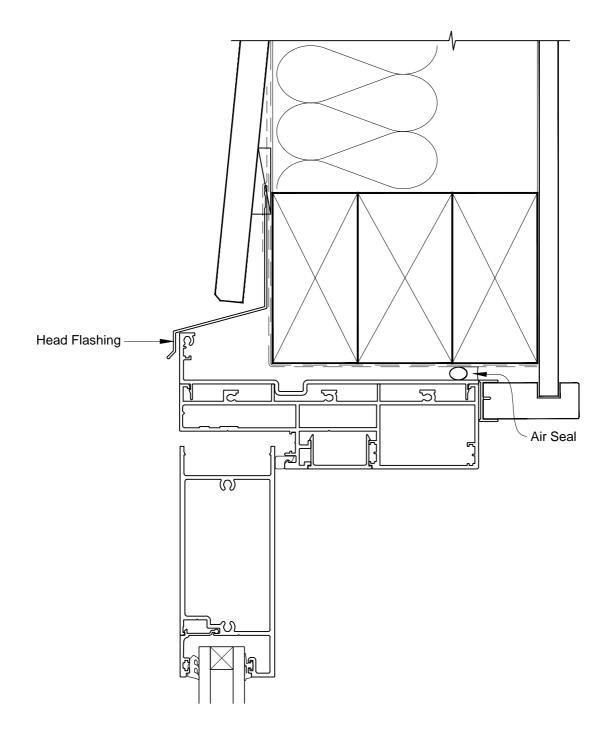






INSTALLATION DETAIL - ARCHITECTURAL 158mm SERIES HINGED DOOR OPEN OUT ON BEVELBACK WEATHERBOARD DIRECT FIXED CLADDING

Date: 01.03.14 **Scale:** 1:2 **CAD Ref.:** ASHO158BW-DH

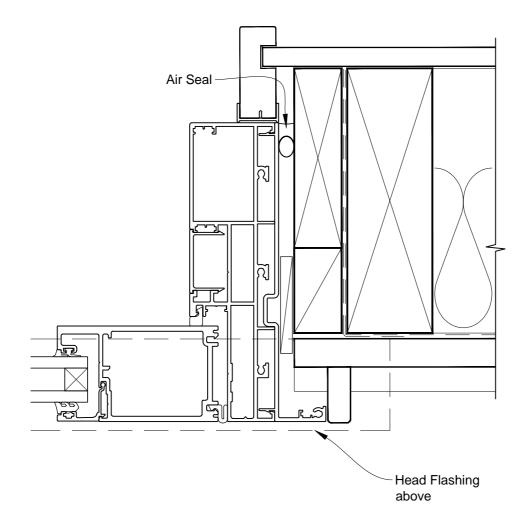






INSTALLATION DETAIL - ARCHITECTURAL 158mm SERIES HINGED DOOR OPEN OUT ON BEVELBACK WEATHERBOARD DIRECT FIXED CLADDING

Date: 01.03.14 **Scale:** 1:2 **CAD Ref.:** ASHO158BW-DJ







INSTALLATION DETAIL - ARCHITECTURAL 158mm SERIES HINGED DOOR OPEN OUT ON BEVELBACK WEATHERBOARD DIRECT FIXED CLADDING

Date: 01.03.14 **Scale:** 1:2 **CAD Ref.:** ASHO158BW-DS

