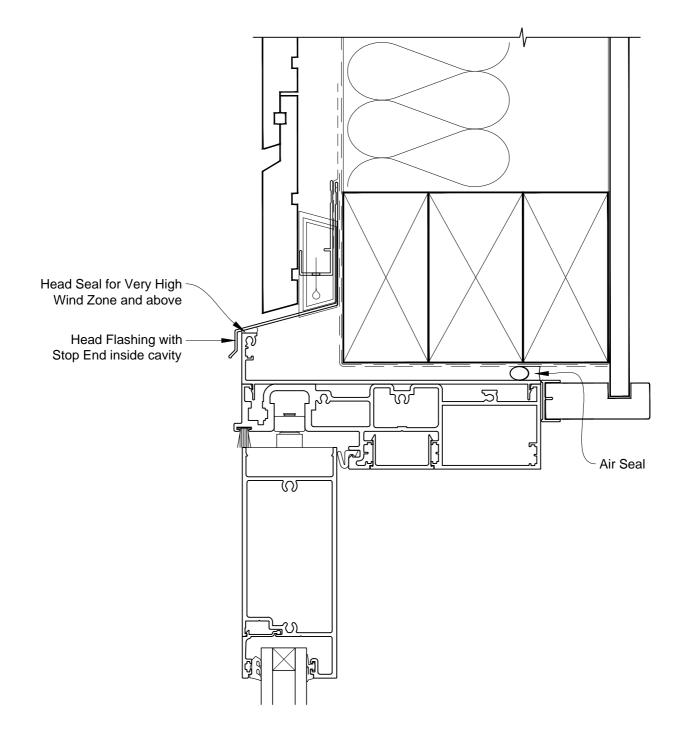


INSTALLATION DETAIL - ARCHITECTURAL 158mm SERIES BIFOLD DOOR OPEN OUT ON RUSTICATED WEATHERBOARD CAVITY CONSTRUCTION

Date: 01.03.14 **Scale:** 1:2 **CAD Ref.:** ASBO158RW-CH

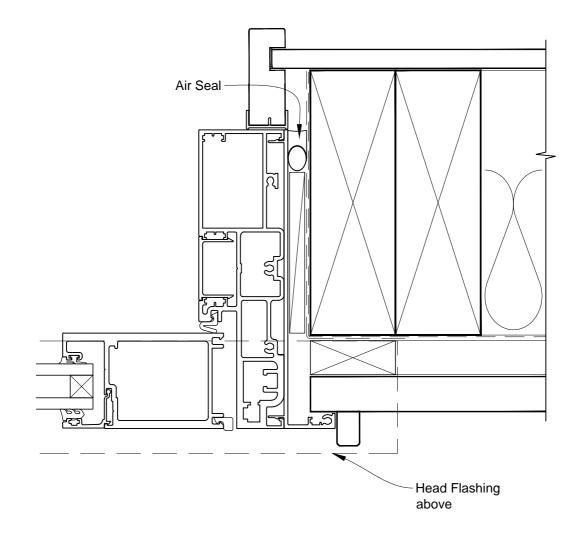






INSTALLATION DETAIL - ARCHITECTURAL 158mm SERIES BIFOLD DOOR OPEN OUT ON RUSTICATED WEATHERBOARD CAVITY CONSTRUCTION

Date: 01.03.14 **Scale:** 1:2 **CAD Ref.:** ASBO158RW-CJ

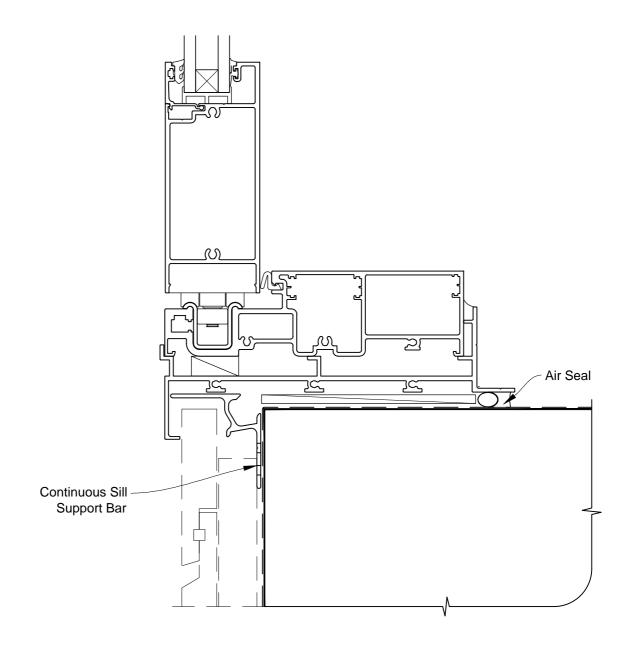






INSTALLATION DETAIL - ARCHITECTURAL 158mm SERIES BIFOLD DOOR OPEN OUT ON RUSTICATED WEATHERBOARD CAVITY CONSTRUCTION

Date: 01.03.14 **Scale:** 1:2 **CAD Ref.:** ASBO158RW-CS

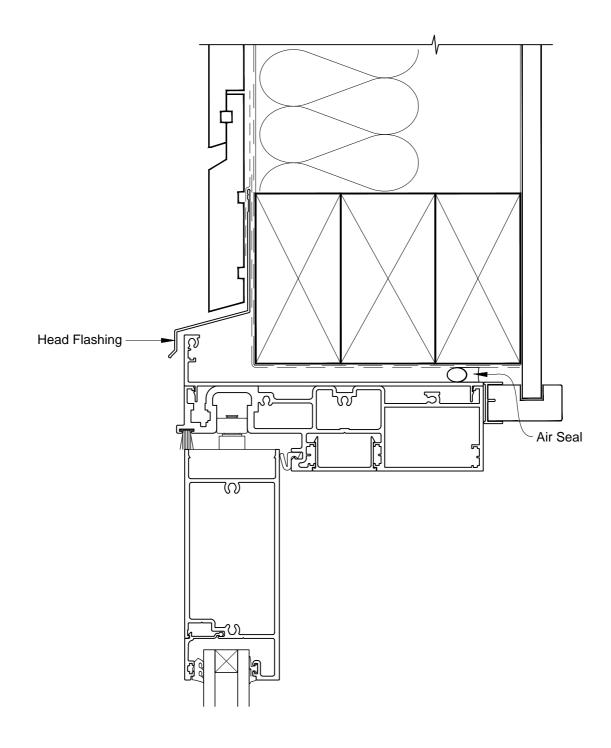






INSTALLATION DETAIL - ARCHITECTURAL 158mm SERIES BIFOLD DOOR OPEN OUT ON RUSTICATED WEATHERBOARD DIRECT FIXED CLADDING

Date: 01.03.14 **Scale:** 1:2 **CAD Ref.:** ASBO158RW-DH

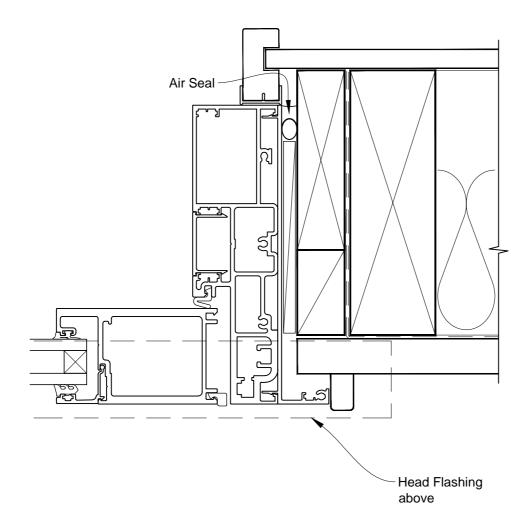






INSTALLATION DETAIL - ARCHITECTURAL 158mm SERIES BIFOLD DOOR OPEN OUT ON RUSTICATED WEATHERBOARD DIRECT FIXED CLADDING

Date: 01.03.14 **Scale:** 1:2 **CAD Ref.:** ASBO158RW-DJ







INSTALLATION DETAIL - ARCHITECTURAL 158mm SERIES BIFOLD DOOR OPEN OUT ON RUSTICATED WEATHERBOARD DIRECT FIXED CLADDING

Date: 01.03.14 **Scale:** 1:2 **CAD Ref.:** ASBO158RW-DS

