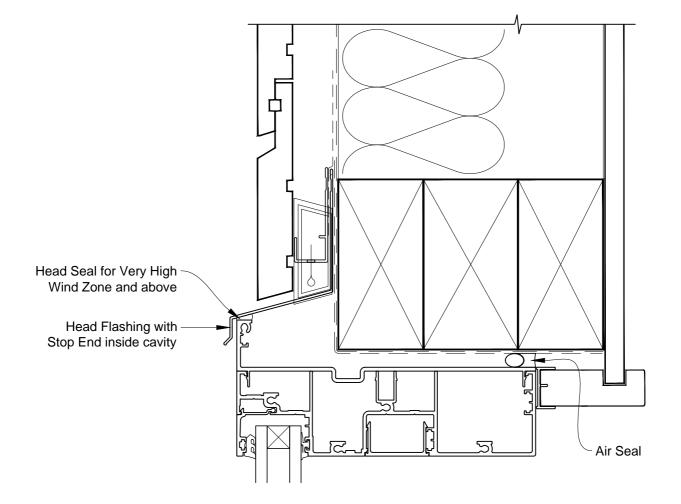


Date: 01.03.14

Scale: 1:2 CAD Ref.: ASAW158RW-CH



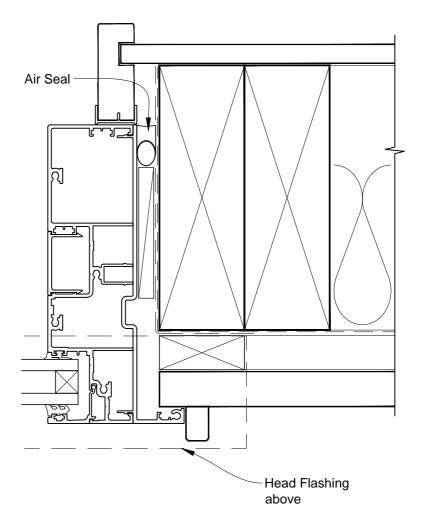




Date: 01.03.14

Scale: 1:2 CAI

2 CAD Ref.: ASAW158RW-CJ

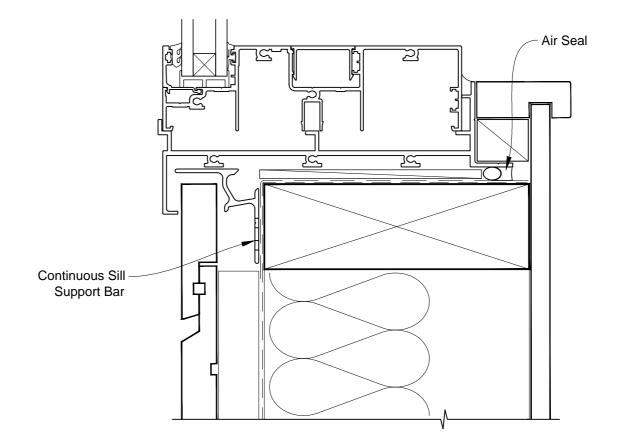






Date: 01.03.14

Scale: 1:2 CAD Ref.: ASAW158RW-CS

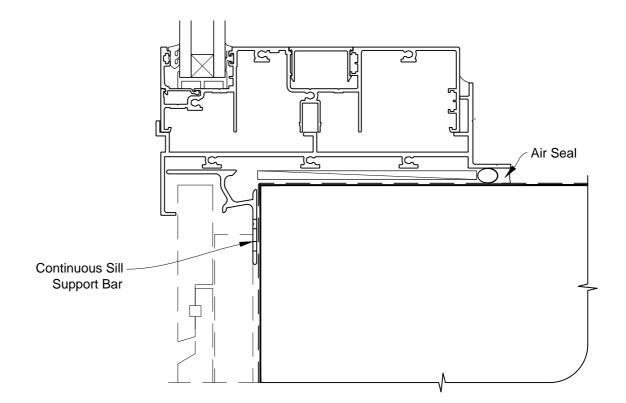






Date: 01.03.14

Scale: 1:2 CAD Ref.: ASAW158RW-CS2



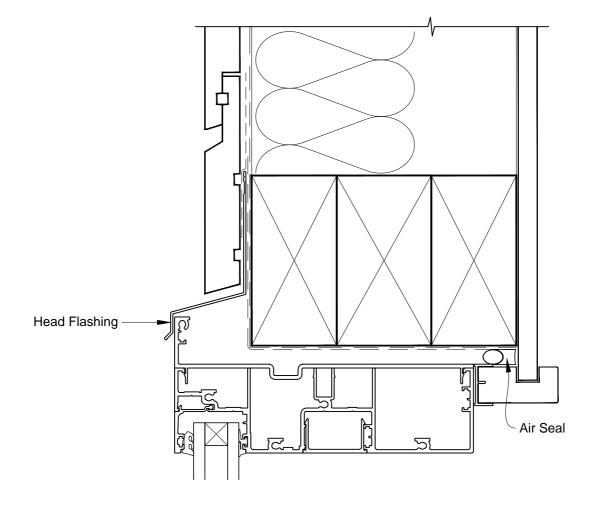


INSTALLATION DETAIL - ARCHITECTURAL 158mm SERIES AWNING WINDOW ON RUSTICATED WEATHERBOARD DIRECT FIXED CLADDING

Date: 01.03.14

Scale: 1:2 CAD Ret

CAD Ref.: ASAW158RW-DH





INSTALLATION DETAIL - ARCHITECTURAL 158mm SERIES AWNING WINDOW ON RUSTICATED WEATHERBOARD DIRECT FIXED CLADDING

Date: 01.03.14

Scale: 1:2 CAD Re

CAD Ref.: ASAW158RW-DJ

