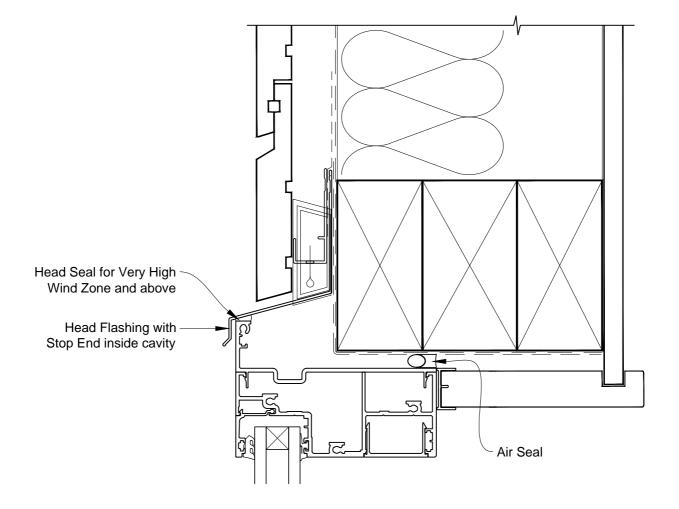


Date: 01.03.14

Scale: 1:2 CAD Ref.: ASAW106RW-CH



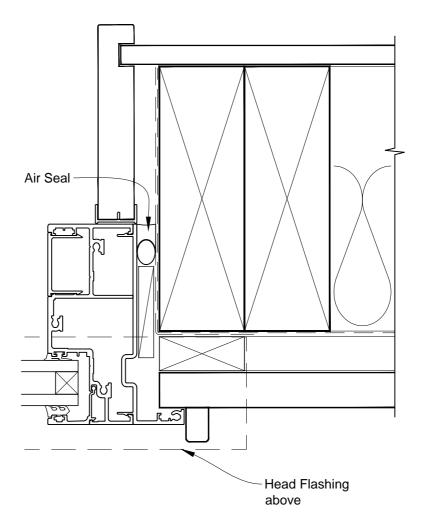




Date: 01.03.14

Scale: 1:2 CAD

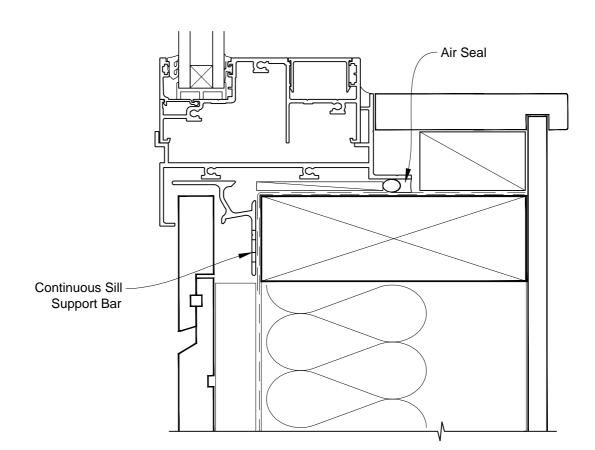
CAD Ref.: ASAW106RW-CJ





Date: 01.03.14

Scale: 1:2 CAD Ref.: ASAW106RW-CS

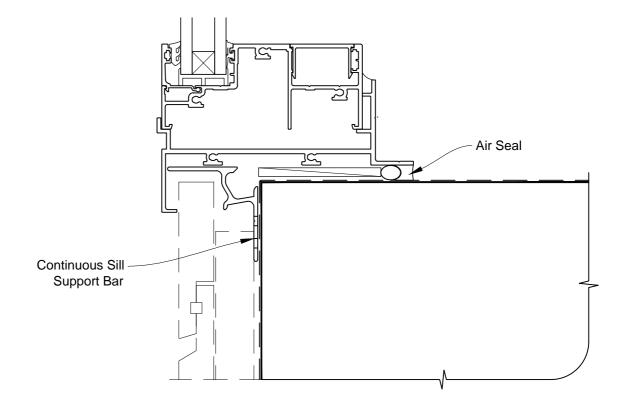






Date: 01.03.14

Scale: 1:2 CAD Ref.: ASAW106RW-CS2



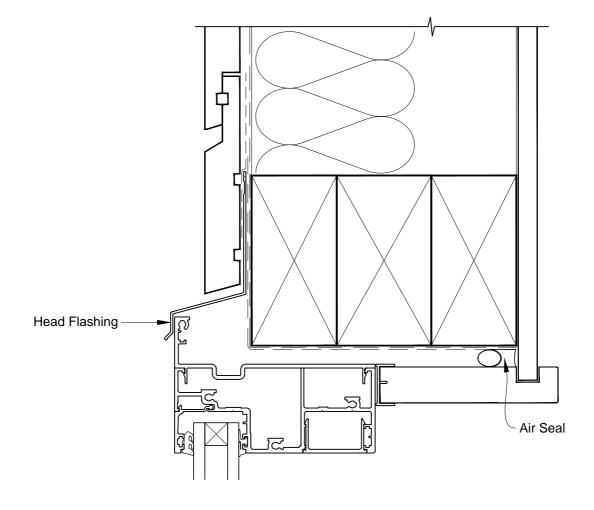


# INSTALLATION DETAIL - ARCHITECTURAL 106mm SERIES AWNING WINDOW ON RUSTICATED WEATHERBOARD DIRECT FIXED CLADDING

Date: 01.03.14

Scale: 1:2 CAD Ret

CAD Ref.: ASAW106RW-DH







#### INSTALLATION DETAIL - ARCHITECTURAL 106mm SERIES AWNING WINDOW ON RUSTICATED WEATHERBOARD DIRECT FIXED CLADDING

Date: 01.03.14

Scale: 1:2 CAD I

CAD Ref.: ASAW106RW-DJ

