# Metrib 750

# **RESIDENTIAL HORIZONTAL CLADDING**

## DETAIL LIST

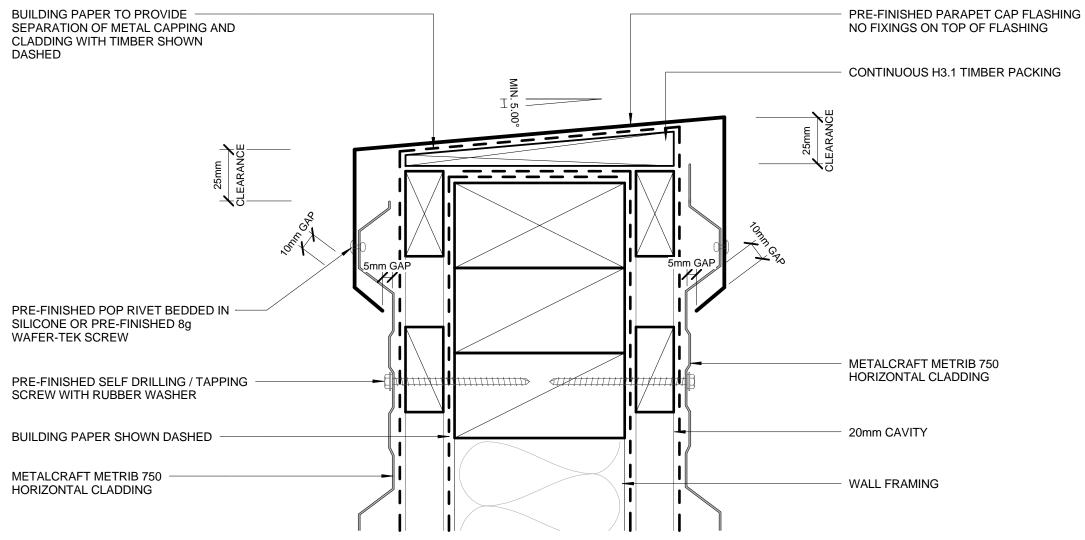
- 00/23 COVER SHEET 01/23 PARAPET AND BALUSTRADE CAPPING 02/23 SOFFIT 03/23 FLUSH WINDOW HEAD FLUSH WINDOW SILL 04/23 05/23 FLUSH WINDOW JAMB 06/23 RECESSED WINDOW HEAD 07/23 RECESSED WINDOW SILL 08/23 RECESSED WINDOW JAMB 09/23 **BUTT WINDOW HEAD** 10/23 BUTT WINDOW SILL 11/23 **BUTT WINDOW JAMB** 12/23 **METERBOX HEAD** 13/23 METERBOX SILL 14/23 **METERBOX JAMB** 15/23 **INTERNAL CORNER** EXTERNAL CORNER 16/23 17/23INTERNAL CORNER BOX TYPE 18/23 EXTERNAL CORNER BOX TYPE
- 19/23 SOAKER FLASHING
- 20/23 VERTICAL BUTT JOINT
- 21/23 **BOTTOM OF CLADDING (FLUSH)**
- 22/23 **BOTTOM OF CLADDING (RECESSED)**
- 23/23 3D WINDOW FLASHINGS

**RHMR750** 

0800 ROOFNZ (0800 766 369) www.metalcraftroofing.co.nz

Architectural / Specification Enquiries Ph: 09 274 0408 Mobile: 027 603 1096 Email: Frances.charles@unitedindustries.co.nz

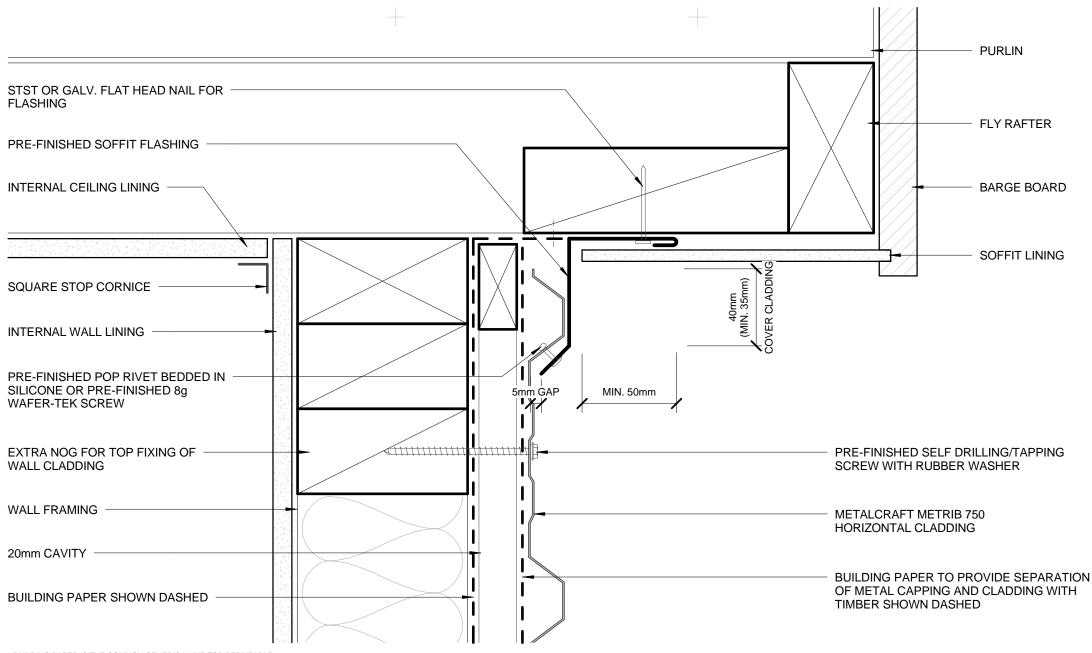






DISCLAIMER: All details are to be used for indicative purposes only and the designer should consult both the MRM code of pratice version 2.2 /2012, E2 and all other relevant building codes Details of the supporting mechanisms are indicative only. Compliance of the supporting mechanisms is the responsibility of the designer. Construction detail can vary for wall cladding. The underlay is detailed as a single line for simplicity and is indicative only. Building paper type and method of installation should comply with underlay manufacturers recommendations and NZBC regulations.

	PARAPET AND BALUSTRADE CAPPING			
Metrib 750		RESIDENTIAL HORIZONTAL CLADDING		
Reference RHMR750	Date 2014	Scale 1 : 2	Sheet 01 / 23	



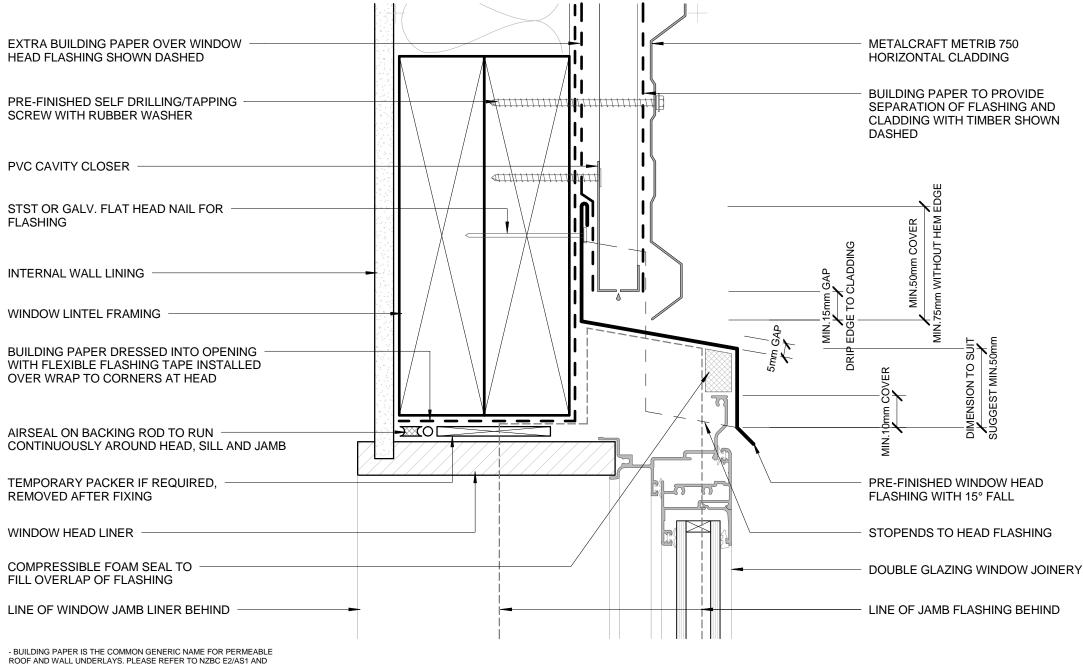


DISCLAIMER: All details are to be used for indicative purposes only and the designer should consult both the MRM code of pratice version 2.2/2012, E2 and all other relevant building codes Details of the supporting mechanisms are indicative only. Compliance of the supporting mechanisms

Details of the supporting mechanisms are indicative only. Compliance of the supporting mechanism is the responsibility of the designer. Construction detail can vary for wall cladding. The underlay is detailed as a single line for simplicity and is indicative only. Building paper type and method of installation should comply with underlay manufacturers recommendations and NZBC regulations.

Metrib 750		RESIDENTIAL HO	DRIZONTAL CLADDING
Reference RHMR750	Date 2014	Scale 1 : 2	Sheet 02 / 23

SOFFIT



MRM CODE OF PRACTICE VERSION 2.2 /2012.

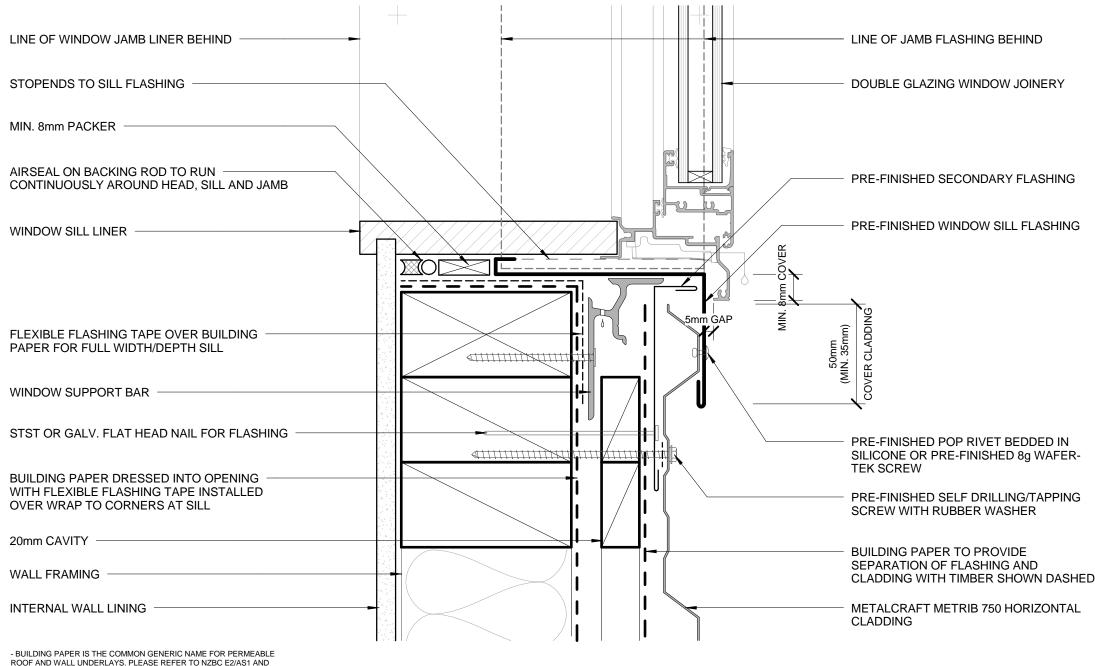


DISCLAIMER: All details are to be used for indicative purposes only and the designer should consult both the MRM code of pratice version 2.2 /2012, E2 and all other relevant building codes Details of the supporting mechanisms are indicative only. Compliance of the supporting mechanisms

Details of the supporting mechanisms are indicative only. Compliance of the supporting mechanism is the responsibility of the designer. Construction detail can vary for wall cladding. The underlay is detailed as a single line for simplicity and is indicative only. Building paper type and method of installation should comply with underlay manufacturers recommendations and NZBC regulations.

		I LOOIT V	
Metrib 750		RESIDENTIAL HO	ORIZONTAL CLADDING
Reference RHMR750	Date 2014	Scale 1 : 2	Sheet 03 / 23

FILISH WINDOW HEAD



MRM CODE OF PRACTICE VERSION 2.2 /2012.

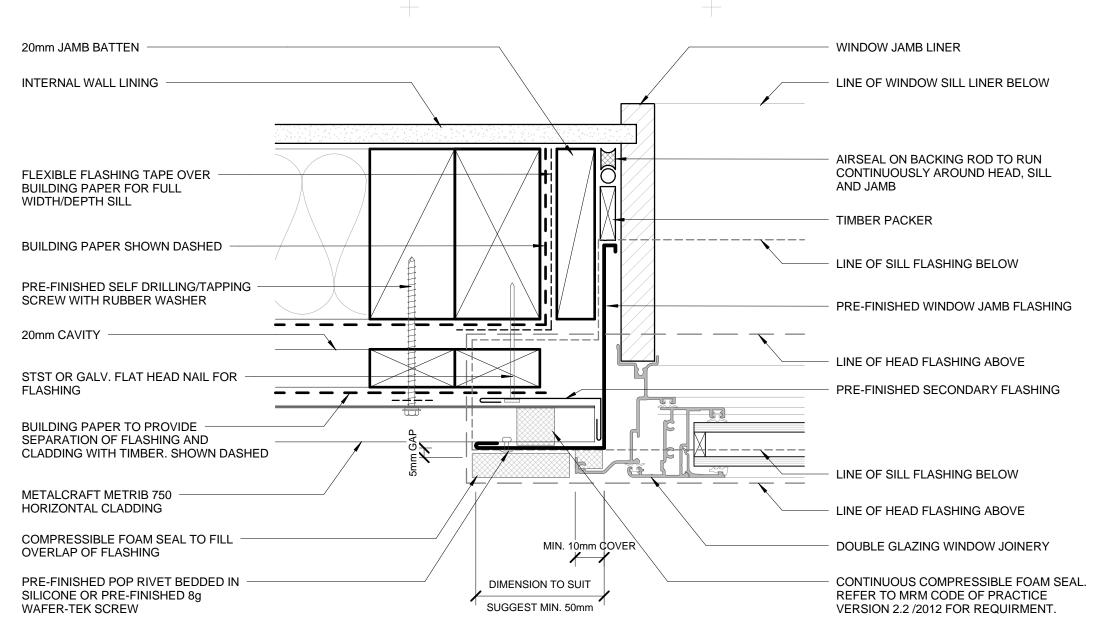


DISCLAIMER: All details are to be used for indicative purposes only and the designer should consult both the MRM code of pratice version 2.2./2012, E2 and all other relevant building codes Details of the supporting mechanisms are indicative only. Compliance of the supporting mechanisms

Details of the supporting mechanisms are indicative only. Compliance of the supporting mechanism is the responsibility of the designer. Construction detail can vary for wall cladding. The underlay is detailed as a single line for simplicity and is indicative only. Building paper type and method of installation should comply with underlay manufacturers recommendations and NZBC regulations.

		1 20011	
Metrib 750		RESIDENTIAL HO	ORIZONTAL CLADDING
Reference RHMR750	Date 2014	Scale 1:2	Sheet 04 / 23

FLUSH WINDOW SILL



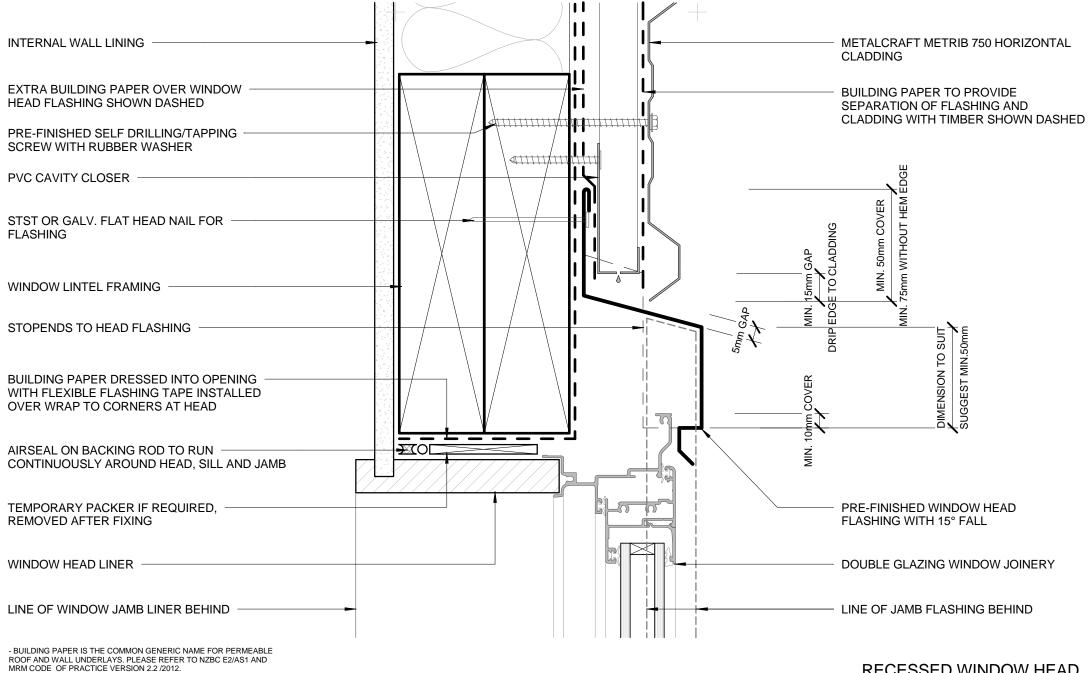
## 

DISCLAIMER: All details are to be used for indicative purposes only and the designer should consult both the MRM code of pratice version 2.2 /2012, E2 and all other relevant building codes Details of the supporting mechanisms are indicative only. Compliance of the supporting mechanisms

Defines of the supporting interlangement and the support of the support of the supporting interlangement of the supporting interlangement is the response of the support of

Metrib 750		RESIDENTIAL HORIZONTAL CLADDING	
Reference RHMR750	Date 2014	Scale 1 : 2	Sheet 05 / 23

FLUSH WINDOW JAMB



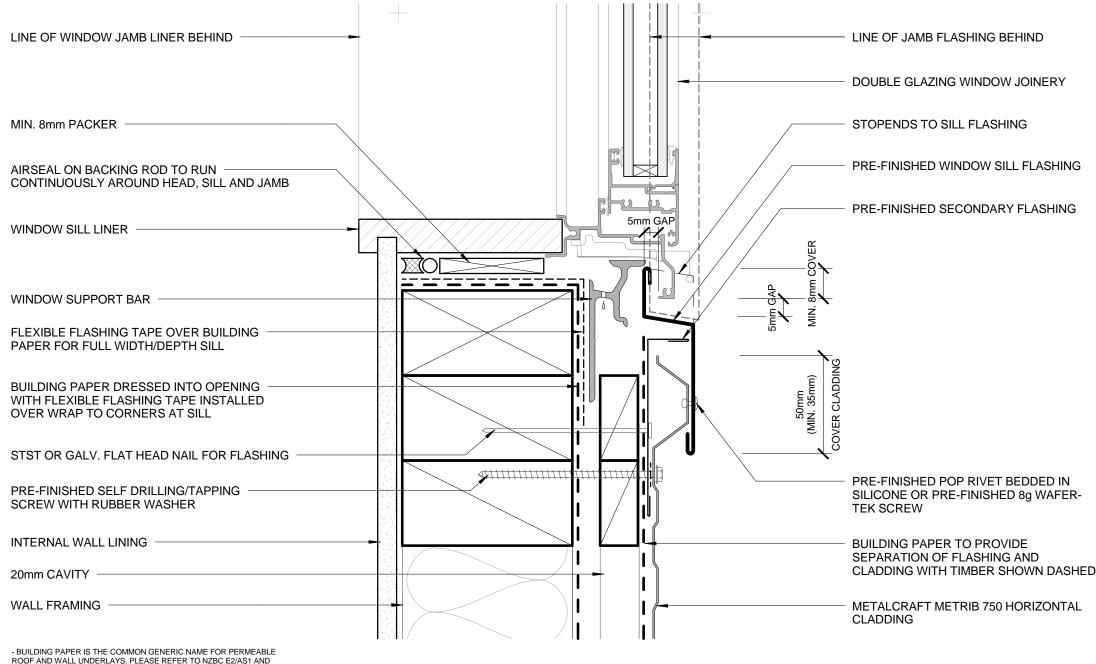
MRM CODE OF PRACTICE VERSION 2.2 /2012.



DISCLAIMER: All details are to be used for indicative purposes only and the designer should consult both the MRM code of pratice version 2.2./2012, E2 and all other relevant building codes Details of the supporting mechanisms are indicative only. Compliance of the supporting mechanisms

is the responsibility of the designer. Construction detail can vary for wall cladding. The underlay is detailed as a single line for simplicity and is indicative only. Building paper type and method of installation should comply with underlay manufacturers recommendations and NZBC regulations.

		INCOLOCED V	
Metrib 750		RESIDENTIAL H	ORIZONTAL CLADDING
Reference RHMR750	Date 2014	Scale 1 : 2	Sheet 06 / 23



MRM CODE OF PRACTICE VERSION 2.2 /2012.

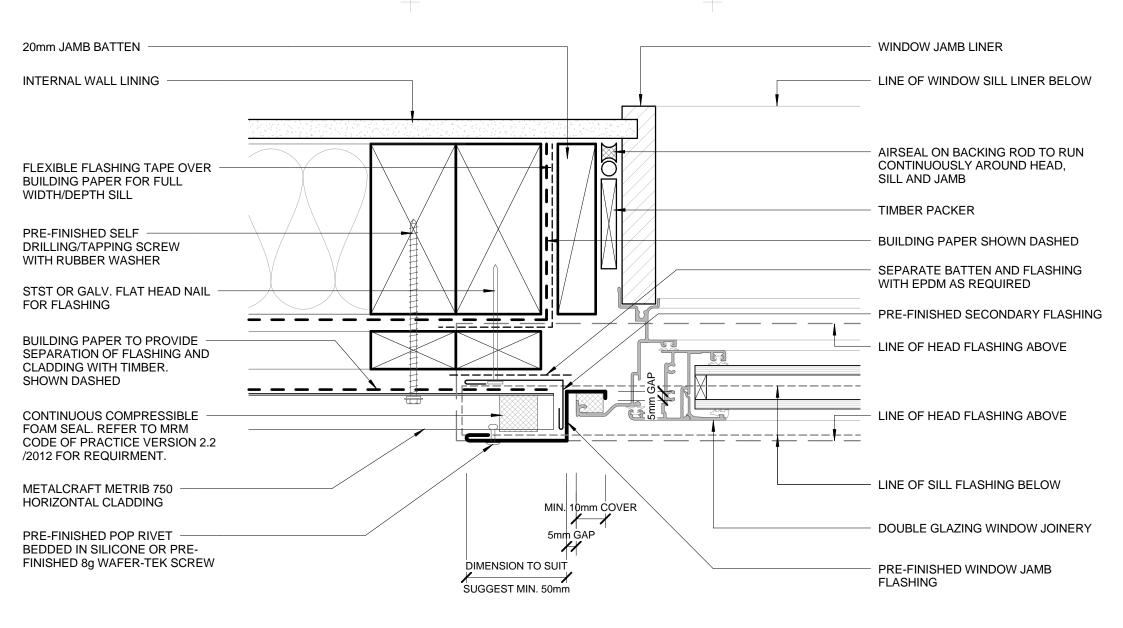


DISCLAIMER: All details are to be used for indicative purposes only and the designer should consult both the MRM code of pratice version 2.2 /2012, E2 and all other relevant building codes

Details of the supporting mechanisms are indicative only. Compliance of the supporting mechanisms is the responsibility of the designer. Construction detail can vary for wall cladding. The underlay is detailed as a single line for simplicity and is indicative only. Building paper type and method of installation should comply with underlay manufacturers recommendations and NZBC regulations.

Metrib 750		RESIDENTIAL H	ORIZONTAL CLADDING
Reference RHMR750	Date 2014	Scale 1 : 2	Sheet 07 / 23

RECESSED WINDOW SILL



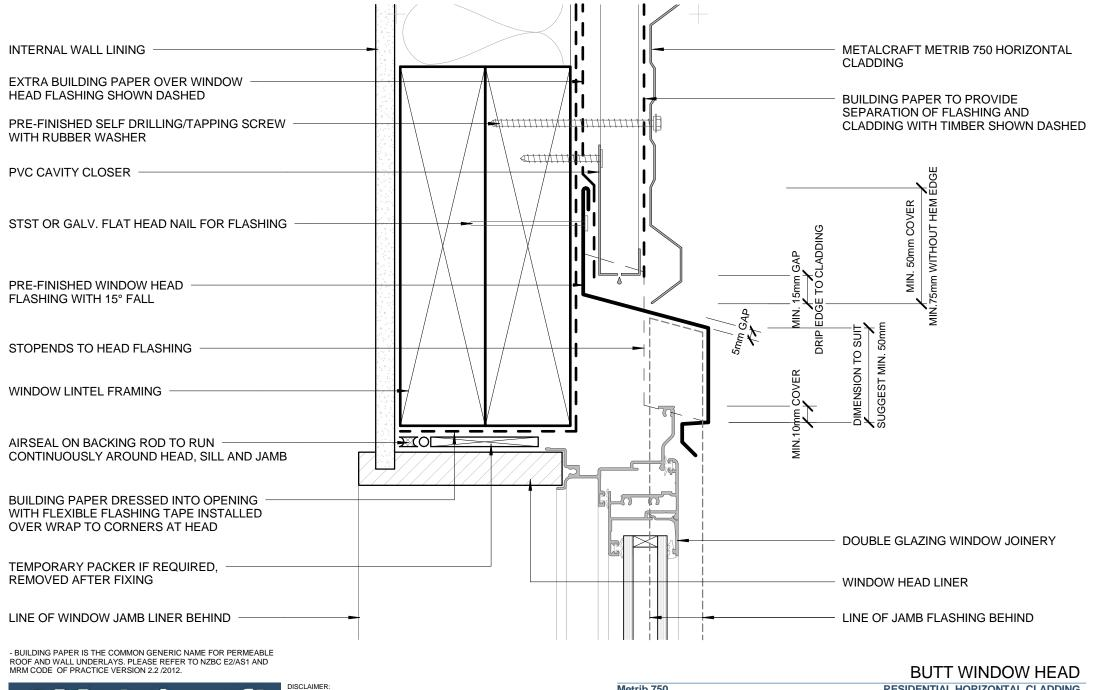
### DISCLAIMER:

All details are to be used for indicative purposes only and the designer should consult both the MRM code of pratice version 2.2 /2012, E2 and all other relevant building codes Details of the supporting mechanisms are indicative only. Compliance of the supporting mechanisms

becals of the supporting mechanisms are motive only. Compliance of the supporting mechanism is the responsibility of the designer. Construction detail can vary for wall cladding. The underlay is detailed as a single line for simplicity and is indicative only. Building paper type and method of installation should comply with underlay manufacturers recommendations and NZBC regulations.

Metrib 750		RESIDENTIAL HORIZONTAL CLADDING		
Reference RHMR750	Date 2014	Scale 1 : 2	Sheet 08 / 23	

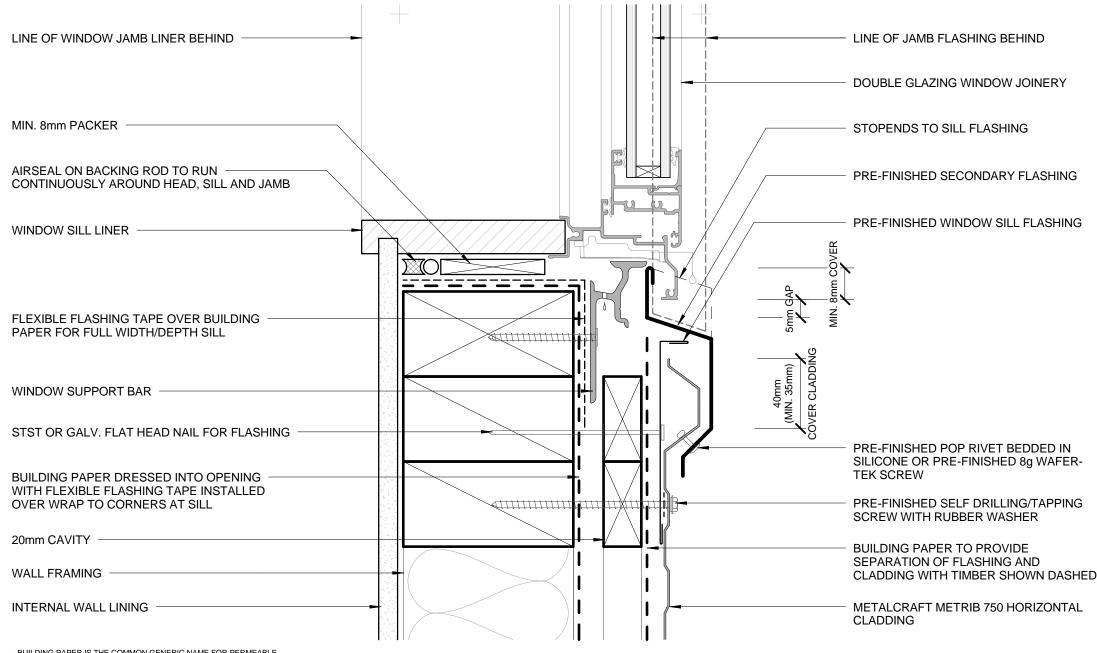
**RECESSED WINDOW JAMB** 



All details are to be used for indicative purposes only and the designer should consult both the MRM code of pratice version 2.2 /2012, E2 and all other relevant building codes Details of the supporting mechanisms are indicative only. Compliance of the supporting mechanisms

Details of the supporting mechanisms are indicative only. Compliance of the supporting mechanism is the responsibility of the designer. Construction detail can vary for wall cladding. The underlay is detailed as a single line for simplicity and is indicative only. Building paper type and method of installation should comply with underlay manufacturers recommendations and NZBC regulations.

Metrib 750		RESIDENTIAL HC	ORIZONTAL CLADDING
Reference RHMR750	Date 2014	Scale 1 : 2	Sheet 09 / 23



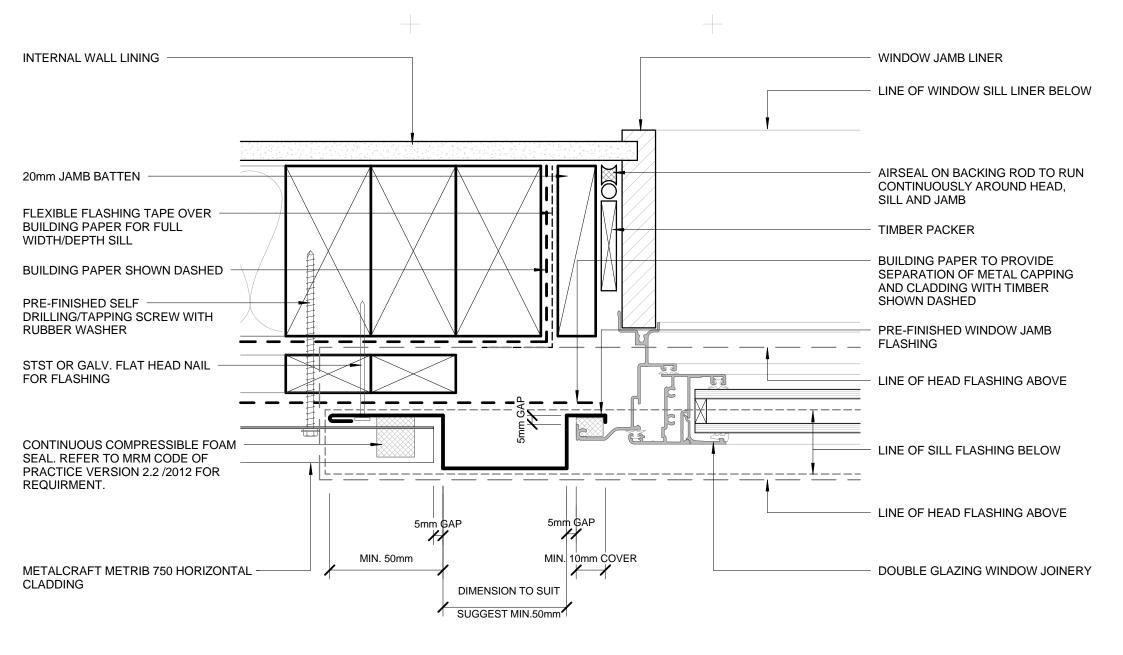


DISCLAIMER: All details are to be used for indicative purposes only and the designer should consult both the MRM code of pratice version 2.2./2012, E2 and all other relevant building codes Details of the supporting mechanisms are indicative only. Compliance of the supporting mechanisms

Details of the supporting mechanisms are indicative only. Compliance of the supporting mechanism is the responsibility of the designer. Construction detail can vary for wall cladding. The underlay is detailed as a single line for simplicity and is indicative only. Building paper type and method of installation should comply with underlay manufacturers recommendations and NZBC regulations.

	2011		
Metrib 750		ORIZONTAL CLADD	ING
Date 2014	Scale 1 : 2	Sheet 10 /	23
	Date 2014	RESIDENTIAL H	RESIDENTIAL HORIZONTAL CLADD

BUTT WINDOW SILL



Motrib 750

- BUILDING PAPER IS THE COMMON GENERIC NAME FOR PERMEABLE ROOF AND WALL UNDERLAYS. PLEASE REFER TO NZBC E2/AS1 AND MRM CODE OF PRACTICE VERSION 2.2 /2012.

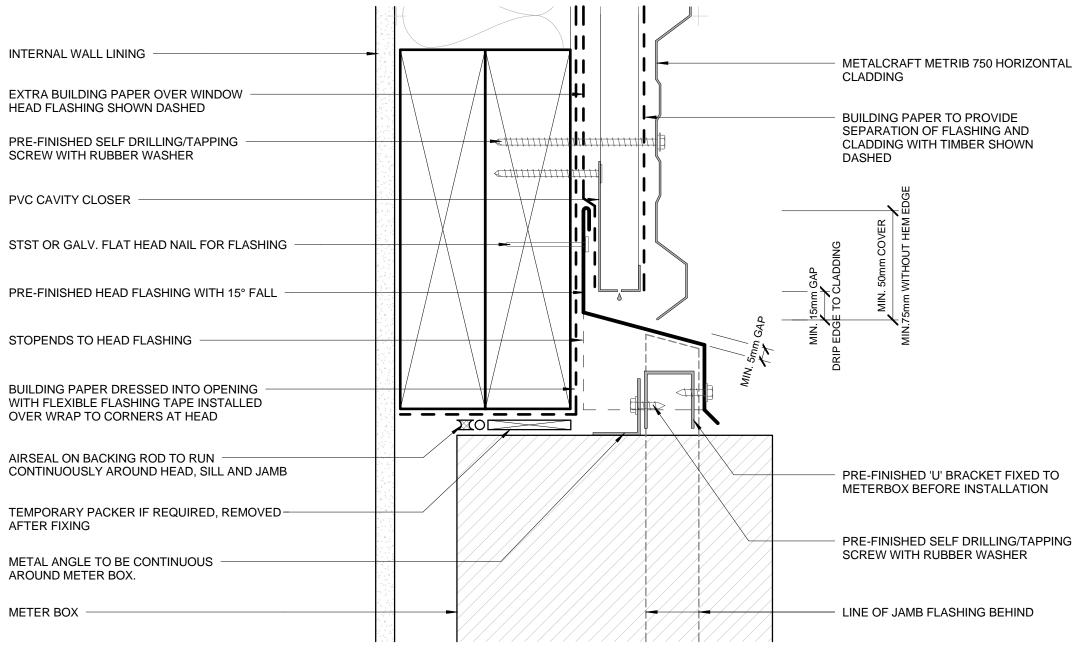
## BUTT WINDOW JAMB



DISCLAIMER: All details are to be used for indicative purposes only and the designer should consult both the MRM code of pratice version 2.2 /2012, E2 and all other relevant building codes Details of the supporting mechanisms are indicative only. Compliance of the supporting mechanisms

Details of the supporting ineclasing and instruction detail can vary for each supporting interfactarian is the response of the support in the underlayed and the support of the underlay is detailed as a single line for simplicity and is indicative only. Building paper type and method of installation should comply with underlay manufacturers recommendations and NZBC regulations.

Metho 750		RESIDENTIALTIC	
Reference RHMR750	Date 2014	Scale 1 : 2	Sheet 11 / 23



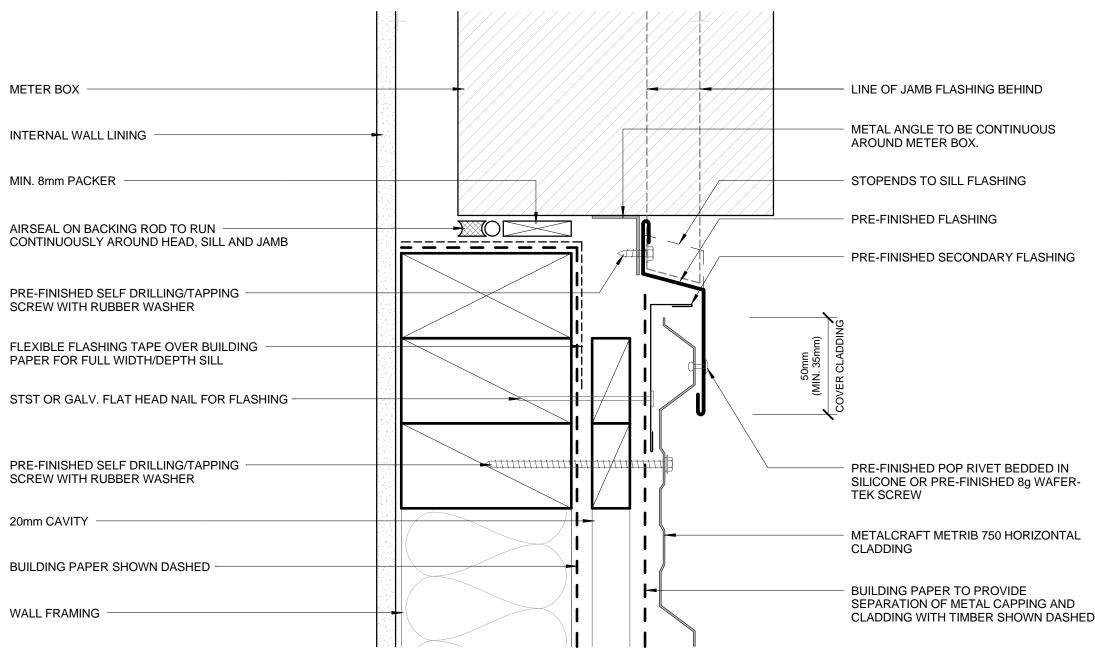
# 

DISCLAIMER: All details are to be used for indicative purposes only and the designer should consult both the MRM code of pratice version 2.2 /2012, E2 and all other relevant building codes Details of the supporting mechanisms are indicative only. Compliance of the supporting mechanisms

Details of the supporting mechanisms are indicative only. Compliance of the supporting mechanisms is the responsibility of the designer. Construction detail can vary for wall cladding. The underlay is detailed as a single line for simplicity and is indicative only. Building paper type and method of installation should comply with underlay manufacturers recommendations and NZBC regulations.

Metrib 750		RESIDENTIAL HORIZONTAL CLADDING		
Reference RHMR750	Date 2014	Scale 1 : 2	Sheet 12/23	

METEDDOV LEAD



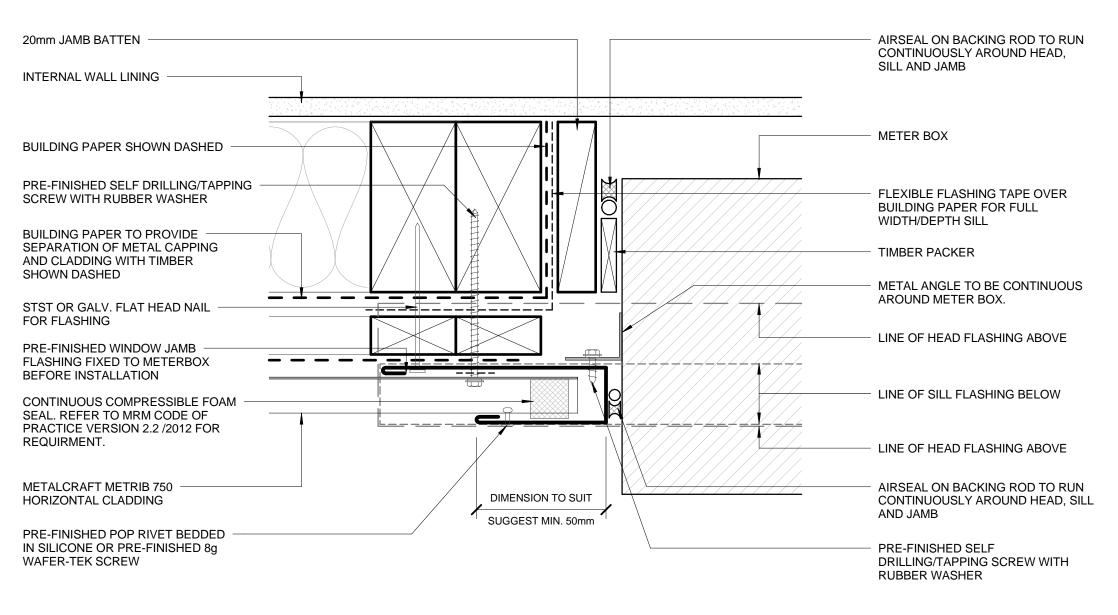


DISCLAIMER: All details are to be used for indicative purposes only and the designer should consult both the MRM code of pratice version 2.2./2012, E2 and all other relevant building codes Details of the supporting mechanisms are indicative only. Compliance of the supporting mechanisms

Details of the supporting mechanisms are indicative only. Compliance of the supporting mechanism is the responsibility of the designer. Construction detail can vary for wall cladding. The underlay is detailed as a single line for simplicity and is indicative only. Building paper type and method of installation should comply with underlay manufacturers recommendations and NZBC regulations.

Metrib 750		RESIDENTIAL HORIZONTAL CLADDING		
Reference RHMR750	Date 2014	Scale 1 : 2	Sheet 13/23	

METEDDOV OILI



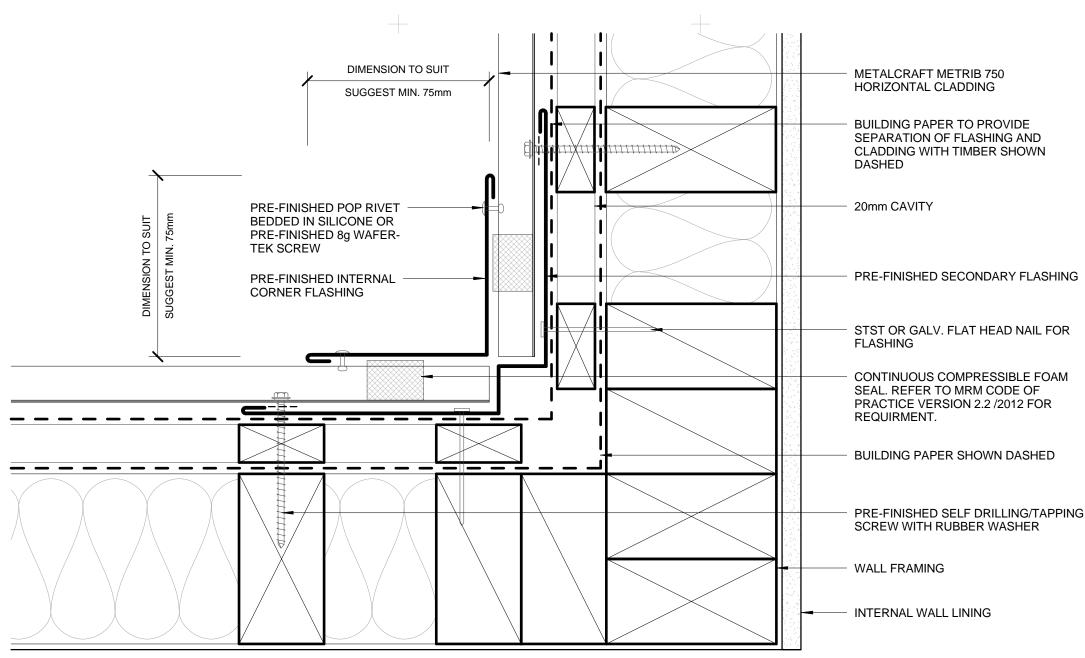
Roofing

# letalcraft

All details are to be used for indicative purposes only and the designer should consult both the MRM code of pratice version 2.2 /2012, E2 and all other relevant building codes Details of the supporting mechanisms are indicative only. Compliance of the supporting mechanisms is the responsibility of the designer. Construction detail can vary for wall cladding. The underlay is detailed as a single line for simplicity and is indicative only. Building paper type and method of installation should comply with underlay manufacturers recommendations and NZBC regulations.

Metrib 750		RESIDENTIAL HORIZONTAL CLADDING		
Reference RHMR750	Date 2014	Scale 1:2	Sheet 14/23	

METERBOX JAMB



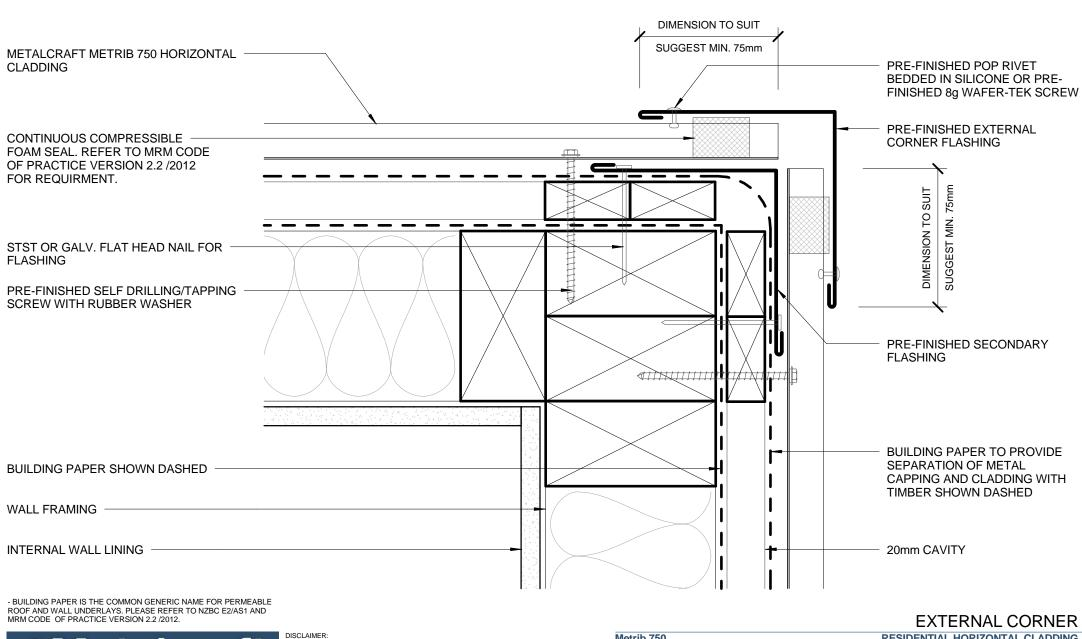


DISCLAIMER: All details are to be used for indicative purposes only and the designer should consult both the MRM code of pratice version 2.2 /2012, E2 and all other relevant building codes Details of the supporting mechanisms are indicative only. Compliance of the supporting mechanisms

Details of the supporting mechanisms are indicative only. Compliance of the supporting mechanism is the responsibility of the designer. Construction detail can vary for wall cladding. The underlay is detailed as a single line for simplicity and is indicative only. Building paper type and method of installation should comply with underlay manufacturers recommendations and NZBC regulations.

Metrib 750		RESIDENTIAL HORIZONTAL CLADDING		
Reference RHMR750	Date 2014	Scale 1 : 2	Sheet 15 / 23	

INTERNAL CORNER

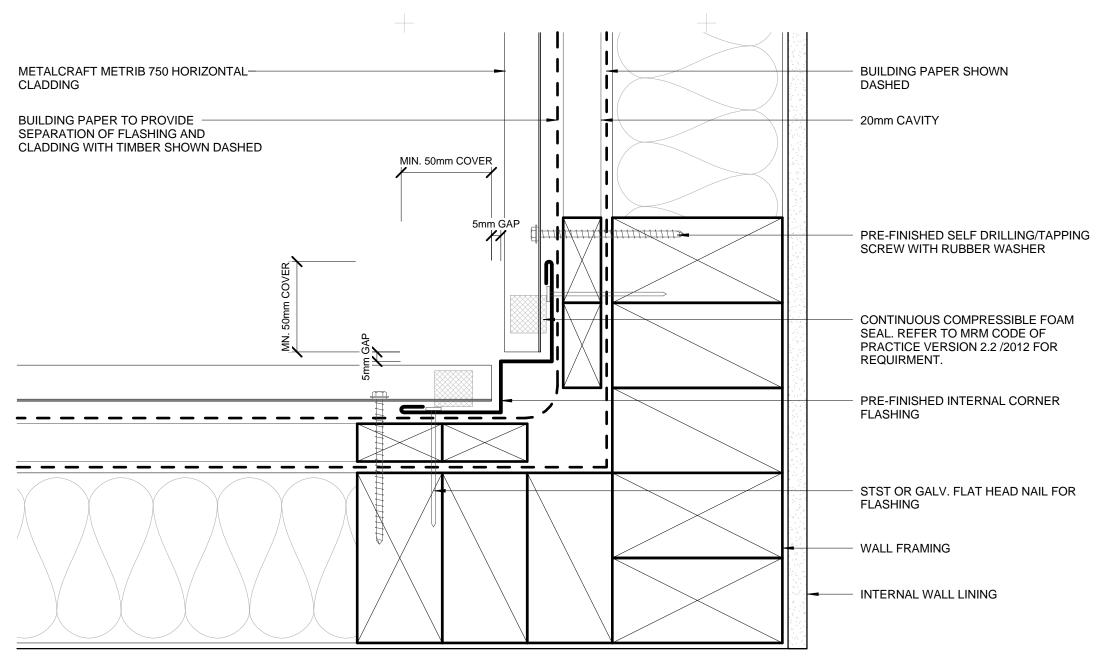




All details are to be used for indicative purposes only and the designer should consult both the MRM code of pratice version 2.2 /2012, E2 and all other relevant building codes Details of the supporting mechanisms are indicative only. Compliance of the supporting mechanisms is the responsibility of the designer. Construction detail can vary for wall cladding. The underlay is

Details of the supporting mechanisms are indicative only. Compliance of the supporting mechanisms is the responsibility of the designer. Construction detail can vary for wall cladding. The underlay is detailed as a single line for simplicity and is indicative only. Building paper type and method of installation should comply with underlay manufacturers recommendations and NZBC regulations.

Metrib 750		RESIDENTIAL HORIZONTAL CLADDING		
Reference RHMR750	Date 2014	Scale 1:2	Sheet 16 / 23	



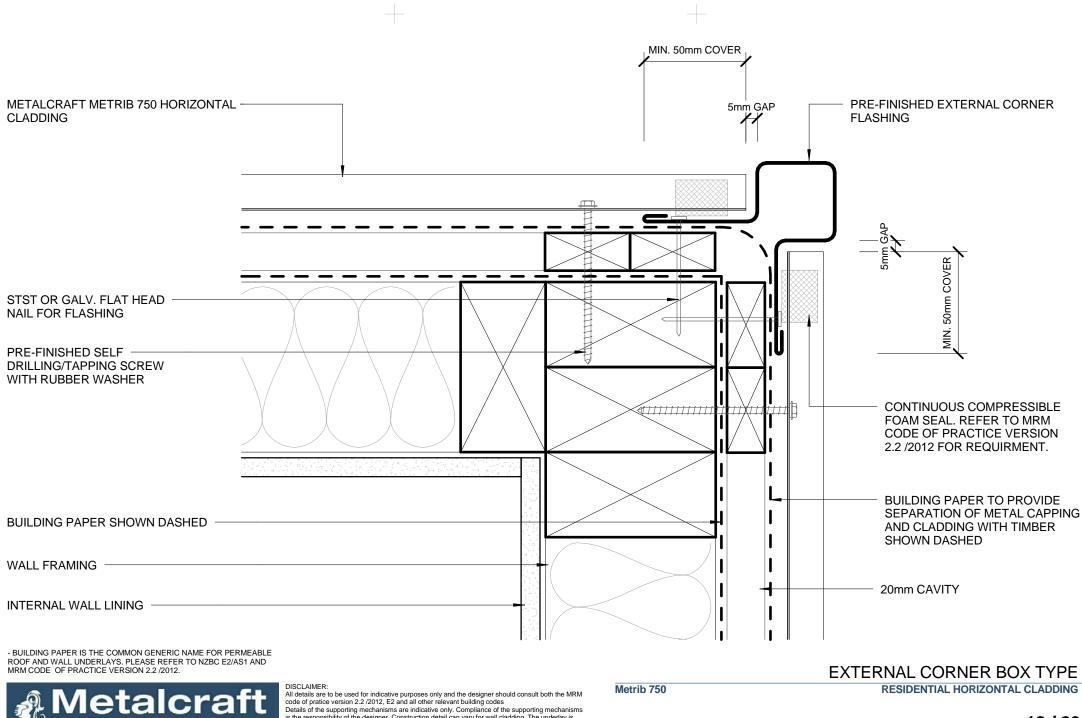


DISCLAIMER: All details are to be used for indicative purposes only and the designer should consult both the MRM code of pratice version 2.2 /2012, E2 and all other relevant building codes Details of the supporting mechanisms are indicative only. Compliance of the supporting mechanisms is the responsibility of the designer. Construction detail can vary for wall cladding. The underlay is

detailed as a single line for simplicity and is indicative only. Building paper type and method of installation should comply with underlay manufacturers recommendations and NZBC regulations.

Metrib 750		RESIDENTIAL HC	RIZONTAL CLADDING
Reference RHMR750	Date 2014	Scale 1:2	Sheet 17/23

INTERNAL CORNER BOX TYPE

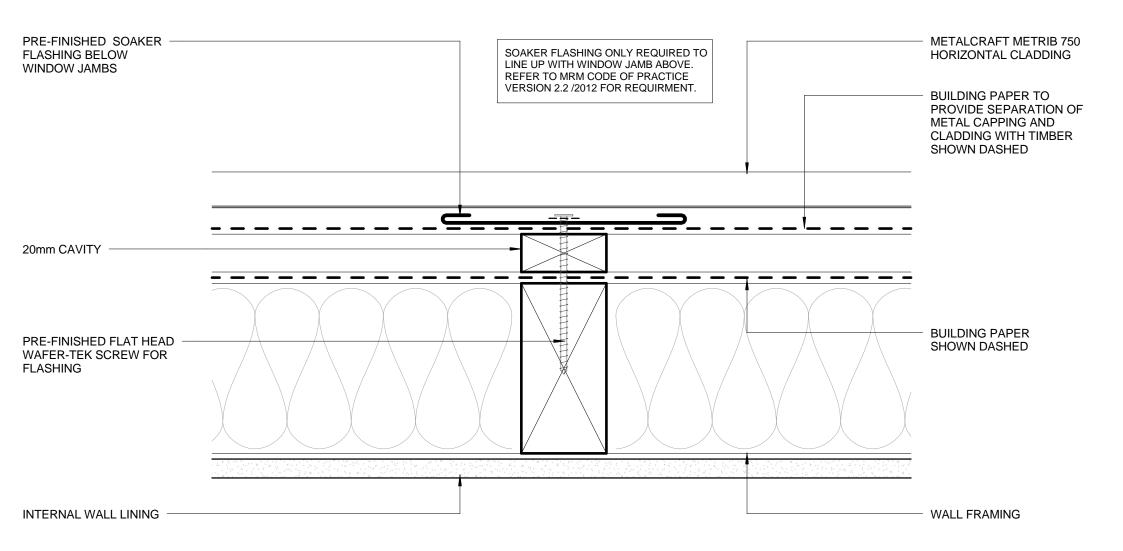


Refe

is the responsibility of the designer. Construction detail can vary for wall cladding. The underlay is detailed as a single line for simplicity and is indicative only. Building paper type and method of installation should comply with underlay manufacturers recommendations and NZBC regulations.

Roofing

erence	RHMR750	Date 2014	Scale 1:2	Sheet	18/23



Matulh 750

- BUILDING PAPER IS THE COMMON GENERIC NAME FOR PERMEABLE ROOF AND WALL UNDERLAYS. PLEASE REFER TO NZBC E2/AS1 AND MRM CODE OF PRACTICE VERSION 2.2 /2012.

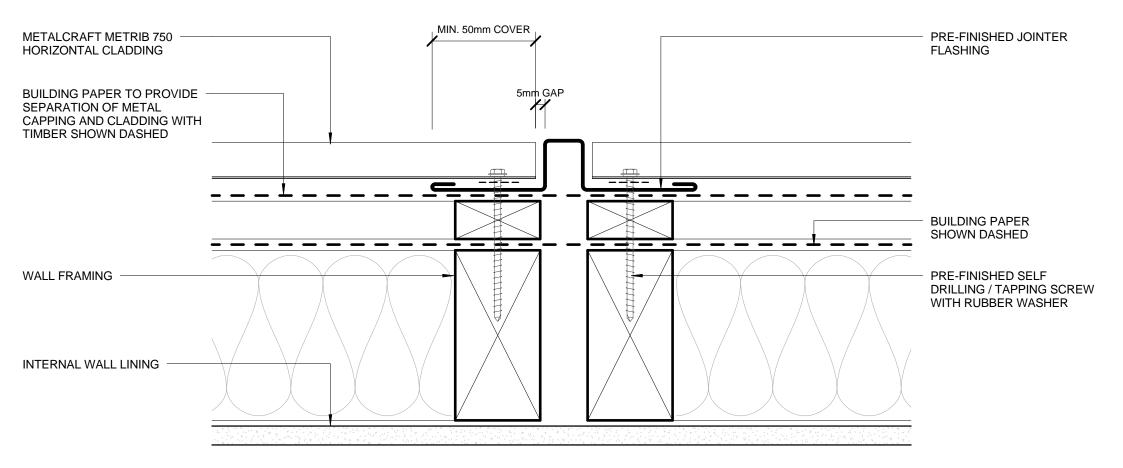
### SOAKER FLASHING



DISCLAIMER: All details are to be used for indicative purposes only and the designer should consult both the MRM code of pratice version 2.2 /2012, E2 and all other relevant building codes Details of the supporting mechanisms are indicative only. Compliance of the supporting mechanisms is the responsibility of the designer. Construction detail can vary for wall cladding. The underlay is

detailed as a single line for simplicity and is indicative only. Building paper type and method of installation should comply with underlay manufacturers recommendations and NZBC regulations.

Metrid 750		RESIDENTIAL HORIZONTAL GLADI	
Reference RHMR750	Date 2014	Scale 1 : 2	Sheet 19/23

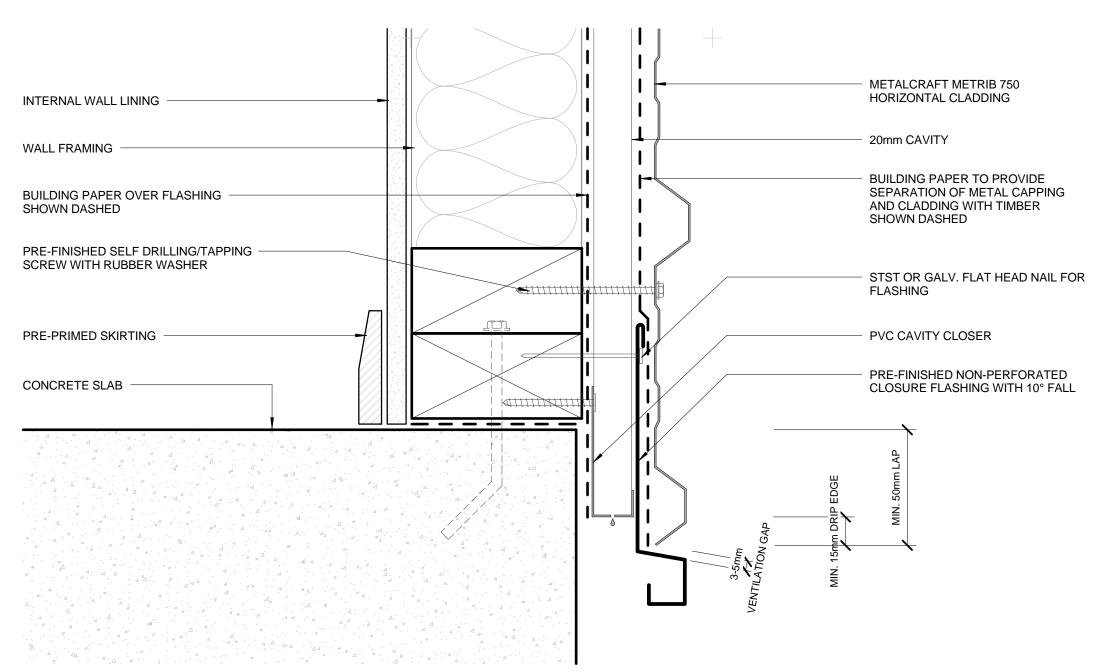




DISCLAIMER: All details are to be used for indicative purposes only and the designer should consult both the MRM code of pratice version 2.2 /2012, E2 and all other relevant building codes Details of the supporting mechanisms are indicative only. Compliance of the supporting mechanisms is the responsibility of the designer. Construction detail can vary for wall cladding. The underlay is

detailed as a single line for simplicity and is indicative only. Building paper type and method of installation should comply with underlay manufacturers recommendations and NZBC regulations.

	VERTIC	AL BUTT JOINT
	RESIDENTIAL HORIZONTAL CLAD	
Date 2014	Scale 1:2	Sheet 20 / 23
	Date 2014	RESIDENTIAL H



Metrib 750

### - BUILDING PAPER IS THE COMMON GENERIC NAME FOR PERMEABLE ROOF AND WALL UNDERLAYS. PLEASE REFER TO NZBC E2/AS1 AND MRM CODE OF PRACTICE VERSION 2.2 /2012.

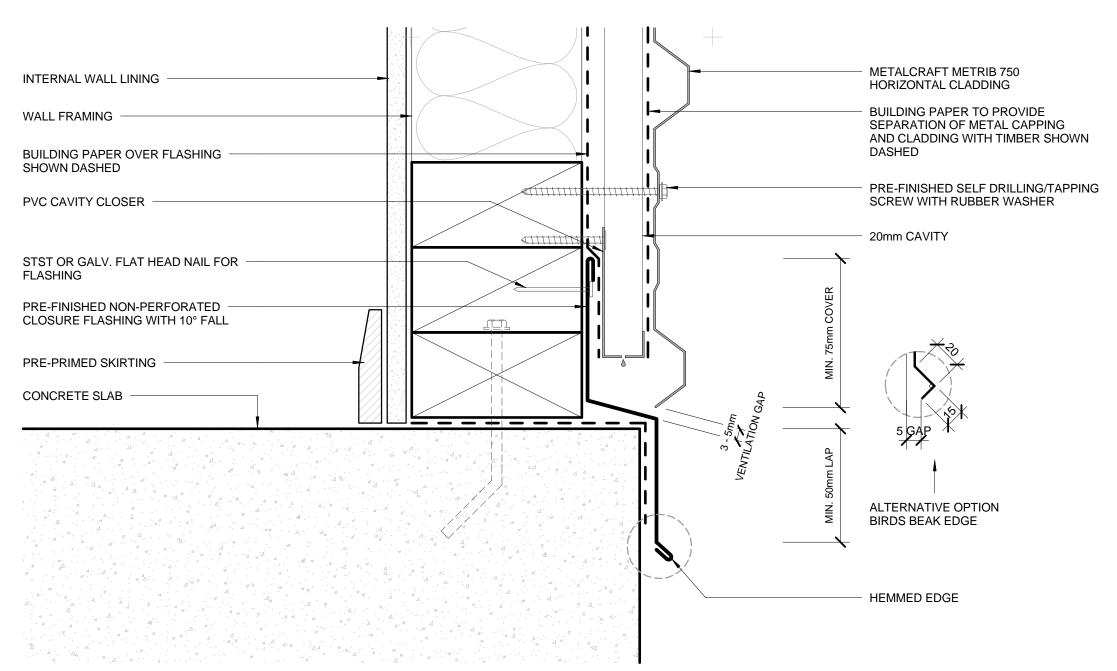


DISCLAIMER: All details are to be used for indicative purposes only and the designer should consult both the MRM code of pratice version 2.2 /2012, E2 and all other relevant building codes Details of the supporting mechanisms are indicative only. Compliance of the supporting mechanisms is the responsibility of the designer. Construction detail can vary for wall cladding. The underlay is

detailed as a single line for simplicity and is indicative only. Building paper type and method of installation should comply with underlay manufacturers recommendations and NZBC regulations.

## BOTTOM OF CLADDING (FLUSH) **RESIDENTIAL HORIZONTAL CLADDING**

Reference RHMR750	Date 2014	Scale 1 : 2	Sheet 21 / 23

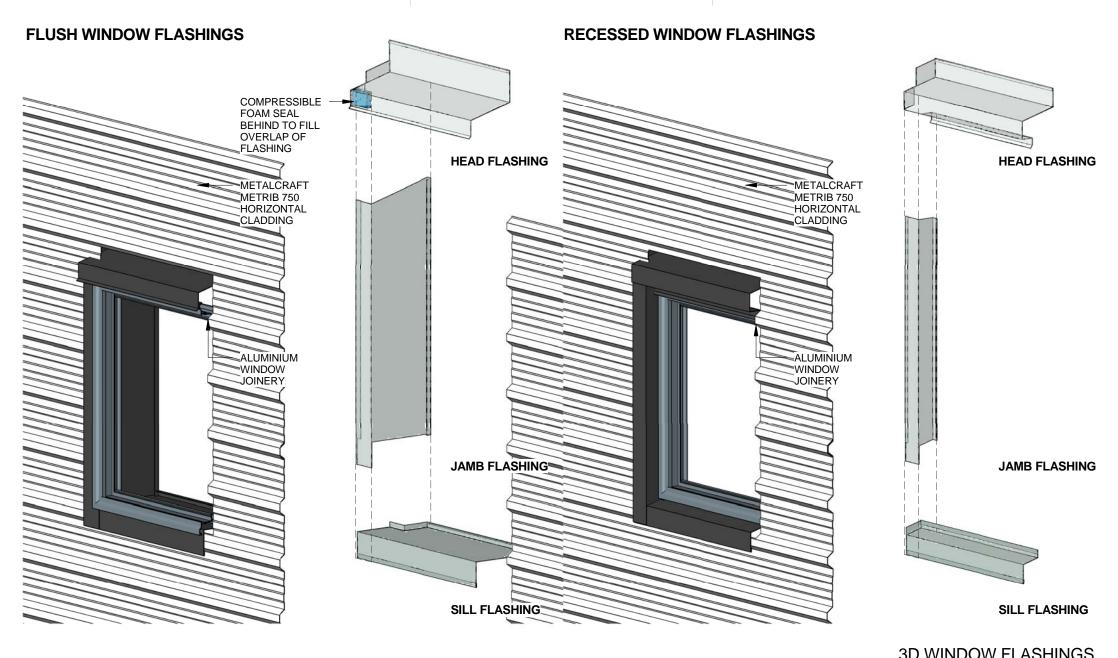




DISCLAIMER: All details are to be used for indicative purposes only and the designer should consult both the MRM code of pratice version 2.2 /2012, E2 and all other relevant building codes Details of the supporting mechanisms are indicative only. Compliance of the supporting mechanisms is the responsibility of the designer. Construction detail can vary for wall cladding. The underlay is detailed as a single line for simplicity and is indicative only. Building paper type and method of installation should comply with underlay manufacturers recommendations and NZBC regulations.

	BUTTON		G (RECESSED)
Metrib 750		RESIDENTIAL HO	DRIZONTAL CLADDING
Reference RHMR750	Date 2014	Scale 1 : 2	Sheet 22/23

POTTOM OF CLADDING (DECESSED)





DISCLAIMER: All details are to be used for indicative purposes only and the designer should consult both the MRM code of pratice version 2.2 /2012, E2 and all other relevant building codes Details of the supporting mechanisms are indicative only. Compliance of the supporting mechanisms is the responsibility of the designer. Construction detail can vary for wall cladding. The underlay is detailed as a single line for simplicity and is indicative only. Building paper type and method of installation should comply with underlay manufacturers recommendations and NZBC regulations.

Metrib 750		RESIDENTIAL	HORIZONTAL CLADDING		
Reference RHMR750	Date 2014	Scale	Sheet 23/23		