Metcom 930

COMMERCIAL HORIZONTAL CLADDING

DETAIL LIST

- 00 / 23
 COVER SHEET

 01 / 23
 PARAPET AND BALUSTRADE CAPPING

 02 / 23
 SOFFIT

 03 / 23
 FLUSH WINDOW HEAD

 04 / 23
 FLUSH WINDOW SILL

 05 / 23
 FLUSH WINDOW JAMB

 06 / 23
 RECESSED WINDOW HEAD
- 06 / 23 RECESSED WINDOW HEAD 07 / 23 RECESSED WINDOW SILL
- 08/23 RECESSED WINDOW JAMB
- 09/23 BUTT WINDOW HEAD
- 10/23 BUTT WINDOW SILL
- 11 / 23 BUTT WINDOW JAMB
- 12/23 METERBOX HEAD
- 13 / 23 METERBOX SILL
- 14 / 23 METERBOX JAMB
- 15/23 INTERNAL CORNER
- 16/23 EXTERNAL CORNER
- 17/23 INTERNAL CORNER BOX TYPE
- 18/23 EXTERNAL CORNER BOX TYPE
- 19/23 SOAKER FLASHING

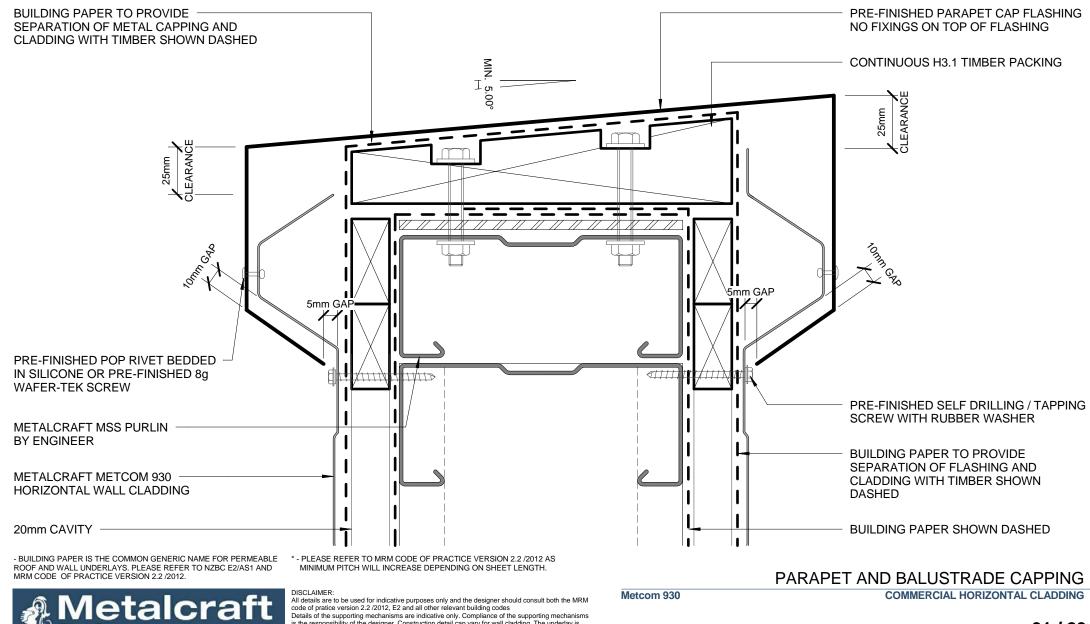
CHMCM930

- 20 / 23 VERTICAL BUTT JOINT
- 21 / 23 BOTTOM OF CLADDING (FLUSH)
- 22 / 23 BOTTOM OF CLADDING (RECESSED)
- 23 / 23 3D WINDOW FLASHINGS

0800 ROOFNZ (0800 766 369) www.metalcraftroofing.co.nz

Architectural / Specification Enquiries Ph: 09 274 0408 Mobile: 027 603 1096 Email: Frances.charles@unitedindustries.co.nz

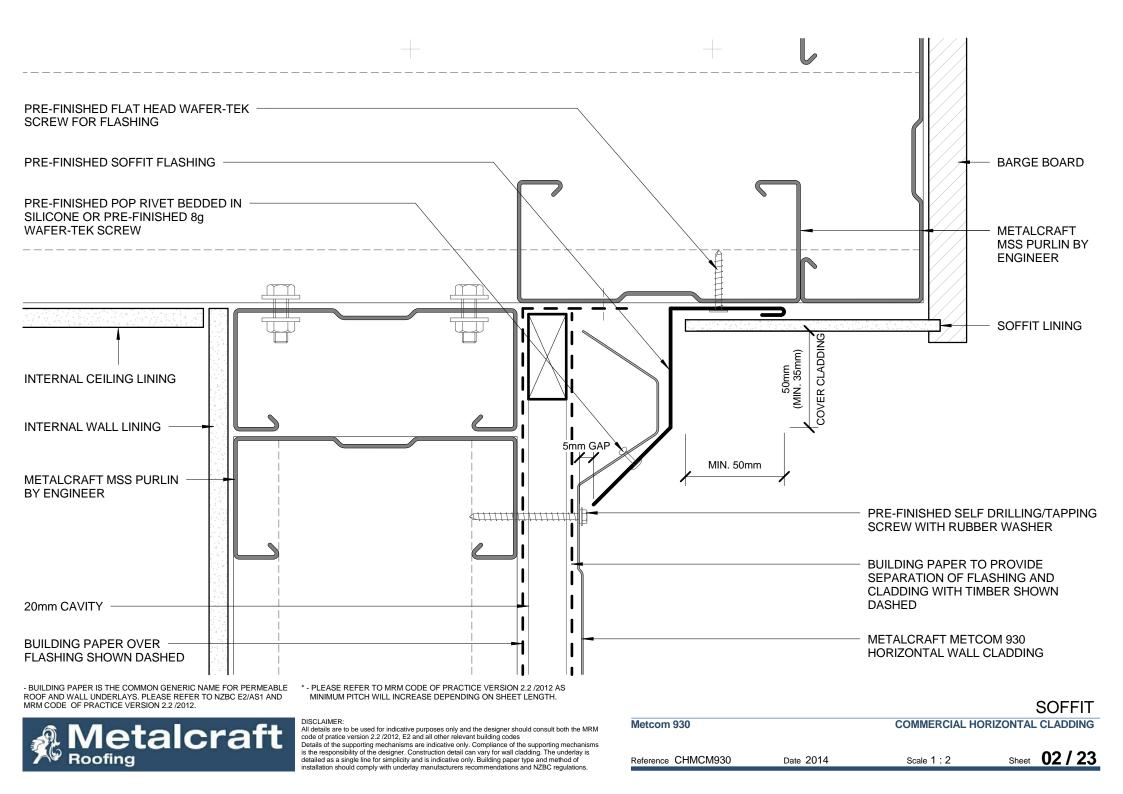


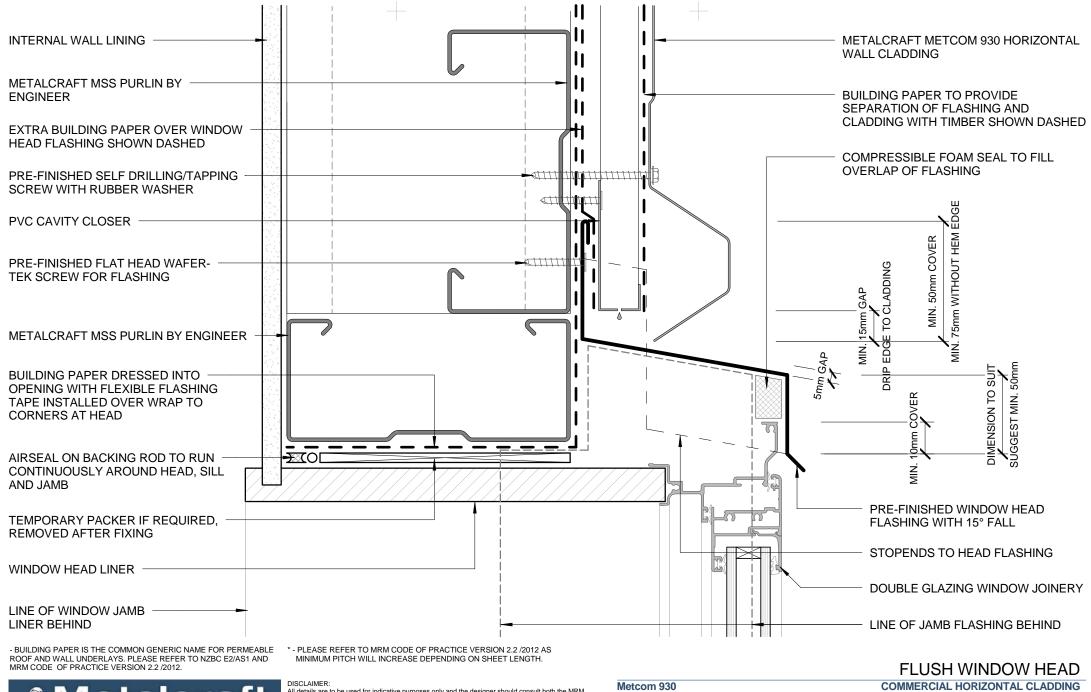


is the responsibility of the designer. Construction detail can vary for wall cladding. The underlay is detailed as a single line for simplicity and is indicative only. Building paper type and method of installation should comply with underlay manufacturers recommendations and NZBC regulations

Roofing

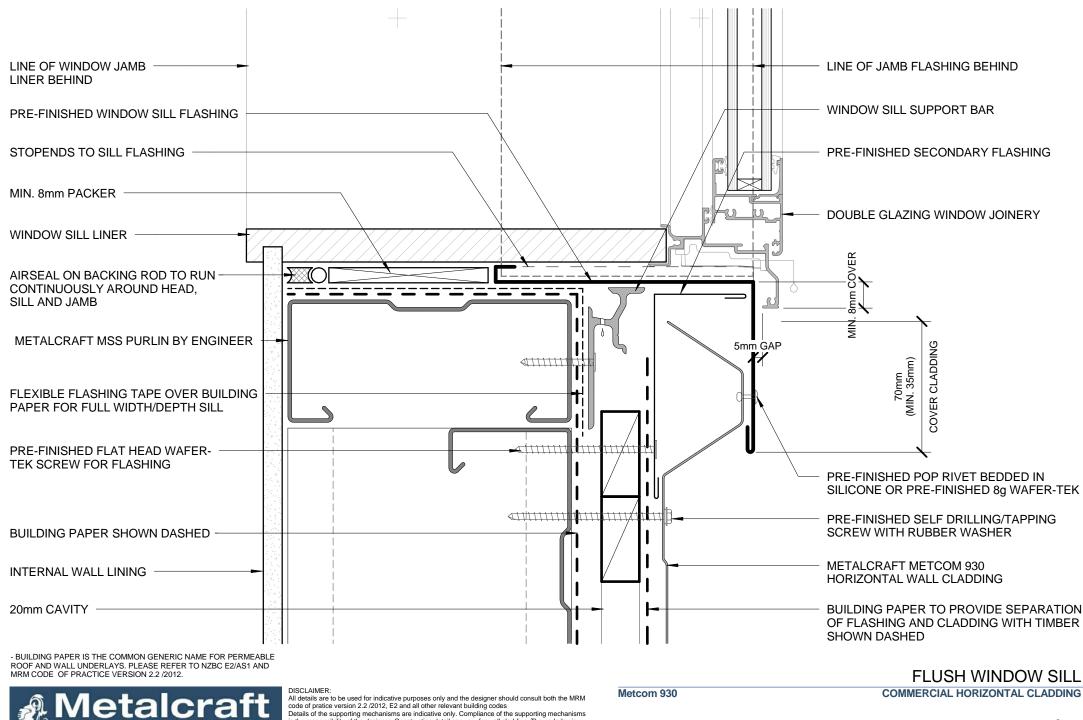
Reference CHMCM930	Date 2014	Scale 1 : 2	Sheet 01 / 23





All details are to be used for indicative purposes only and the designer should consult both the MRM code of pratice version 2.2/2012, E2 and all other relevant building codes Details of the supporting mechanisms are indicative only. Compliance of the supporting mechanisms is the responsibility of the designer. Construction detail can vary for wall cladding. The underlay is detailed as a single line for simplicity and is indicative only. Building paper type and method of installation should comply with underlay manufacturers recommendations and NZEC regulations.

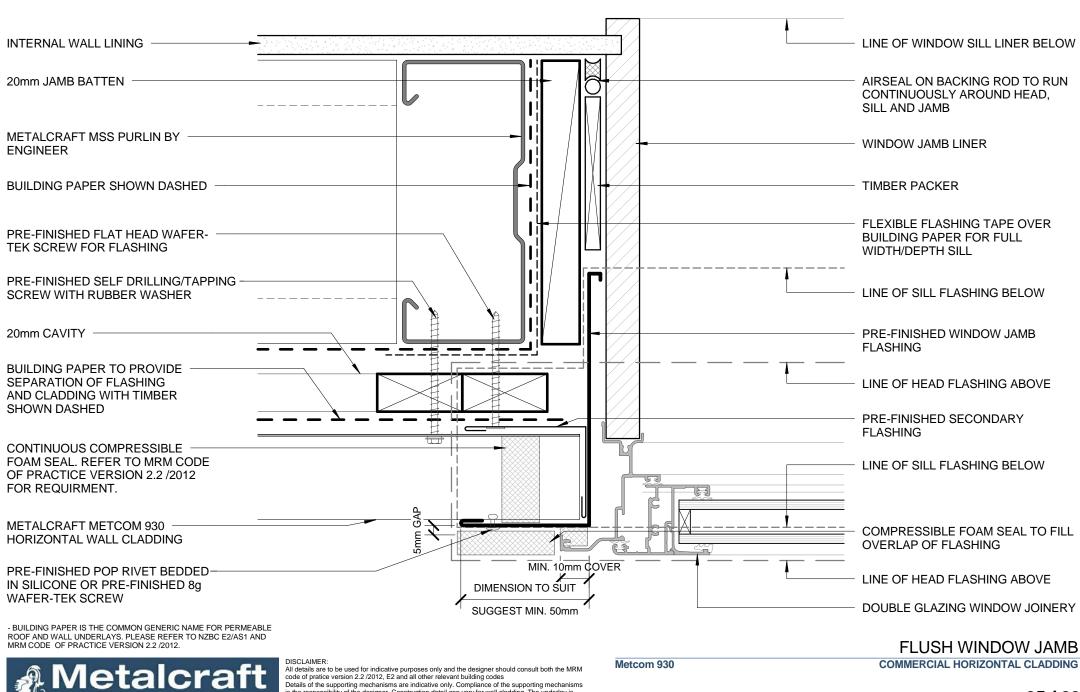
Metcom 930		COMMERCIAL HO	DRIZONTAL CLADDING
Reference CHMCM930	Date 2014	Scale 1 : 2	Sheet 03 / 23



code of pratice version 2.2.2012, E2 and all other relevant building codes Details of the supporting mechanisms are indicative only. Compliance of the supporting mechanisms is the responsibility of the designer. Construction detail can vary for wall cladding. The underlay is detailed as a single line for simplicity and is indicative only. Building paper type and method of installation should comply with underlay manufacturers recommendations and NZBC regulations.

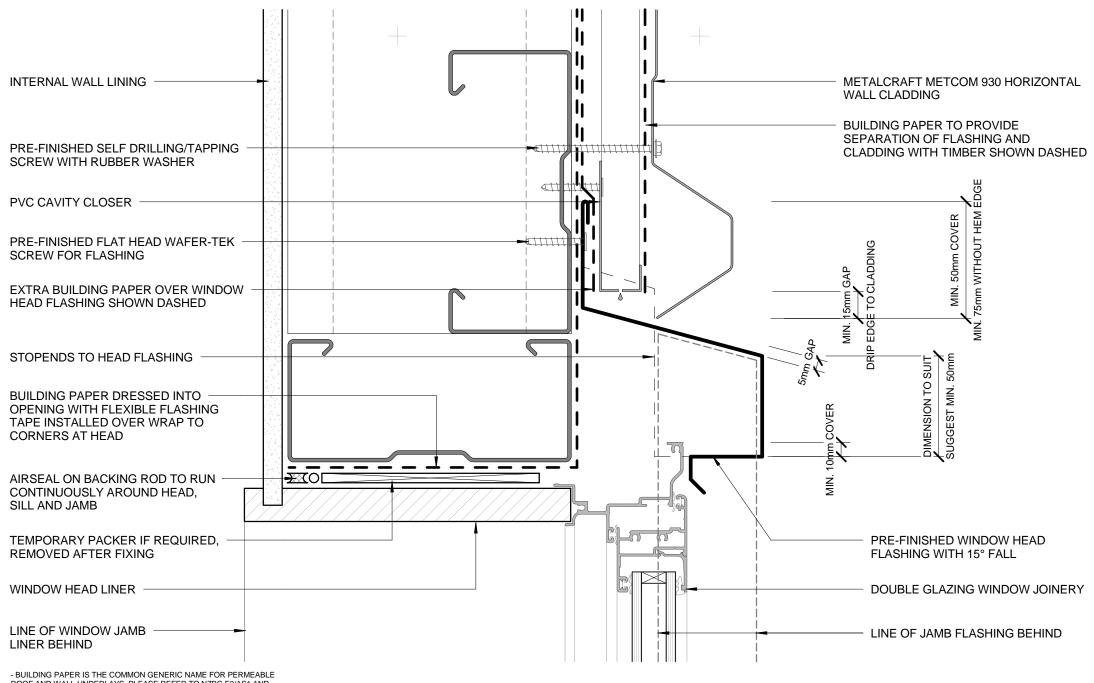
oofing

Reference CHMCM930	Date 2014	Scale 1 : 2	Sheet 04 / 23



code of pratice version 2.2 /2012, E2 and all other relevant building codes Details of the supporting mechanisms are indicative only. Compliance of the supporting mechanisms is the responsibility of the designer. Construction detail can vary for wall cladding. The underlay is detailed as a single line for simplicity and is indicative only. Building paper type and method of installation should comply with underlay manufacturers recommendations and NZBC regulations

Metcom 950		COMMERCIAL HORIZONTAL CLADE	
Reference CHMCM930	Date 2014	Scale 1 : 2	Sheet 05 / 23



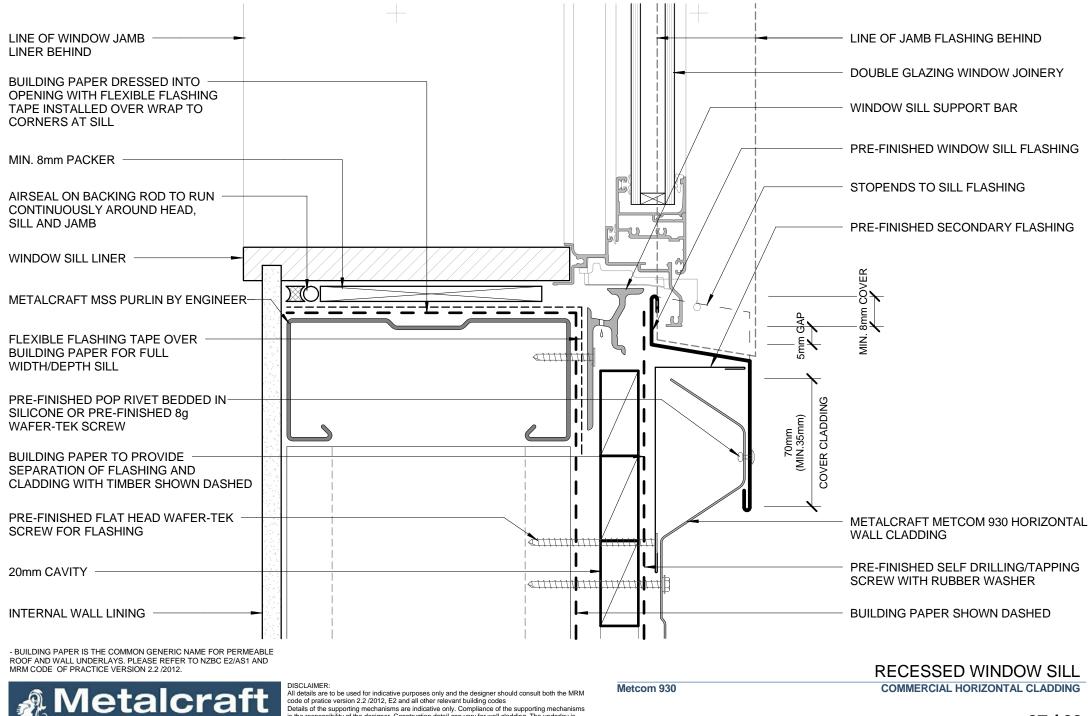
ROOF AND WALL UNDERLAYS. PLEASE REFER TO NZBC E2/AS1 AND MRM CODE OF PRACTICE VERSION 2.2 /2012.



DISCLAIMER: All details are to be used for indicative purposes only and the designer should consult both the MRM code of pratice version 2.2 /2012, E2 and all other relevant building codes

Details of the supporting mechanisms are indicative only. Compliance of the supporting mechanisms is the responsibility of the designer. Construction detail can vary for wall cladding. The underlay is detailed as a single line for simplicity and is indicative only. Building paper type and method of installation should comply with underlay manufacturers recommendations and NZBC regulations.

		RECESSED V	
Metcom 930		COMMERCIAL HORIZONTAL CLADDING	
Reference CHMCM930	Date 2014	Scale 1 : 2	Sheet 06 / 23

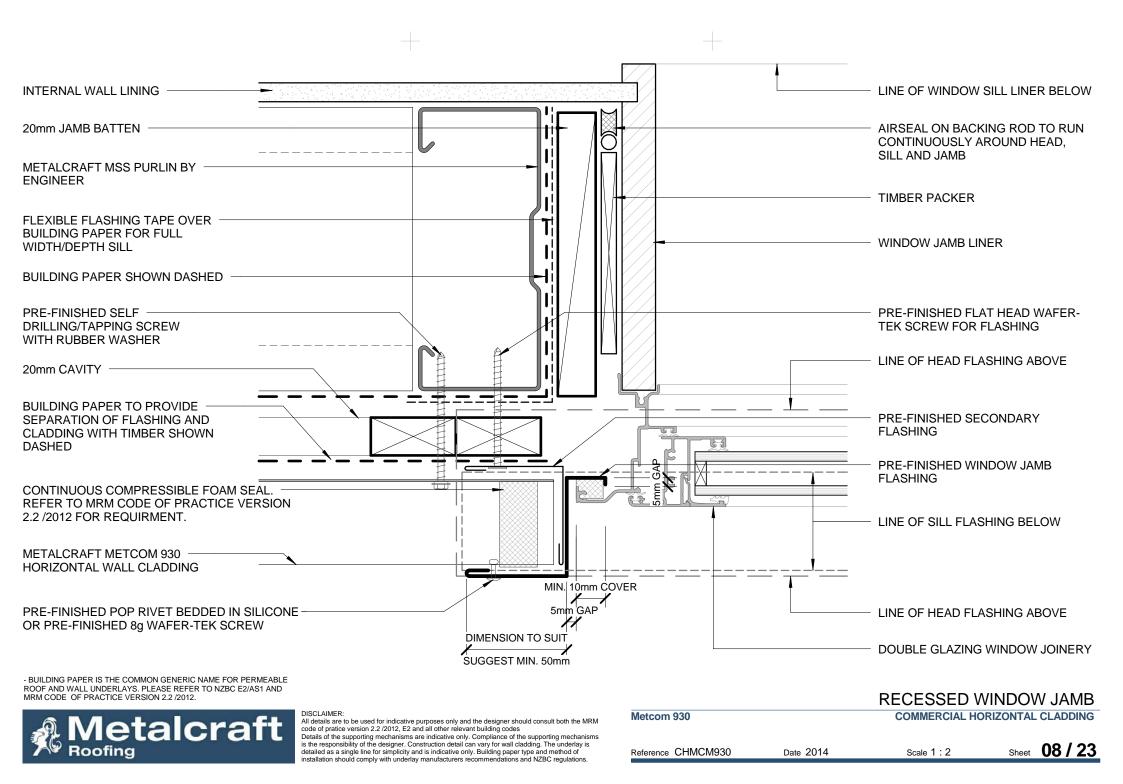


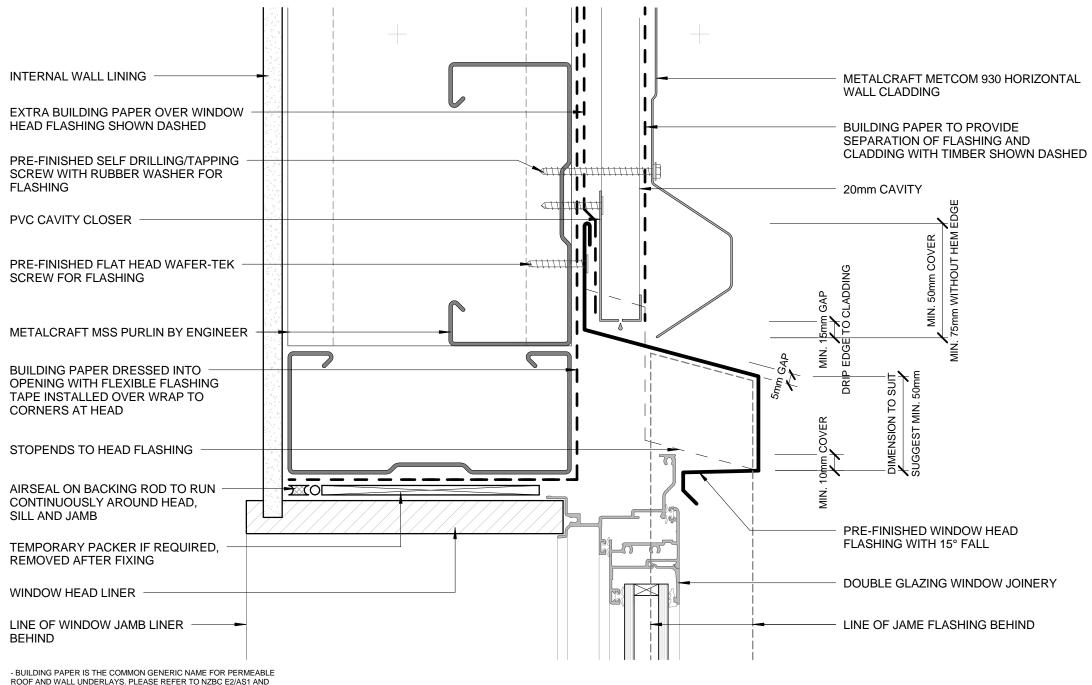
Details of the supporting mechanisms are indicative only. Compliance of the supporting mechanism is the responsibility of the designer. Construction detail can vary for wall cladding. The underlay is detailed as a single line for simplicity and is indicative only. Building paper type and method of installation should comply with underlay manufacturers recommendations and NZBC regulations.

Roofina

Reference CHMCM930 Date 2014 Scale 1 : 2

Sheet 07 / 23





ROOF AND WALL UNDERLAYS. PLEASE REFER TO NZBC E2/ MRM CODE OF PRACTICE VERSION 2.2 /2012.

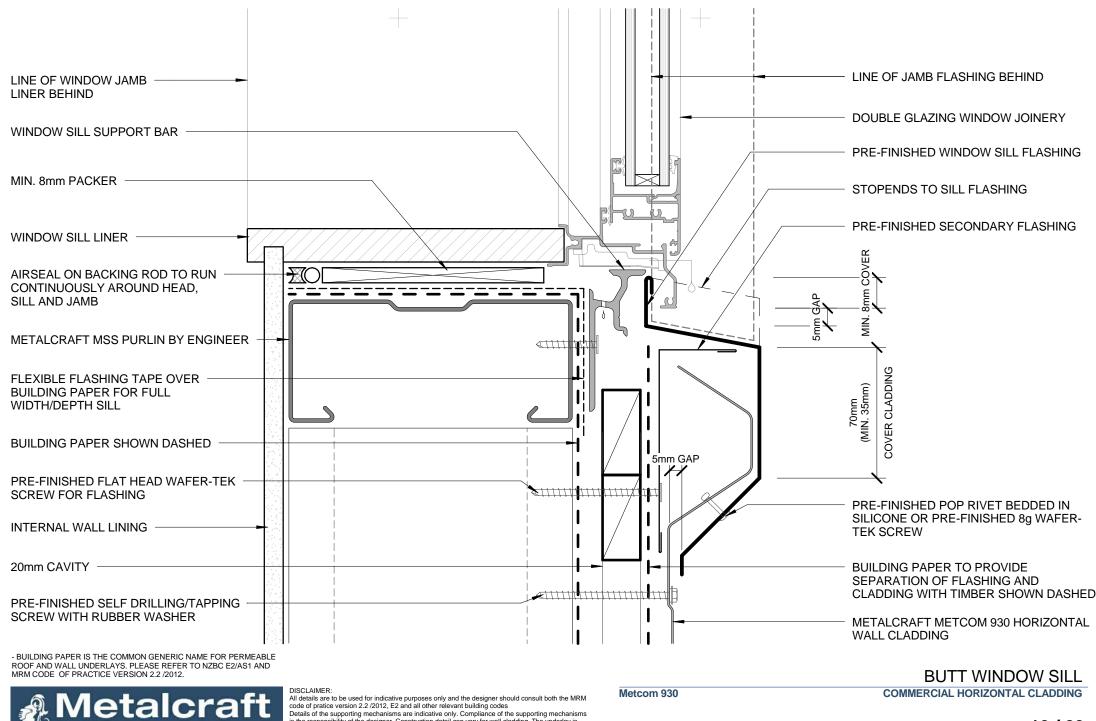


DISCLAIMER: All details are to be used for indicative purposes only and the designer should consult both the MRM code of pratice version 2.2 /2012, E2 and all other relevant building codes

Details of the supporting mechanisms are indicative only. Compliance of the supporting mechanisms is the responsibility of the designer. Construction detail can vary for wall cladding. The underlay is detailed as a single line for simplicity and is indicative only. Building paper type and method of installation should comply with underlay manufacturers recommendations and NZBC regulations.

Metcom 930		COMMERCIAL HORIZONTAL CLADDING	
Reference CHMCM930	Date 2014	Scale 1 : 2	Sheet 09/23

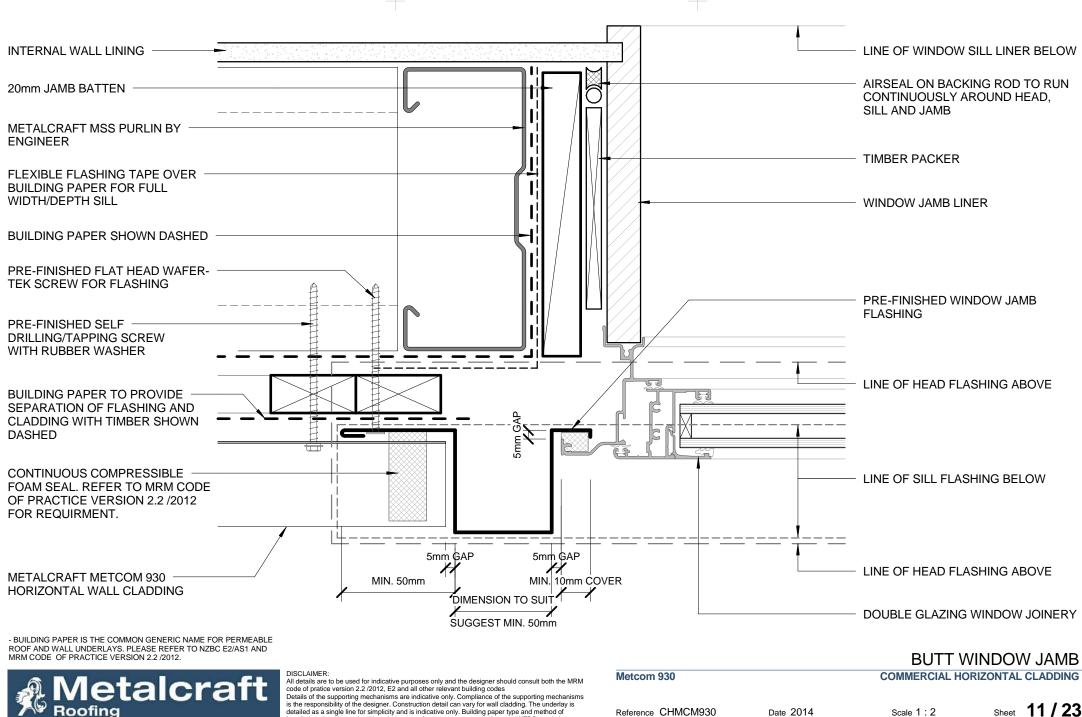
BUTT WINDOW HEAD



code of pratice version 2.2 /2012, E2 and all other relevant building codes Details of the supporting mechanisms are indicative only. Compliance of the supporting mechanisms is the responsibility of the designer. Construction detail can vary for wall cladding. The underlay is detailed as a single line for simplicity and is indicative only. Building paper type and method of installation should comply with underlay manufacturers recommendations and NZBC regulations.

Roofing

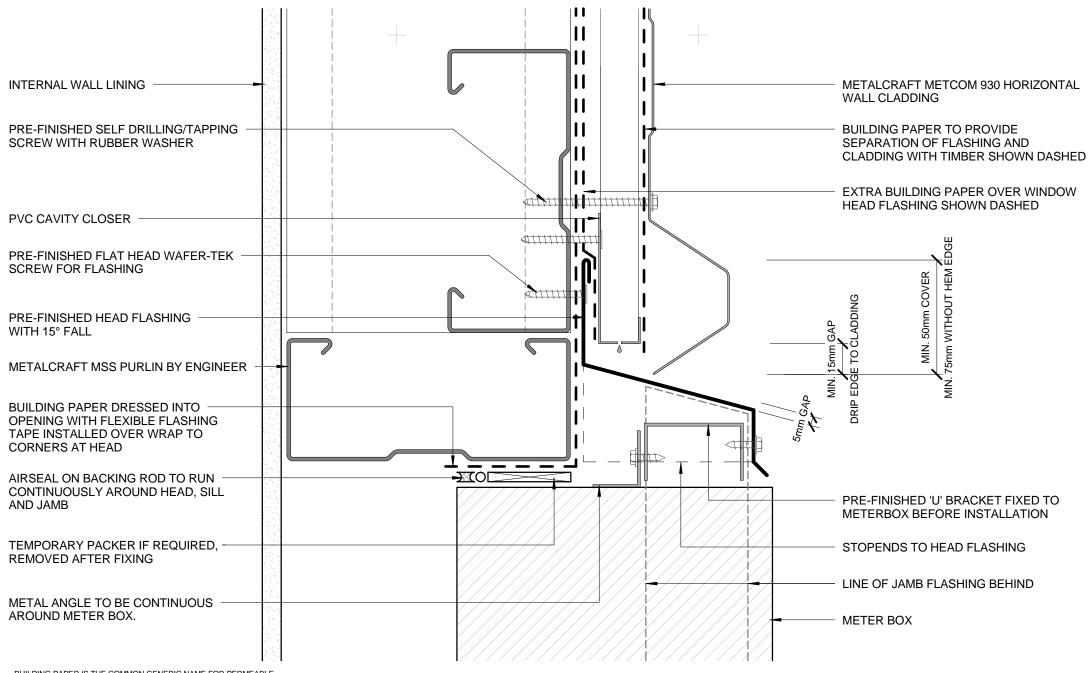
	- 0011		Sheet 10 / 23
Reference CHMCM930	Date 2014	Scale 1 : 2	Sheet 10/23



is the responsibility of the designer. Construction detail can vary for wall cladding. The underlay is detailed as a single line for simplicity and is indicative only. Building paper type and method of installation should comply with underlay manufacturers recommendations and NZBC regulations

Roofing

Reference CHMCM930	Date 2014	Scale 1:2	Sheet 11/2



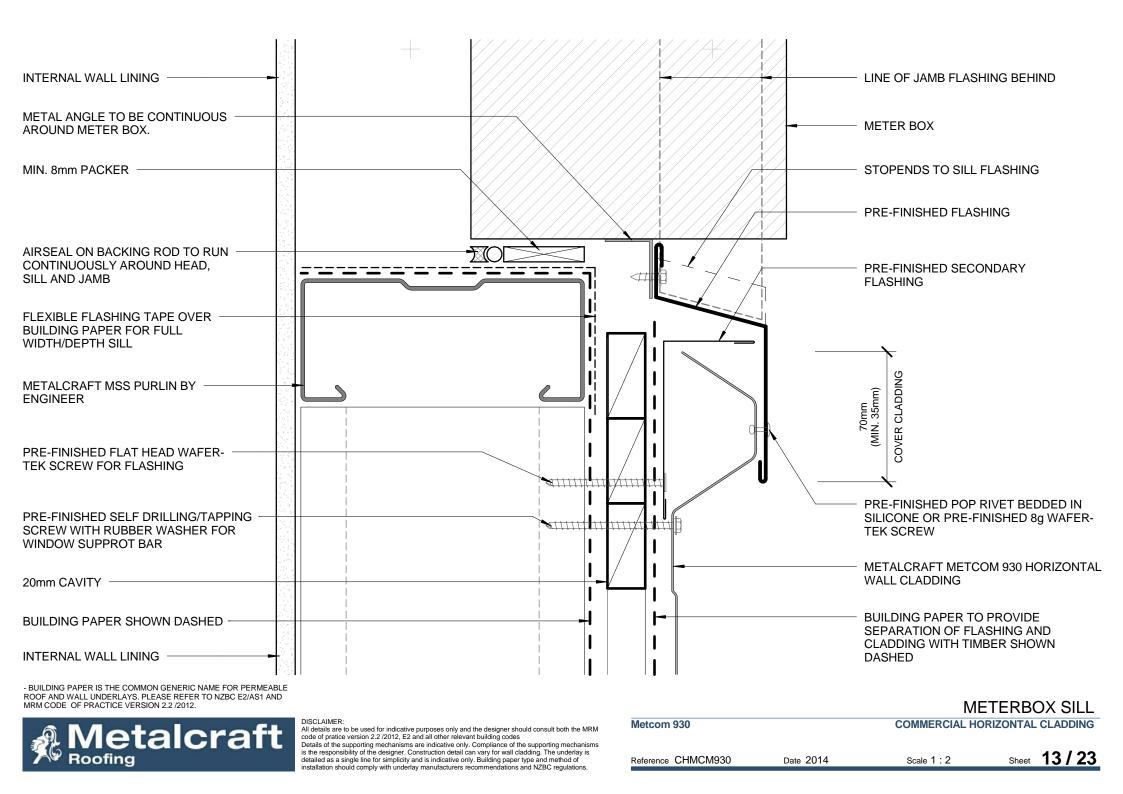


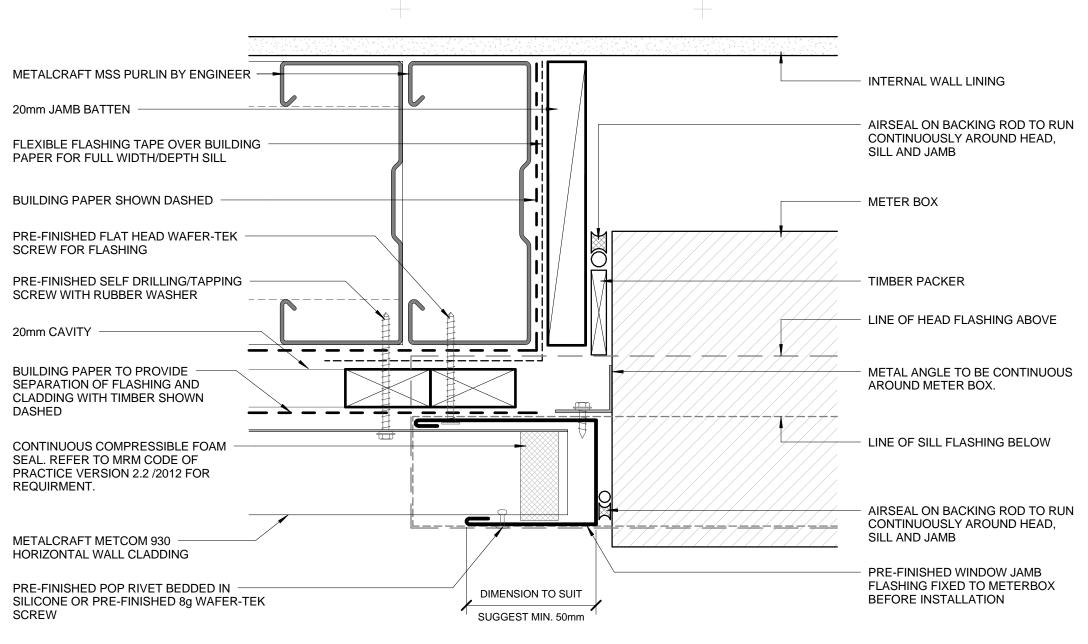
DISCLAIMER: All details are to be used for indicative purposes only and the designer should consult both the MRM code of pratice version 2.2 /2012, E2 and all other relevant building codes

Details of the supporting mechanisms are indicative only. Compliance of the supporting mechanisms is the responsibility of the designer. Construction detail can vary for wall cladding. The underlay is detailed as a single line for isimplicity and is indicative only. Building paper type and method of installation should comply with underlay manufacturers recommendations and NZBC regulations.

Metcom 930		COMMERCIAL HO	DRIZONTAL CLADDING
Reference CHMCM930	Date 2014	Scale 1:2	Sheet 12/23

METERBOX HEAD





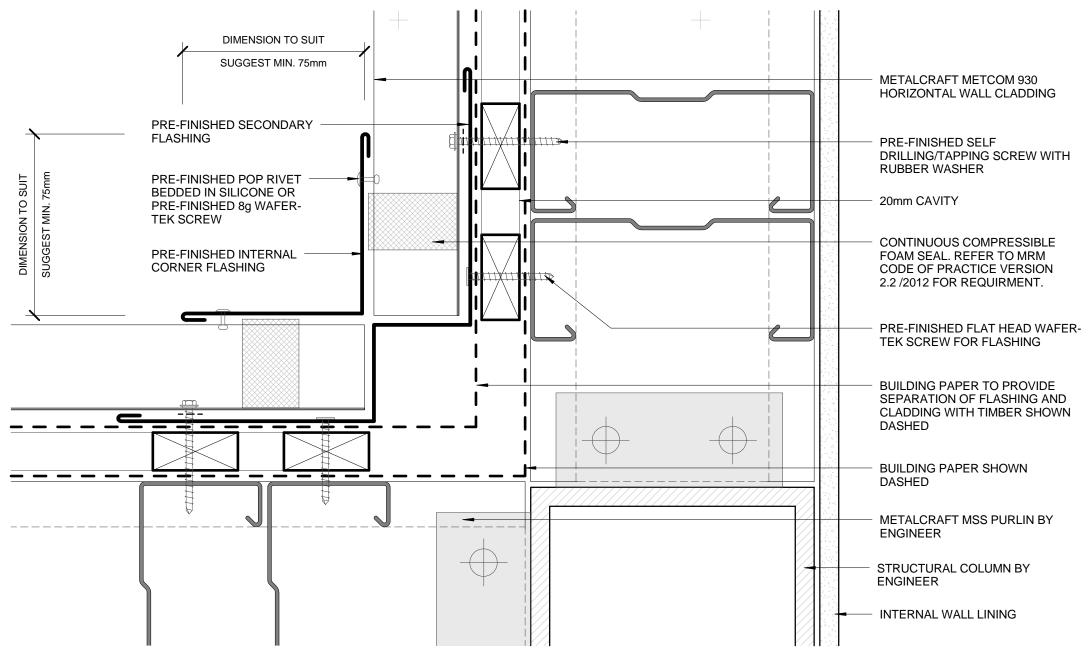
All details are to be used for indicative purposes only and the designer should consult both the MRM code of pratice version 2.2/2012, E2 and all other relevant building codes

DISCLAIMER:

Details of the supporting mechanisms are indicative only. Compliance of the supporting mechanisms is the responsibility of the designer. Construction detail can vary for wall cladding. The underlay is detailed as a single line for simplicity and is indicative only. Building paper type and method of installation should comply with underlay manufacturers recommendations and NZBC regulations.

Metcom 930			DRIZONTAL CLADDING
Reference CHMCM930	Date 2014	Scale 1 : 2	Sheet 14/23

METEDDOV IAND

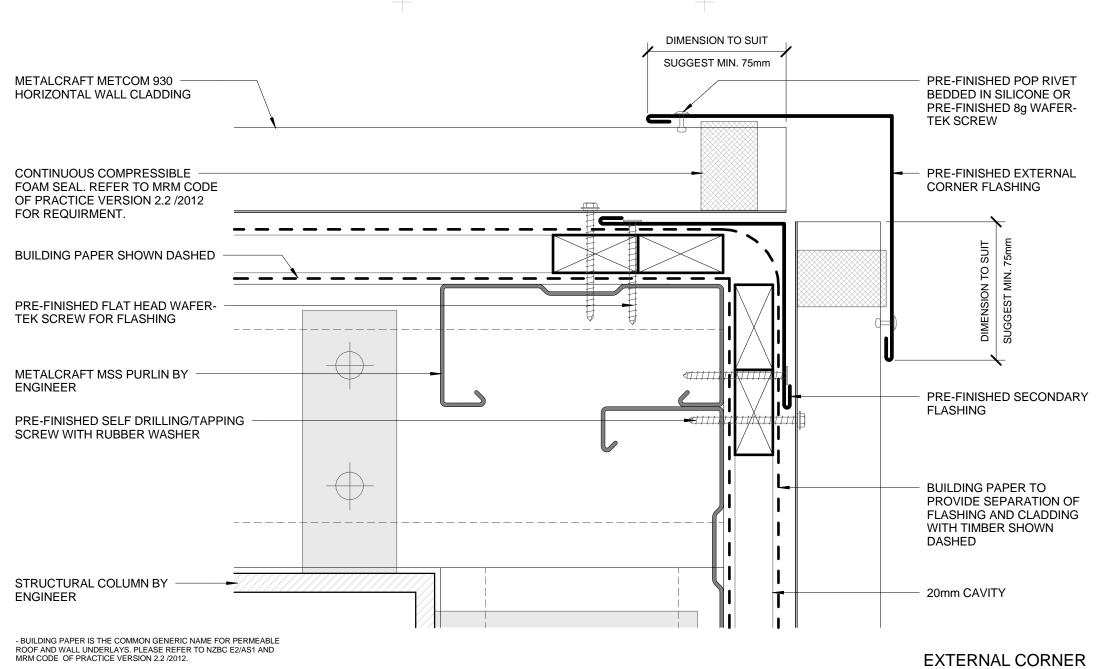


DISCLAIMER: All details are to be used for indicative purposes only and the designer should consult both the MRM code of pratice version 2.2 /2012, E2 and all other relevant building codes Details of the supporting mechanisms are indicative only. Compliance of the supporting mechanisms

Details of the supporting mechanisms are indicative only. Compliance of the supporting mechanism is the responsibility of the designer. Construction detail can vary for wall cladding. The underlay is detailed as a single line for simplicity and is indicative only. Building paper type and method of installation should comply with underlay manufacturers recommendations and NZBC regulations.

Metcom 930		COMMERCIAL HORIZONTAL CLADDING	
Reference CHMCM930	Date 2014	Scale 1 : 2	Sheet 15/23

INTERNAL CORNER

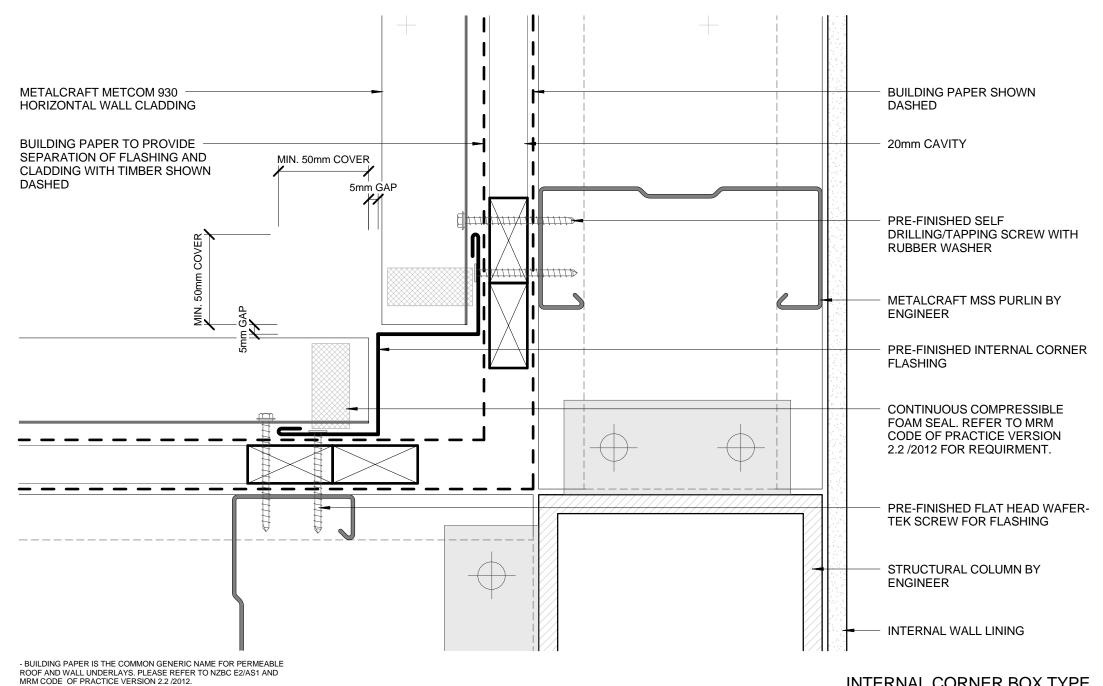


Metalcraft

DISCLAIMER: All details are to be used for indicative purposes only and the designer should consult both the MRM code of pratice version 2.2 /2012, E2 and all other relevant building codes

Details of the supporting mechanisms are indicative only. Compliance of the supporting mechanisms is the responsibility of the designer. Construction detail can vary for wall cladding. The underlay is detailed as a single line for simplicity and is indicative only. Building paper type and method of installation should comply with underlay manufacturers recommendations and NZBC regulations.

Metcom 930		COMMERCIAL HORIZONTAL CLADDIN	
Reference CHMCM930	Date 2014	Scale 1 : 2	Sheet 16/23

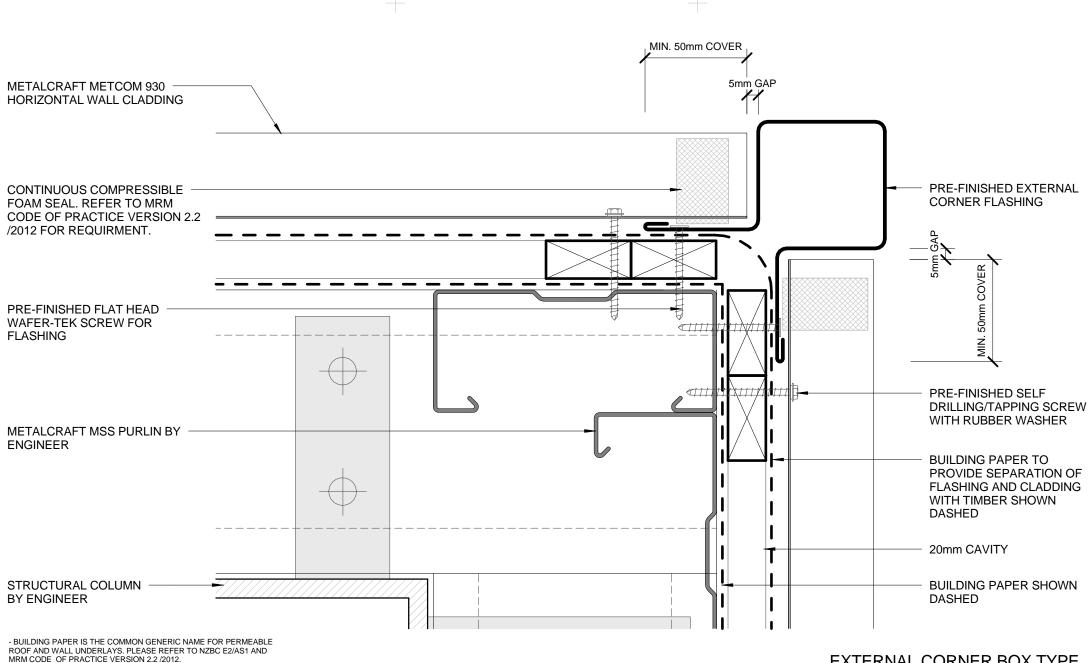


Metalcraft Roofing

DISCLAIMER: All details are to be used for indicative purposes only and the designer should consult both the MRM code of pratice version 2.2 /2012, E2 and all other relevant building codes Details of the supporting mechanisms are indicative only. Compliance of the supporting mechanisms

is the responsibility of the designer. Construction detail can vary for wall cladding. The underlay is detailed as a single line for simplicity and is indicative only. Building paper type and method of installation should comply with underlay manufacturers recommendations and NZBC regulations.

		NER BOX ITTE
Metcom 930	COMMERCIAL	HORIZONTAL CLADDING
Reference CHMCM930 Date 2014	Scale 1 : 2	Sheet 17/23



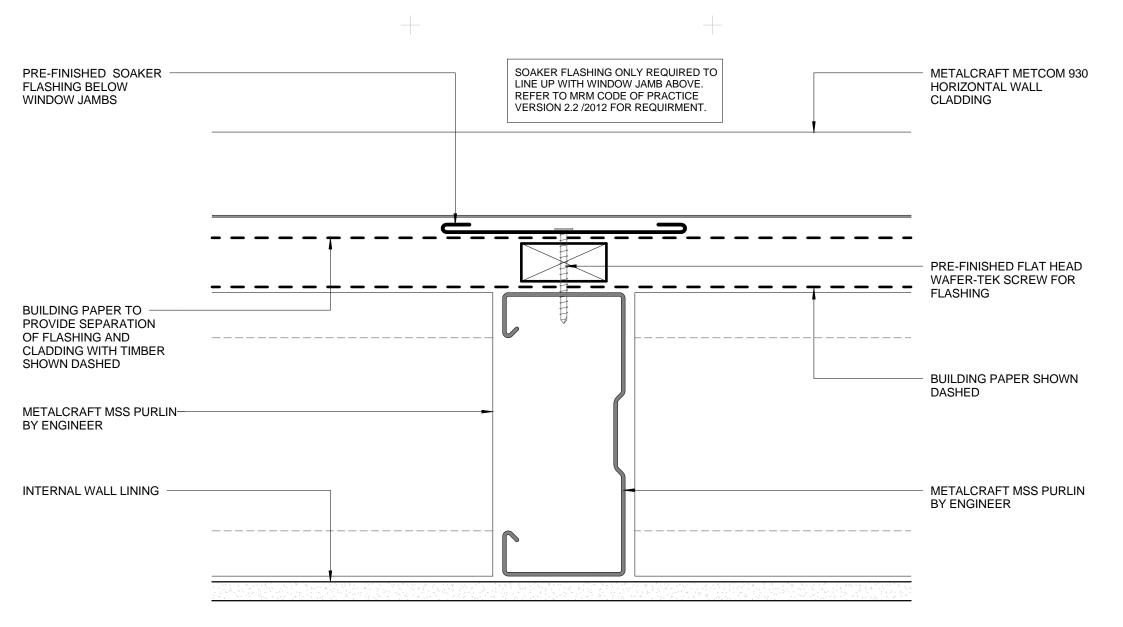
MRM CODE OF PRACTICE VERSION 2.2 /2012.

Roofing

DISCLAIMER: All details are to be used for indicative purposes only and the designer should consult both the MRM code of pratice version 2.2 /2012, E2 and all other relevant building codes Details of the supporting mechanisms are indicative only. Compliance of the supporting mechanisms

Details of the supporting mechanisms are indicative only. Compliance of the supporting mechanism is the responsibility of the designer. Construction detail can vary for wall cladding. The underlay is detailed as a single line for simplicity and is indicative only. Building paper type and method of installation should comply with underlay manufacturers recommendations and NZBC regulations.

		EATERINAL CORI	NER BUATTFE
Metcom 930		COMMERCIAL H	ORIZONTAL CLADDING
			10 / 00
Reference CHMCM930	Date 2014	Scale 1:2	Sheet 18/23



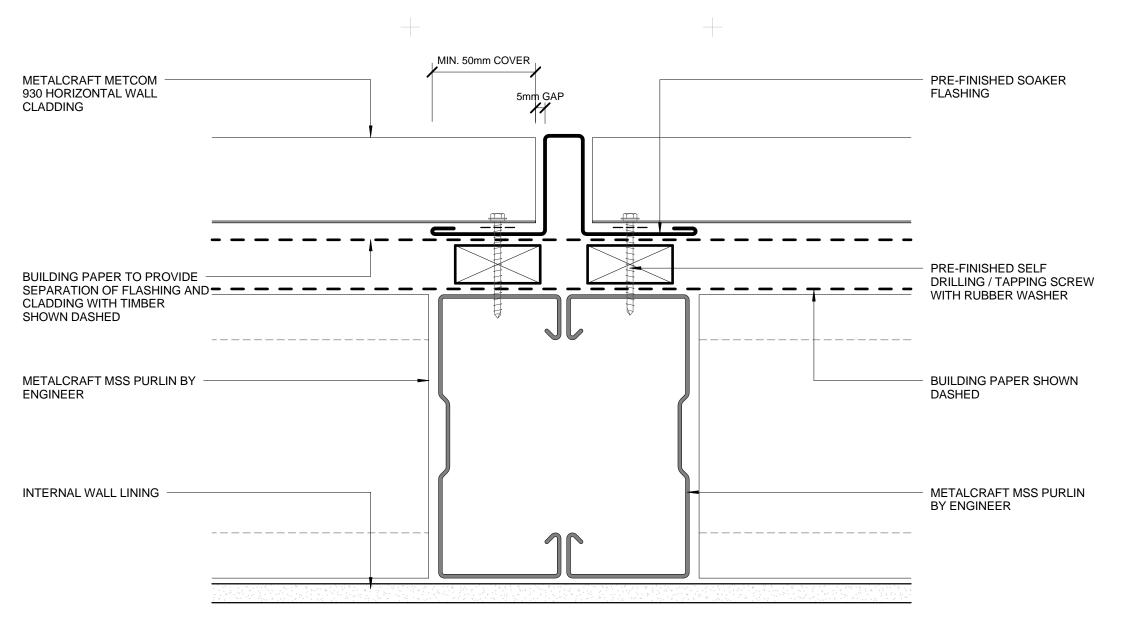


DISCLAIMER: All details are to be used for indicative purposes only and the designer should consult both the MRM code of pratice version 2.2 /2012, E2 and all other relevant building codes Details of the supporting mechanisms are indicative only. Compliance of the supporting mechanisms

Details of the supporting mechanisms are indicative only. Compliance of the supporting mechanism is the responsibility of the designer. Construction detail can vary for wall cladding. The underlay is detailed as a single line for simplicity and is indicative only. Building paper type and method of installation should comply with underlay manufacturers recommendations and NZBC regulations.

	00/ 1		
Metcom 930		COMMERCIAL HORIZONTAL CLADDING	
Date 2014	Scale 1 : 2	Sheet 19/2	23
	Date 2014	COMMERCIAL H	

SOAKER FLASHING

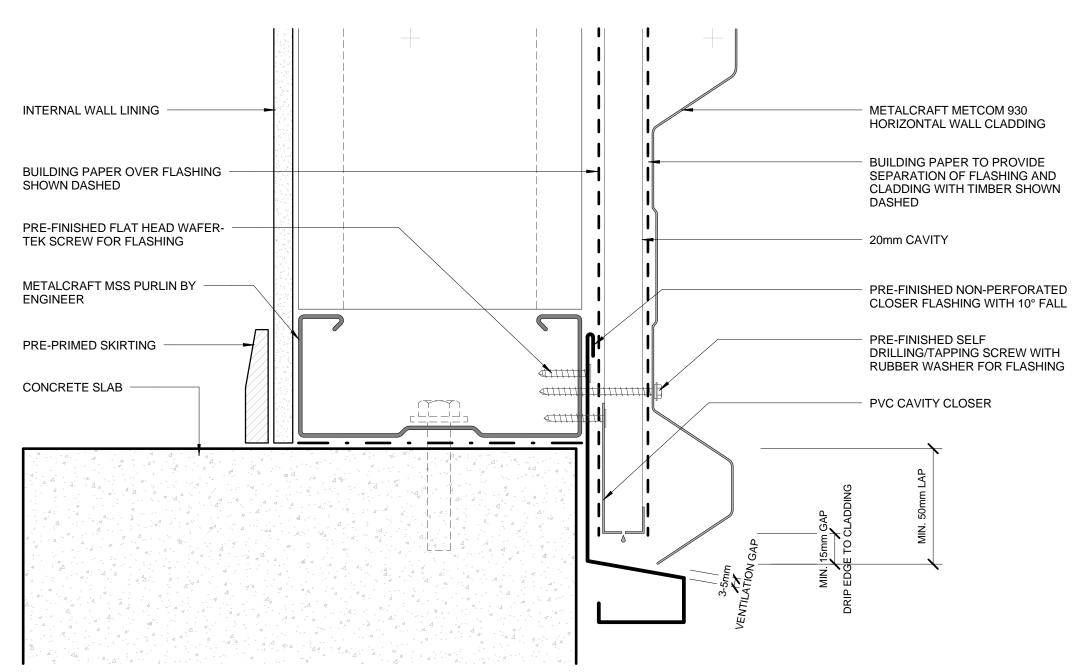




DISCLAIMER: All details are to be used for indicative purposes only and the designer should consult both the MRM code of pratice version 2.2 /2012, E2 and all other relevant building codes Details of the supporting mechanisms are indicative only. Compliance of the supporting mechanisms is the responsibility of the designer. Construction detail can vary for wall cladding. The underlay is detailed as a single line for simplicity and is indicative only. Building paper type and method of installation should comply with underlay manufacturers recommendations and NZBC regulations.

		V = 1 (1 (0)	
Metcom 930		COMMERCIAL HORIZONTAL CLADDING	
Reference CHMCM930	Date 2014	Scale 1 : 2	Sheet 20 / 23

VERTICAL BUTT JOINT



Metcom 930

- BUILDING PAPER IS THE COMMON GENERIC NAME FOR PERMEABLE ROOF AND WALL UNDERLAYS. PLEASE REFER TO NZBC E2/AS1 AND MRM CODE OF PRACTICE VERSION 2.2 /2012.

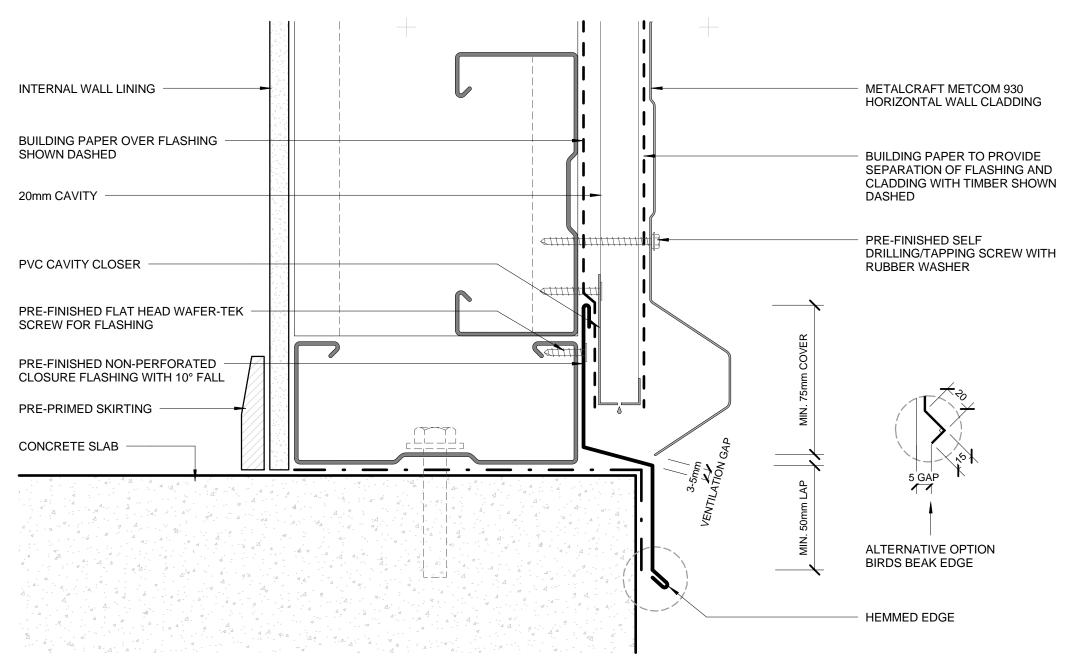


DISCLAIMER: All details are to be used for indicative purposes only and the designer should consult both the MRM code of pratice version 2.2./2012, E2 and all other relevant building codes Details of the supporting mechanisms are indicative only. Compliance of the supporting mechanisms

is the responsibility of the designer. Construction detail can vary for wall cladding. The underlay is detailed as a single line for simplicity and is indicative only. Building paper type and method of installation should comply with underlay manufacturers recommendations and NZBC regulations.

BOTTOM OF CLADDING (FLUSH) COMMERCIAL HORIZONTAL CLADDING

Reference CHMCM930	Date 2014	Scale 1 : 2	Sheet 21 / 23



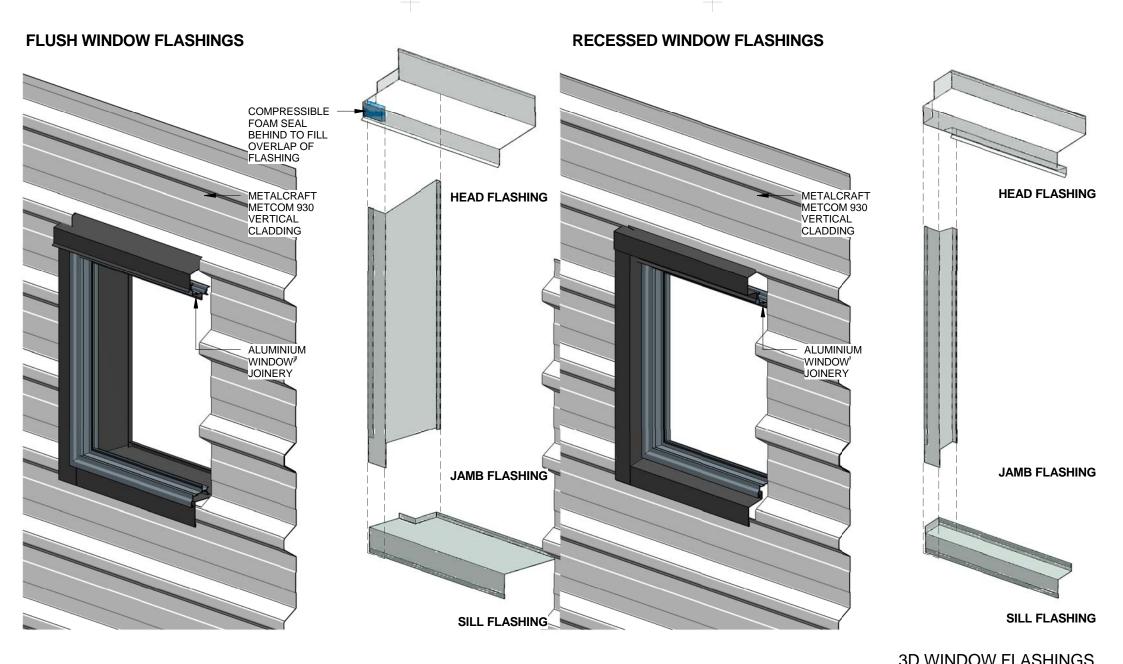


DISCLAIMER: All details are to be used for indicative purposes only and the designer should consult both the MRM code of pratice version 2.2./2012, E2 and all other relevant building codes Details of the supporting mechanisms are indicative only. Compliance of the supporting mechanisms is the responsibility of the designer. Construction detail can vary for wall cladding. The underlay is detailed as a single line for simplicity and is indicative only. Building paper type and method of

installation should comply with underlay manufacturers recommendations and NZBC regulations.

Metcom 930	Berreit	COMMERCIAL HO	DRIZONTAL CLADDING
Reference CHMCM930	Date 2014	Scale 1 : 2	Sheet 22/23

BOTTOM OF CLADDING (RECESSED)





DISCLAIMER: All details are to be used for indicative purposes only and the designer should consult both the MRM code of pratice version 2.2 /2012, E2 and all other relevant building codes Details of the supporting mechanisms are indicative only. Compliance of the supporting mechanisms is the responsibility of the designer. Construction detail can vary for wall cladding. The underlay is detailed as a single line for simplicity and is indicative only. Building paper type and method of installation should comply with underlay manufacturers recommendations and NZBC regulations.

Metcom 930		COMMERCIAL HORIZONTAL CLADDING		
Date 2014	Scale	Sheet 23 / 23		
	Date 2014	COMMERCIAL		