Metclad 850

COMMERCIAL VERTICAL CLADDING

DETAIL LIST

00 / 20

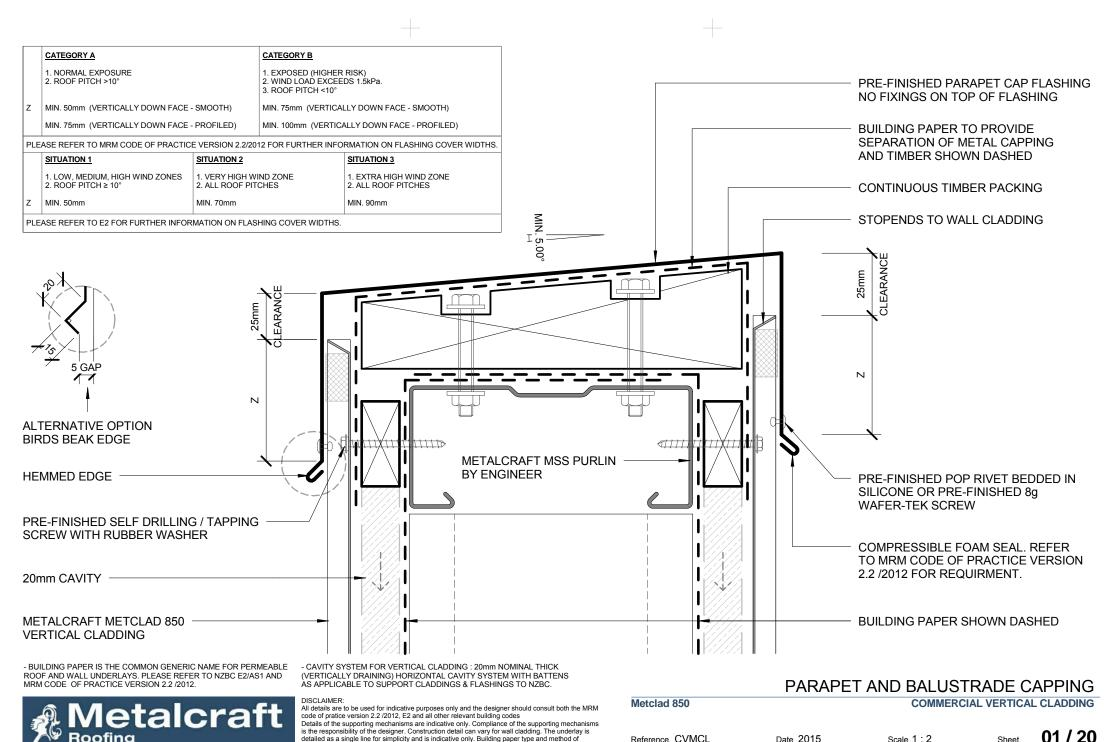
01 / 20 PARAPET AND BALUSTRADE CAPPING 02 / 20 SOFFIT 03 / 20 **FLUSH WINDOW HEAD FLUSH WINDOW SILL** 04 / 20 05 / 20 **FLUSH WINDOW JAMB** 05A / 20 FLUSH WINDOW JAMB ALTERNATIVE OPTION 06 / 20 RECESSED WINDOW HEAD 07 / 20 RECESSED WINDOW SILL 08 / 20 **RECESSED WINDOW JAMB** 08A / 20 RECESSED WINDOW JAMB ALTERNATIVE OPTION 09 / 20 **BUTT WINDOW HEAD** 10 / 20 **BUTT WINDOW SILL** 11 / 20 **BUTT WINDOW JAMB** 11A / 20 **BUTT WINDOW JAMB ALTERNATIVE OPTION** 12 / 20 **METERBOX HEAD METERBOX SILL** 13 / 20 **METERBOX JAMB** 14 / 20 INTERNAL CORNER 15 / 20 16 / 20 **EXTERNAL CORNER** 17 / 20 **SOAKER FLASHING** 18 / 20 **BOTTOM OF CLADDING (FLUSH)** 19 / 20 **BOTTOM OF CLADDING (RECESSED)** 3D WINDOW FLASHINGS 20 / 20

COVER SHEET

0800 ROOFNZ (0800 766 369) www.metalcraftroofing.co.nz

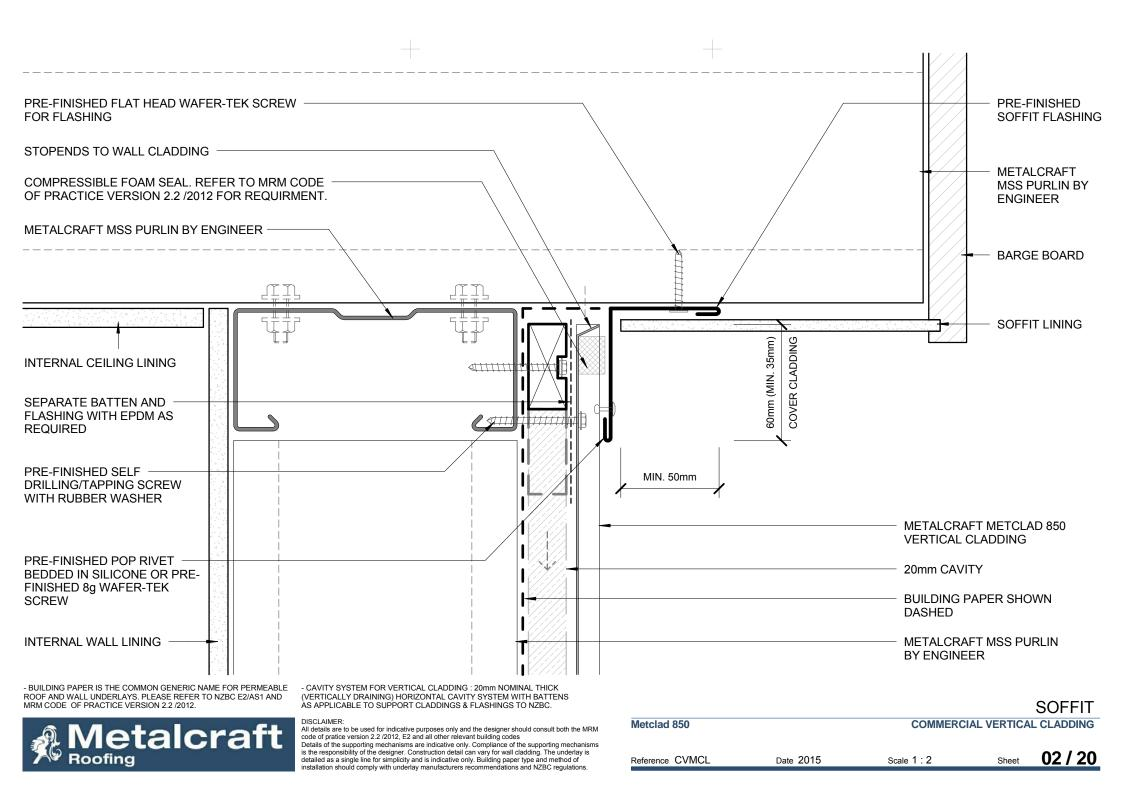
Architectural / Specification Enquiries
Ph: 09 274 0408
Mobile: 027 603 1096
Email: Frances.charles@unitedindustries.co.nz

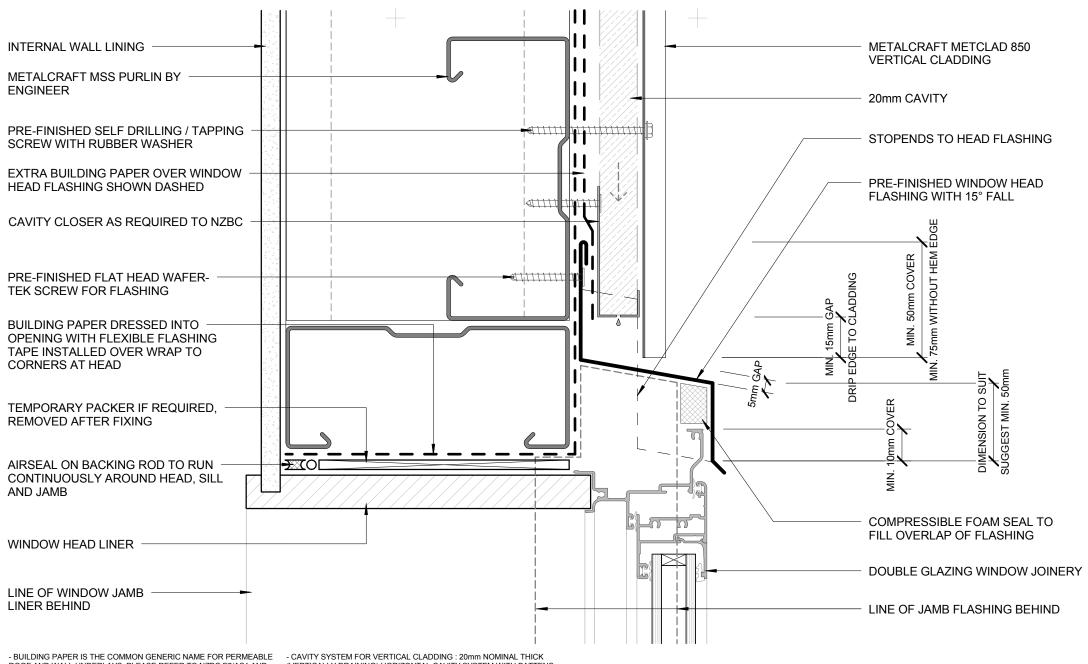




installation should comply with underlay manufacturers recommendations and NZBC regulations

01 / 20 Date 2015 Reference CVMCL Scale 1:2





ROOF AND WALL UNDERLAYS. PLEASE REFER TO NZBC E2/AS1 AND MRM CODE OF PRACTICE VERSION 2.2 /2012.

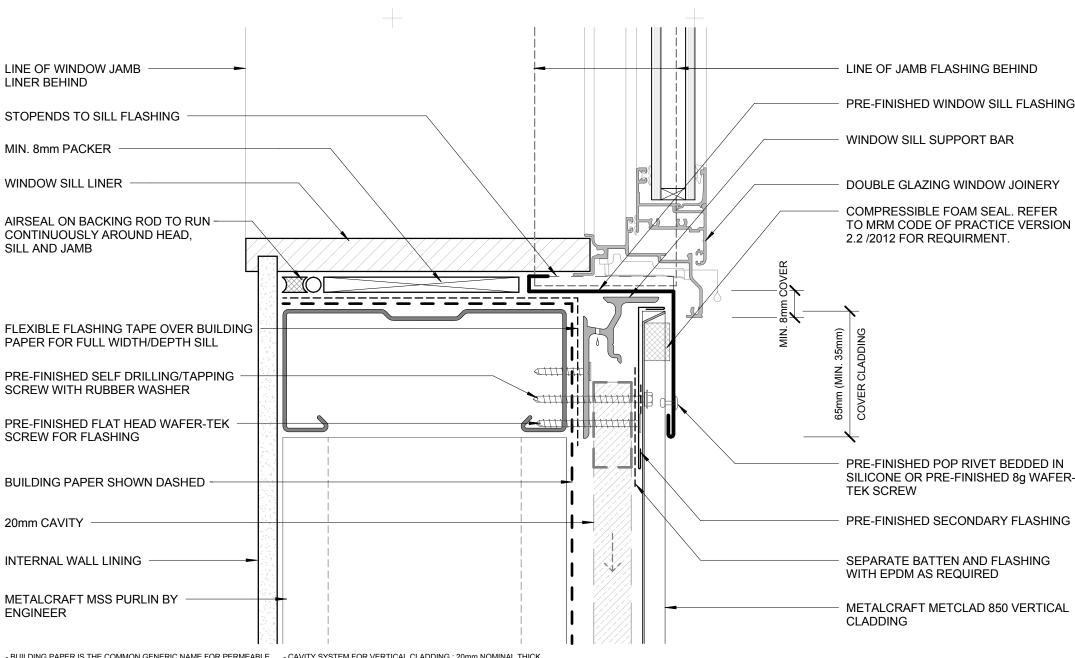
(VERTICALLY DRAINING) HORIZONTAL CAVITY SYSTEM WITH BATTENS AS APPLICABLE TO SUPPORT CLADDINGS & FLASHINGS TO NZBC.

DISCLAIMER:
All details are to be used for indicative purposes only and the designer should consult both the MRM code of pratice version 2.2 /2012, E2 and all other relevant building codes Details of the supporting mechanisms are indicative only. Compliance of the supporting mechanisms is the responsibility of the designer. Construction detail can vary for wall cladding. The underlay is detailed as a single line for simplicity and is indicative only. Building paper type and method of installation should comply with underlay manufacturers recommendations and NZBC regulations

FLUSH WINDOW HEAD

Metclad 850 **COMMERCIAL VERTICAL CLADDING**





etalcraft

 - CAVITY SYSTEM FOR VERTICAL CLADDING: 20mm NOMINAL THICK (VERTICALLY DRAINING) HORIZONTAL CAVITY SYSTEM WITH BATTENS AS APPLICABLE TO SUPPORT CLADDINGS & FLASHINGS TO NZBC.

DISCLAIMER:

All details are to be used for indicative purposes only and the designer should consult both the MRM code of pratice version 2.2 /2012, E2 and all other relevant building codes Details of the supporting mechanisms are indicative only. Compliance of the supporting mechanisms is the responsibility of the designer. Construction detail can vary for wall cladding. The underlay is detailed as a single line for simplicity and is indicative only. Building paper type and method of installation should comply with underlay manufacturers recommendations and NZBC regulations.

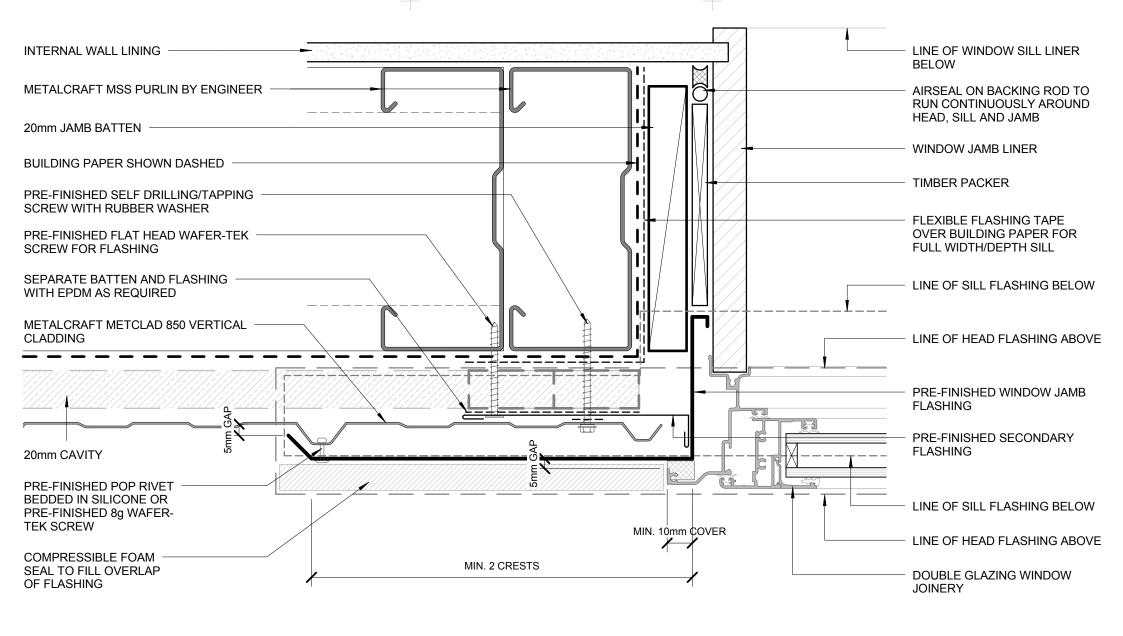
FLUSH WINDOW SILL

COMMERCIAL VERTICAL CLADDING

Reference CVMCL Date 2015 Scale 1:2

Metclad 850

<u>04 / 20</u>



- CAVITY SYSTEM FOR VERTICAL CLADDING : 20mm NOMINAL THICK (VERTICALLY DRAINING) HORIZONTAL CAVITY SYSTEM WITH BATTENS AS APPLICABLE TO SUPPORT CLADDINGS & FLASHINGS TO NZBC.

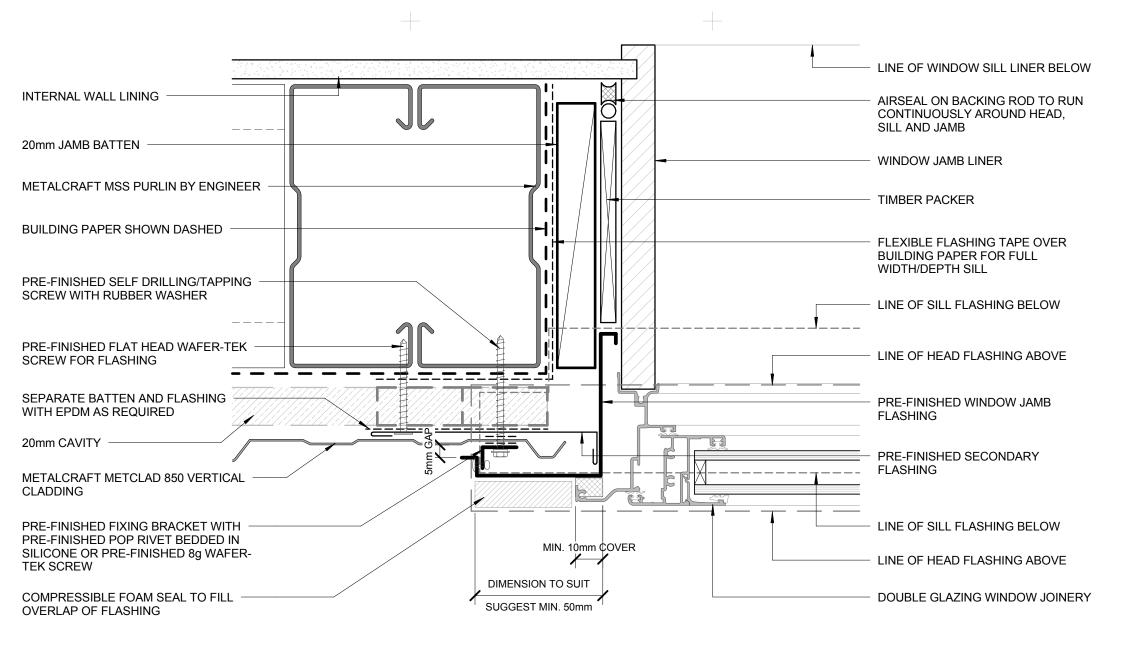
DISCLAIMER:
All details are to be used for indicative purposes only and the designer should consult both the MRM code of pratice version 2.2 /2012. E2 and all other relevant building codes Details of the supporting mechanisms are indicative only. Compliance of the supporting mechanisms is the responsibility of the designer. Construction detail can vary for wall cladding. The underlay is detailed as a single line for simplicity and is indicative only. Building paper type and method of installation should comply with underlay manufacturers recommendations and NZBC regulations

FLUSH WINDOW JAMB

Metclad 850 **COMMERCIAL VERTICAL CLADDING**

05 / 20 Reference CVMCL Date 2015 Scale 1:2

etalcraft



- CAVITY SYSTEM FOR VERTICAL CLADDING : 20mm NOMINAL THICK (VERTICALLY DRAINING) HORIZONTAL CAVITY SYSTEM WITH BATTENS AS APPLICABLE TO SUPPORT CLADDINGS & FLASHINGS TO NZBC.

DISCLAIMER:

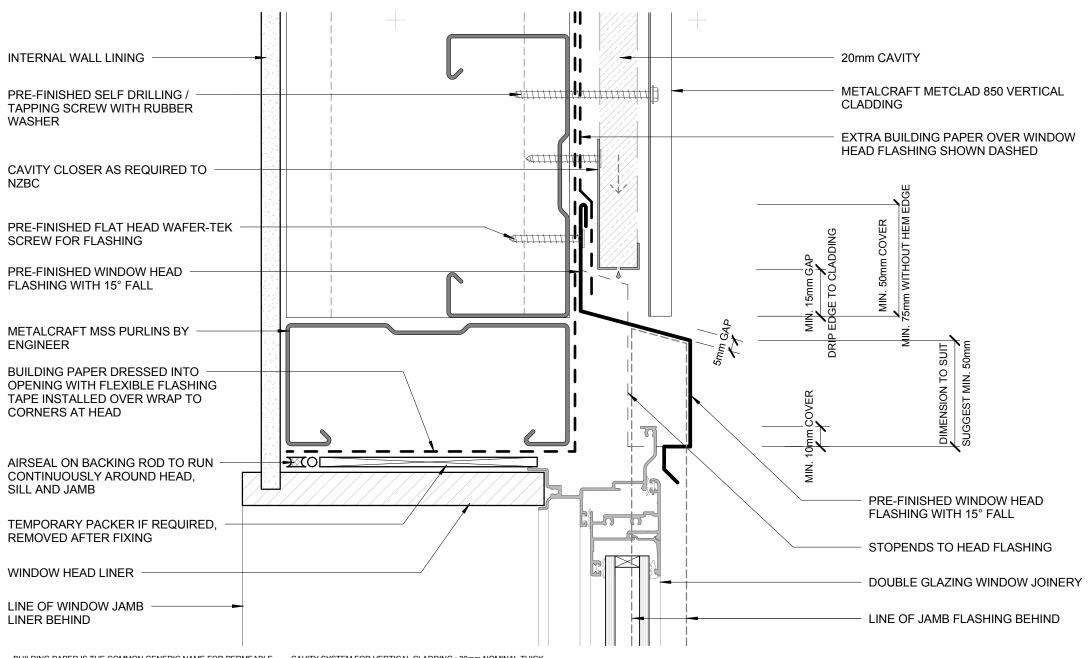
All details are to be used for indicative purposes only and the designer should consult both the MRM code of pratice version 2.2/2012, E2 and all other relevant building codes Details of the supporting mechanisms are indicative only. Compliance of the supporting mechanisms is the responsibility of the designer. Construction detail can vary for wall cladding. The underlay is detailed as a single line for simplicity and is indicative only. Building paper type and method of installation should comply with underlay manufacturers recommendations and NZBC regulations.

FLUSH WINDOW JAMB ALTERNATIVE OPTION

Metclad 850 COMMERCIAL VERTICAL CLADDING

Reference CVMCL Date 2015 Scale 1:2 Sheet 05A / 20





etalcraft

- CAVITY SYSTEM FOR VERTICAL CLADDING: 20mm NOMINAL THICK (VERTICALLY DRAINING) HORIZONTAL CAVITY SYSTEM WITH BATTENS AS APPLICABLE TO SUPPORT CLADDINGS & FLASHINGS TO NZBC.

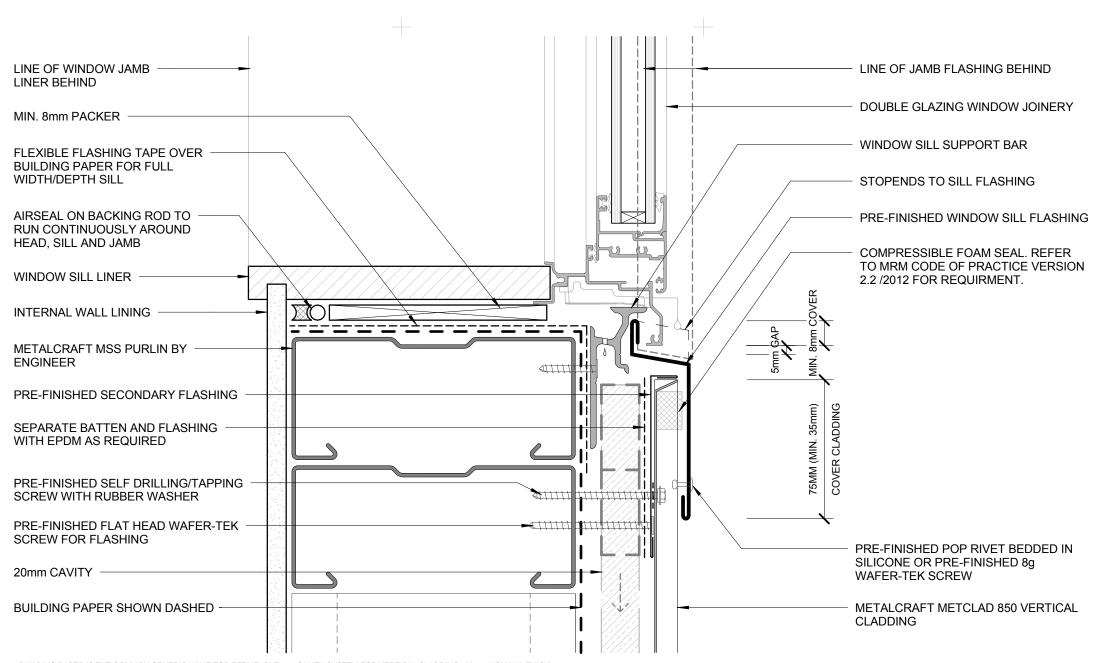
DISCLAIMER:
All details are to be used for indicative purposes only and the designer should consult both the MRM code of pratice version 2.2 /2012, E2 and all other relevant building codes Details of the supporting mechanisms are indicative only. Compliance of the supporting mechanisms is the responsibility of the designer. Construction detail can vary for wall cladding. The underlay is detailed as a single line for simplicity and is indicative only. Building paper type and method of installation should comply with underlay manufacturers recommendations and NZBC regulations

RECESSED WINDOW HEAD

Metclad 850 **COMMERCIAL VERTICAL CLADDING**

Reference CVMCL Date 2015 Scale 1:2

06 / 20



etalcraft

- CAVITY SYSTEM FOR VERTICAL CLADDING: 20mm NOMINAL THICK (VERTICALLY DRAINING) HORIZONTAL CAVITY SYSTEM WITH BATTENS AS APPLICABLE TO SUPPORT CLADDINGS & FLASHINGS TO NZBC.

DISCLAIMER:

All details are to be used for indicative purposes only and the designer should consult both the MRM code of pratice version 2.2 /2012, E2 and all other relevant building codes
Details of the supporting mechanisms are indicative only. Compliance of the supporting mechanisms is the responsibility of the designer. Construction detail can vary for wall cladding. The underlay is detailed as a single line for simplicity and is indicative only. Building paper type and method of installation should comply with underlay is designed. The underlay is detailed to should comply with underlay manufacturers recommendations and NZBC regulations.

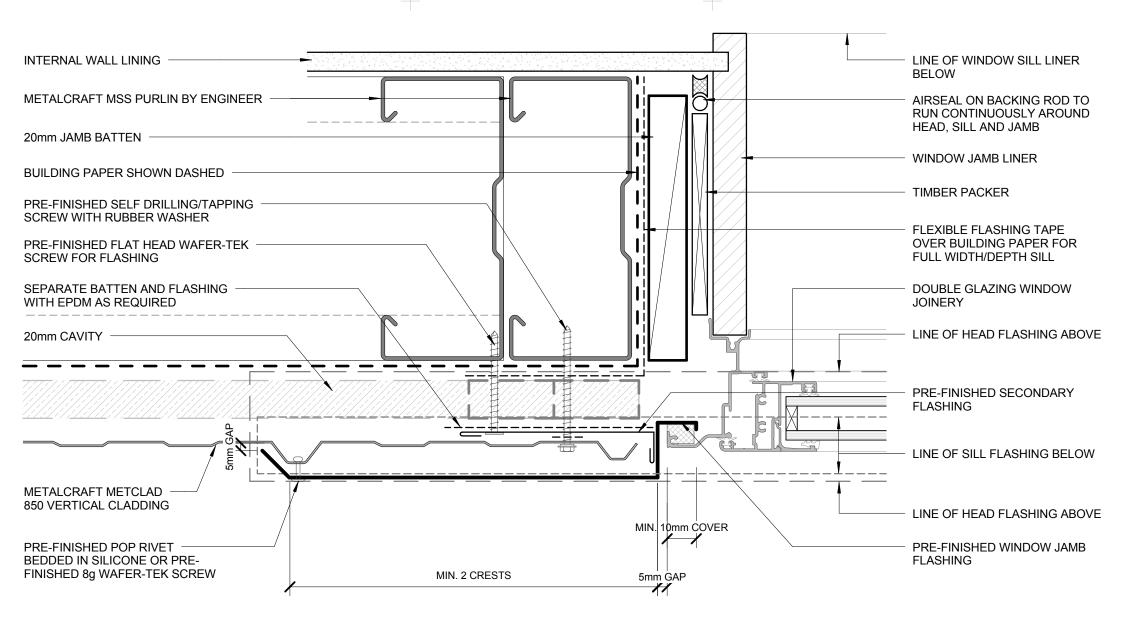
RECESSED WINDOW SILL

COMMERCIAL VERTICAL CLADDING

Reference CVMCL Date 2015 Scale 1 : 2

Metclad 850

Sheet **07 / 20**



letalcraft

- CAVITY SYSTEM FOR VERTICAL CLADDING: 20mm NOMINAL THICK (VERTICALLY DRAINING) HORIZONTAL CAVITY SYSTEM WITH BATTENS AS APPLICABLE TO SUPPORT CLADDINGS & FLASHINGS TO NZBC.

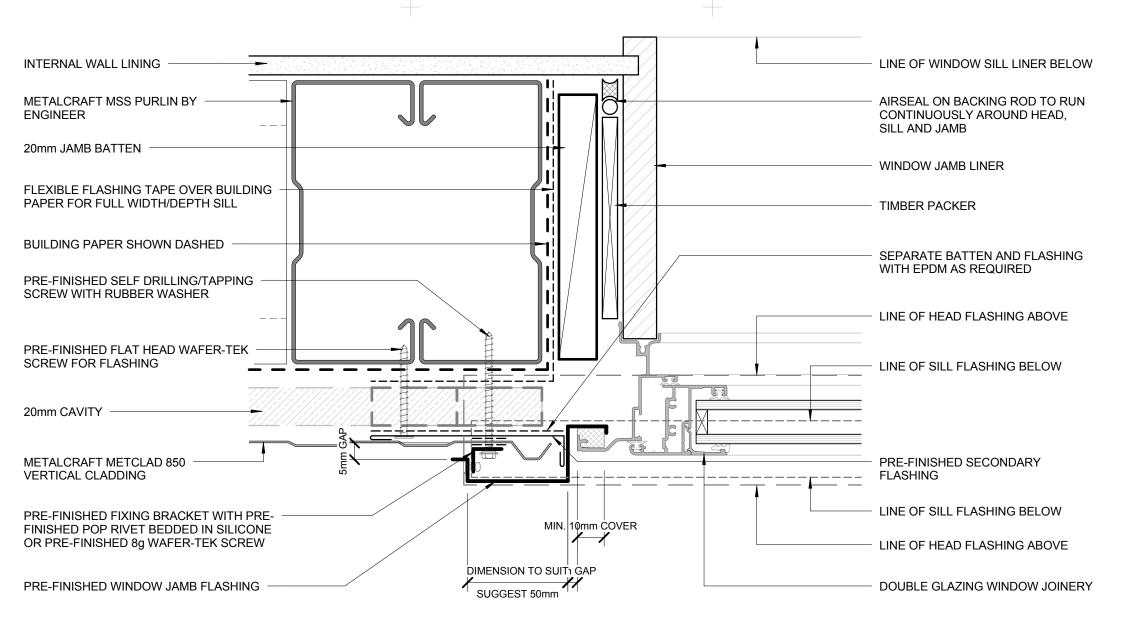
DISCLAIMER:

All details are to be used for indicative purposes only and the designer should consult both the MRM code of pratice version 2.2 /2012, E2 and all other relevant building codes Details of the supporting mechanisms are indicative only. Compliance of the supporting mechanisms is the responsibility of the designer. Construction detail can vary for wall cladding. The underlay is detailed as a single line for simplicity and is indicative only. Building paper type and method of installation should comply with underlay manufacturers recommendations and NZBC regulations.

RECESSED WINDOW JAMB

Metclad 850 COMMERCIAL VERTICAL CLADDING

Reference CVMCL Date 2015 Scale 1:2 Sheet 08/20



etalcraft

- CAVITY SYSTEM FOR VERTICAL CLADDING: 20mm NOMINAL THICK (VERTICALLY DRAINING) HORIZONTAL CAVITY SYSTEM WITH BATTENS AS APPLICABLE TO SUPPORT CLADDINGS & FLASHINGS TO NZBC.

DISCLAIMER:

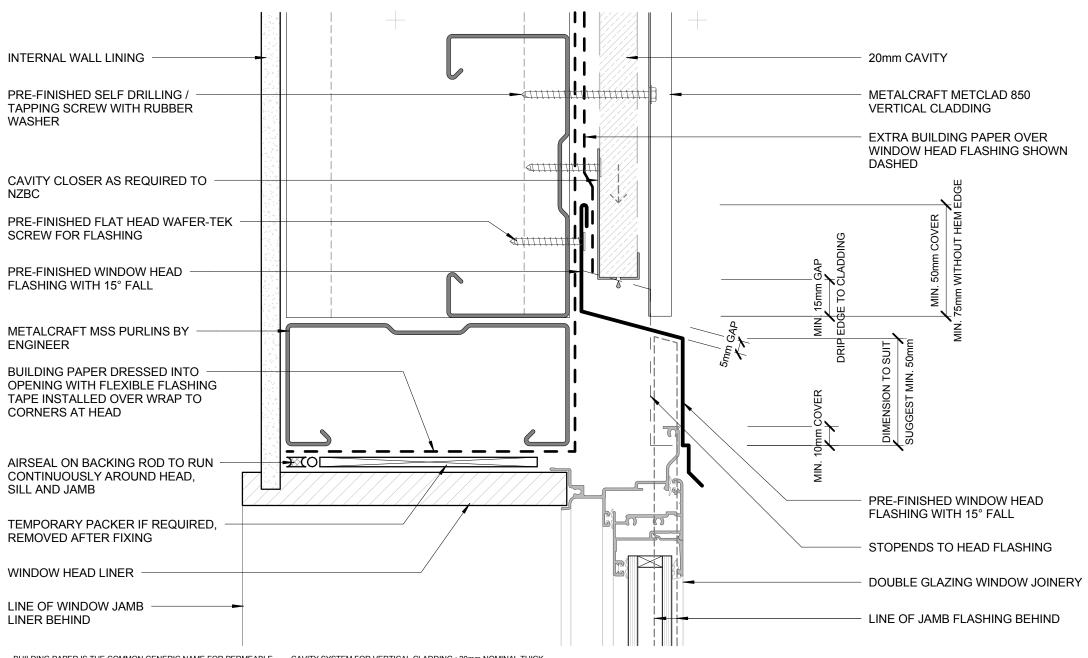
All details are to be used for indicative purposes only and the designer should consult both the MRM code of pratice version 2.2 /2012, E2 and all other relevant building codes Details of the supporting mechanisms are indicative only. Compliance of the supporting mechanisms is the responsibility of the designer. Construction detail can vary for wall cladding. The underlay is detailed as a single line for simplicity and is indicative only. Building paper type and method of installation should comply with underlay manufacturers recommendations and NZBC regulations.

RECESSED WINDOW JAMB ALTERNATIVE OPTION

Metclad 850

COMMERCIAL VERTICAL CLADDING

Reference CVMCL Date 2015 Scale 1:2 Sheet 08A / 20



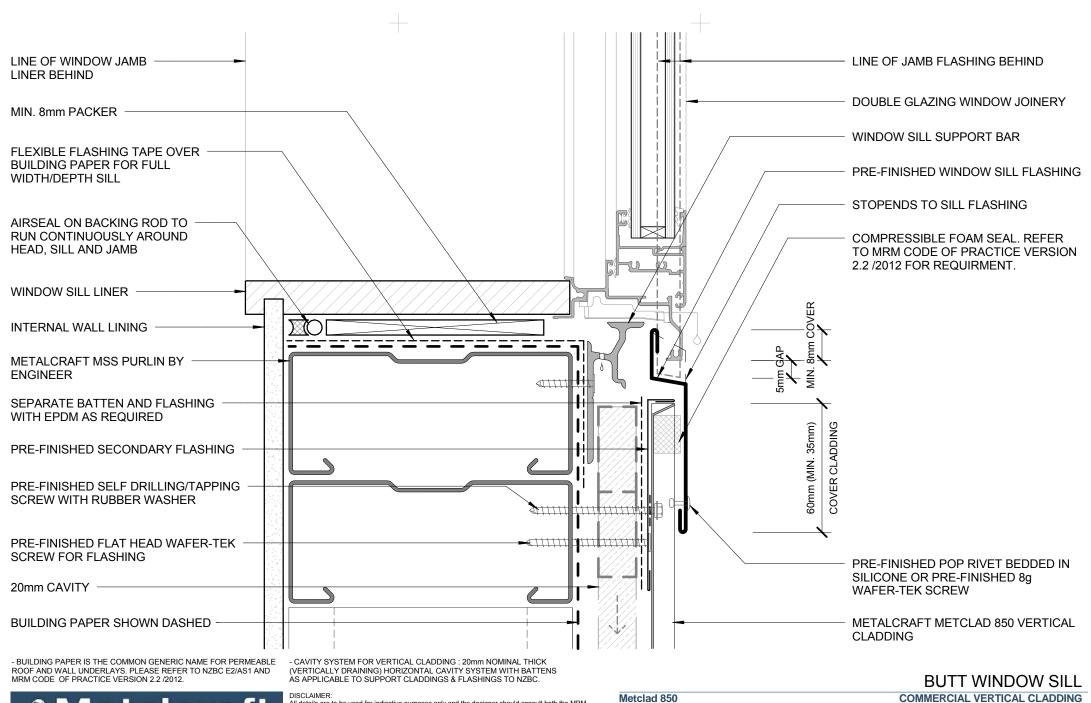
- CAVITY SYSTEM FOR VERTICAL CLADDING: 20mm NOMINAL THICK (VERTICALLY DRAINING) HORIZONTAL CAVITY SYSTEM WITH BATTENS AS APPLICABLE TO SUPPORT CLADDINGS & FLASHINGS TO NZBC.

DISCLAIMER:
All details are to be used for indicative purposes only and the designer should consult both the MRM code of pratice version 2.2 /2012, E2 and all other relevant building codes Details of the supporting mechanisms are indicative only. Compliance of the supporting mechanisms is the responsibility of the designer. Construction detail can vary for wall cladding. The underlay is detailed as a single line for simplicity and is indicative only. Building paper type and method of installation should comply with underlay manufacturers recommendations and NZBC regulations

BUTT WINDOW HEAD

Metclad 850 **COMMERCIAL VERTICAL CLADDING**





10 / 20

Date 2015

Scale 1:2

Reference CVMCL

All details are to be used for indicative purposes only and the designer should consult both the MRM

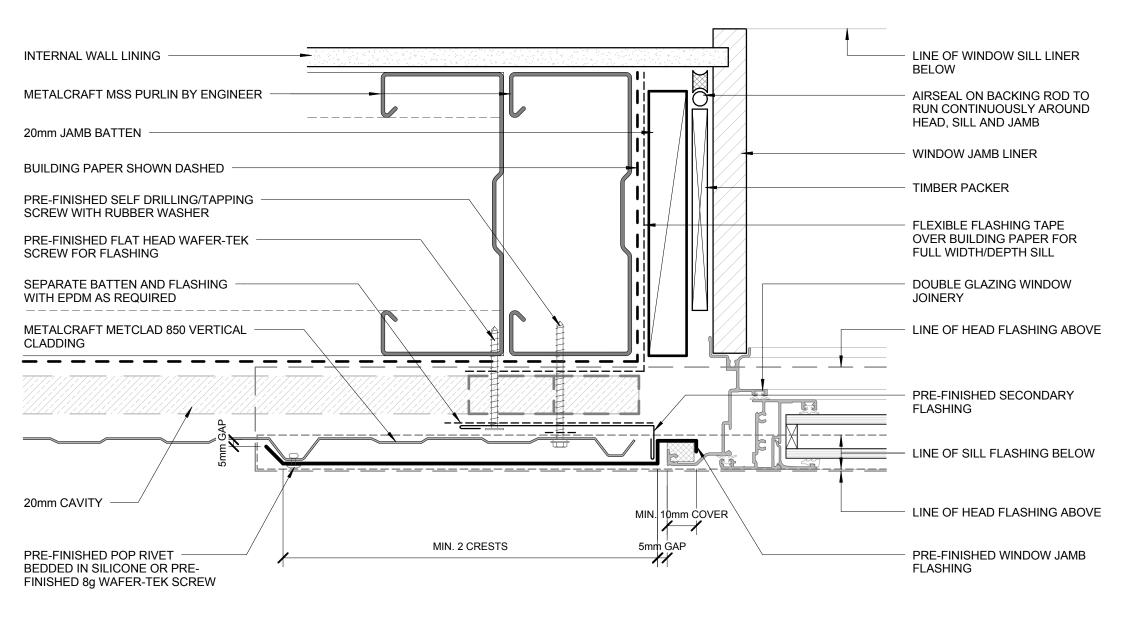
Details of the supporting mechanisms are indicative only. Compliance of the supporting mechanisms is the responsibility of the designer. Construction detail can vary for wall cladding. The underlay is

detailed as a single line for simplicity and is indicative only. Building paper type and method of

installation should comply with underlay manufacturers recommendations and NZBC regulations

code of pratice version 2.2 /2012. E2 and all other relevant building codes

etalcraft



letalcraft

- CAVITY SYSTEM FOR VERTICAL CLADDING: 20mm NOMINAL THICK (VERTICALLY DRAINING) HORIZONTAL CAVITY SYSTEM WITH BATTENS AS APPLICABLE TO SUPPORT CLADDINGS & FLASHINGS TO NZBC.

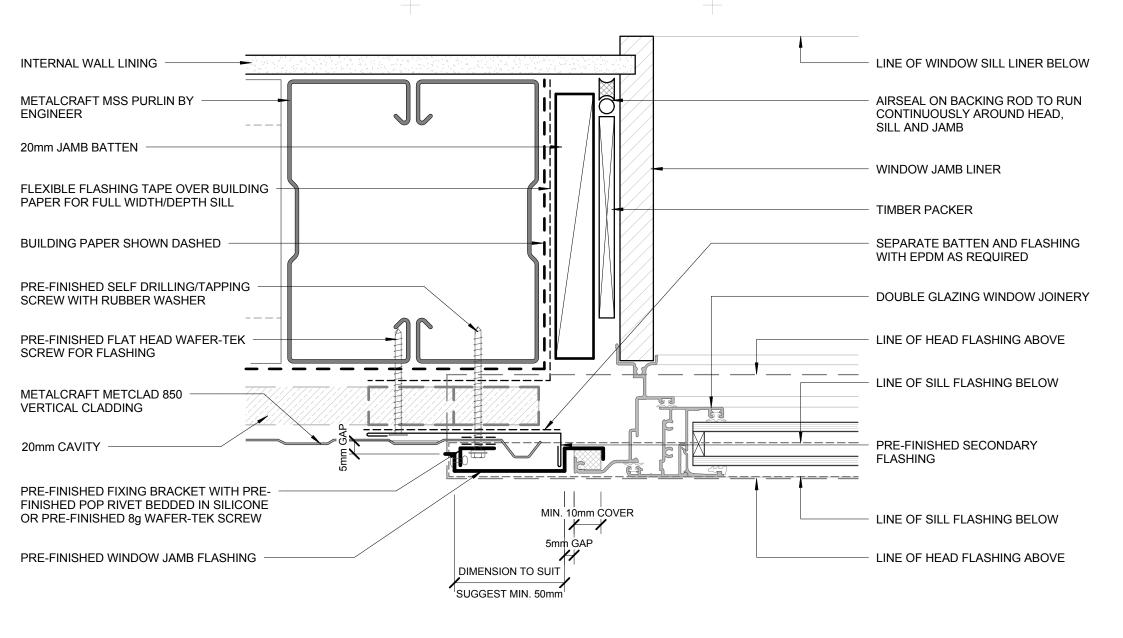
DISCLAIMER:

All details are to be used for indicative purposes only and the designer should consult both the MRM code of pratice version 2.2 (2012, E2 and all other relevant building codes Details of the supporting mechanisms are indicative only. Compliance of the supporting mechanisms is the responsibility of the designer. Construction detail can vary for wall cladding. The underlay is detailed as a single line for simplicity and is indicative only. Building paper type and method of installation should comply with underlay manufacturers recommendations and NZBC regulations.

BUTT WINDOW JAMB

Metclad 850 COMMERCIAL VERTICAL CLADDING

Reference CVMCL Date 2015 Scale 1:2 Sheet 11/20





etalcraft

- CAVITY SYSTEM FOR VERTICAL CLADDING: 20mm NOMINAL THICK (VERTICALLY DRAINING) HORIZONTAL CAVITY SYSTEM WITH BATTENS AS APPLICABLE TO SUPPORT CLADDINGS & FLASHINGS TO NZBC.

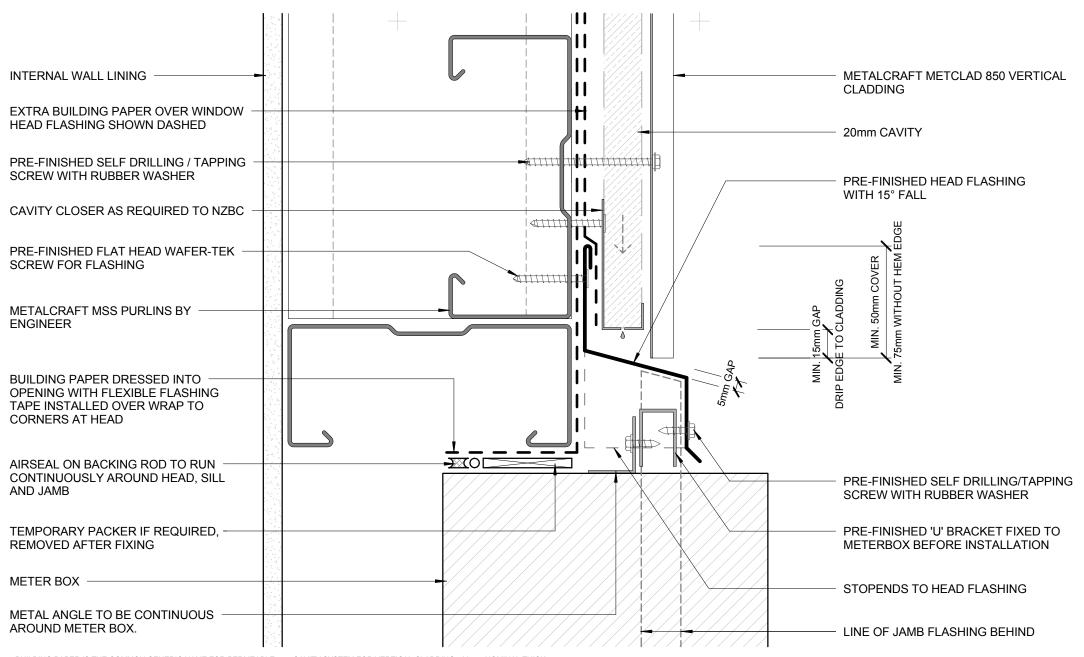
DISCLAIMER:

All details are to be used for indicative purposes only and the designer should consult both the MRM code of pratice version 2.2 /2012. E2 and all other relevant building codes Details of the supporting mechanisms are indicative only. Compliance of the supporting mechanisms is the responsibility of the designer. Construction detail can vary for wall cladding. The underlay is detailed as a single line for simplicity and is indicative only. Building paper type and method of installation should comply with underlay manufacturers recommendations and NZBC regulations

BUTT WINDOW JAMB ALTERNATIVE OPTION

Metclad 850 **COMMERCIAL VERTICAL CLADDING**

Sheet 11A / 20 Reference CVMCL Date 2015 Scale 1:2



Metclad 850

- BUILDING PAPER IS THE COMMON GENERIC NAME FOR PERMEABLE ROOF AND WALL UNDERLAYS. PLEASE REFER TO NZBC E2/AS1 AND MRM CODE OF PRACTICE VERSION 2.2 /2012.

- CAVITY SYSTEM FOR VERTICAL CLADDING: 20mm NOMINAL THICK (VERTICALLY DRAINING) HORIZONTAL CAVITY SYSTEM WITH BATTENS AS APPLICABLE TO SUPPORT CLADDINGS & FLASHINGS TO NZBC.

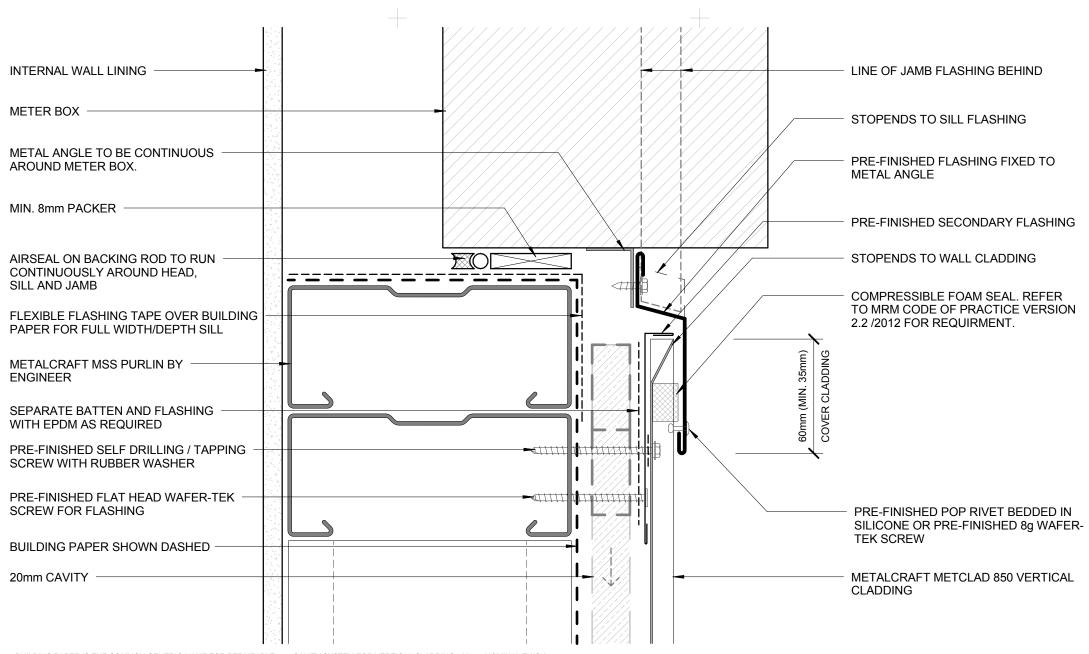
Details of the supporting mechanisms are indicative only. Compliance of the supporting mechanisms is the responsibility of the designer. Construction detail can vary for wall cladding. The underlay is detailed as a single line for simplicity and is indicative only. Building paper type and method of installation should comply with underlay manufacturers recommendations and NZBC regulations

METERBOX HEAD **COMMERCIAL VERTICAL CLADDING**

12 / 20 Reference CVMCL Date 2015 Scale 1:2

DISCLAIMER:
All details are to be used for indicative purposes only and the designer should consult both the MRM code of pratice version 2.2 /2012, E2 and all other relevant building codes

etalcraft |



letalcraft

 - CAVITY SYSTEM FOR VERTICAL CLADDING: 20mm NOMINAL THICK (VERTICALLY DRAINING) HORIZONTAL CAVITY SYSTEM WITH BATTENS AS APPLICABLE TO SUPPORT CLADDINGS & FLASHINGS TO NZBC.

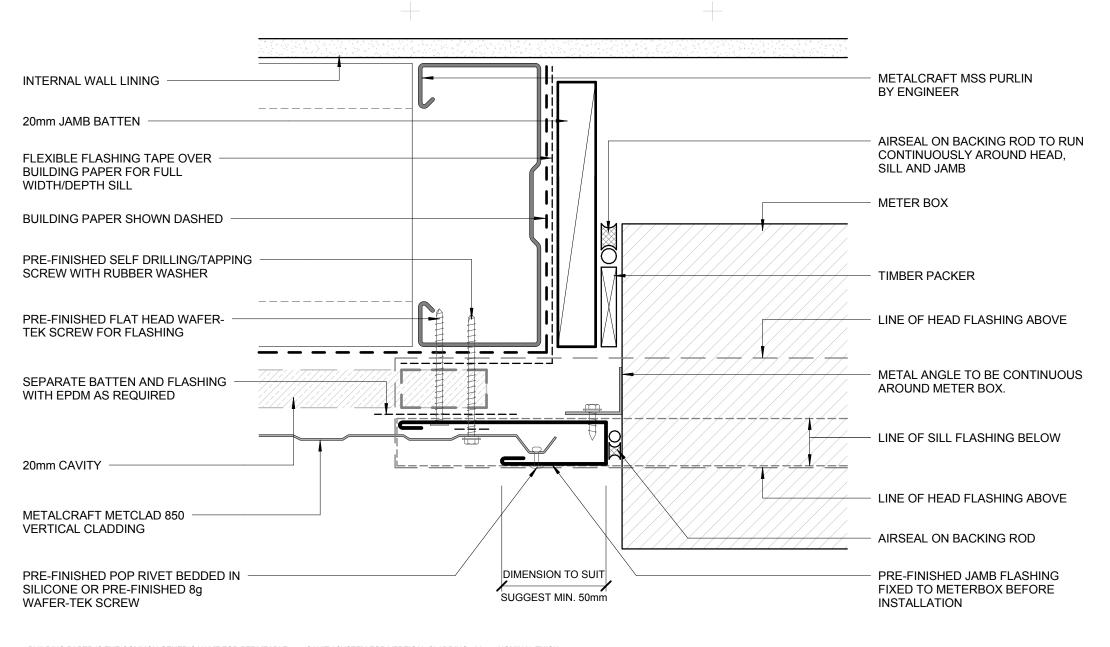
DISCLAIMER:

All details are to be used for indicative purposes only and the designer should consult both the MRM code of pratice version 2.2 /2012, E2 and all other relevant building codes Details of the supporting mechanisms are indicative only. Compliance of the supporting mechanisms is the responsibility of the designer. Construction detail can vary for wall cladding. The underlay is detailed as a single line for simplicity and is indicative only. Building paper type and method of installation should comply with underlay manufacturers recommendations and NZBC regulations.

METERBOX SILL

Metclad 850 COMMERCIAL VERTICAL CLADDING

Reference CVMCL Date 2015 Scale 1:2 Sheet 13/20



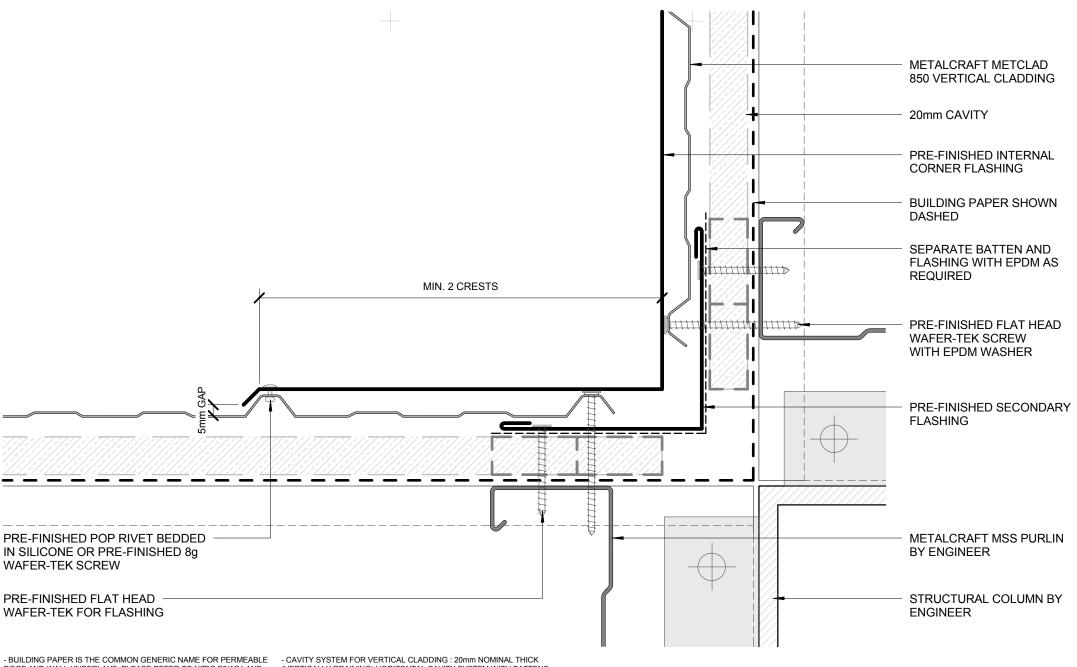
etalcraft

- CAVITY SYSTEM FOR VERTICAL CLADDING : 20mm NOMINAL THICK (VERTICALLY DRAINING) HORIZONTAL CAVITY SYSTEM WITH BATTENS AS APPLICABLE TO SUPPORT CLADDINGS & FLASHINGS TO NZBC.

DISCLAIMER:
All details are to be used for indicative purposes only and the designer should consult both the MRM code of pratice version 2.2 /2012, E2 and all other relevant building codes Details of the supporting mechanisms are indicative only. Compliance of the supporting mechanisms is the responsibility of the designer. Construction detail can vary for wall cladding. The underlay is detailed as a single line for simplicity and is indicative only. Building paper type and method of installation should comply with underlay manufacturers recommendations and NZBC regulations

METERBOX JAMB

Metclad 850 **COMMERCIAL VERTICAL CLADDING**



ROOF AND WALL UNDERLAYS. PLEASE REFER TO NZBC E2/AS1 AND MRM CODE OF PRACTICE VERSION 2.2 /2012.

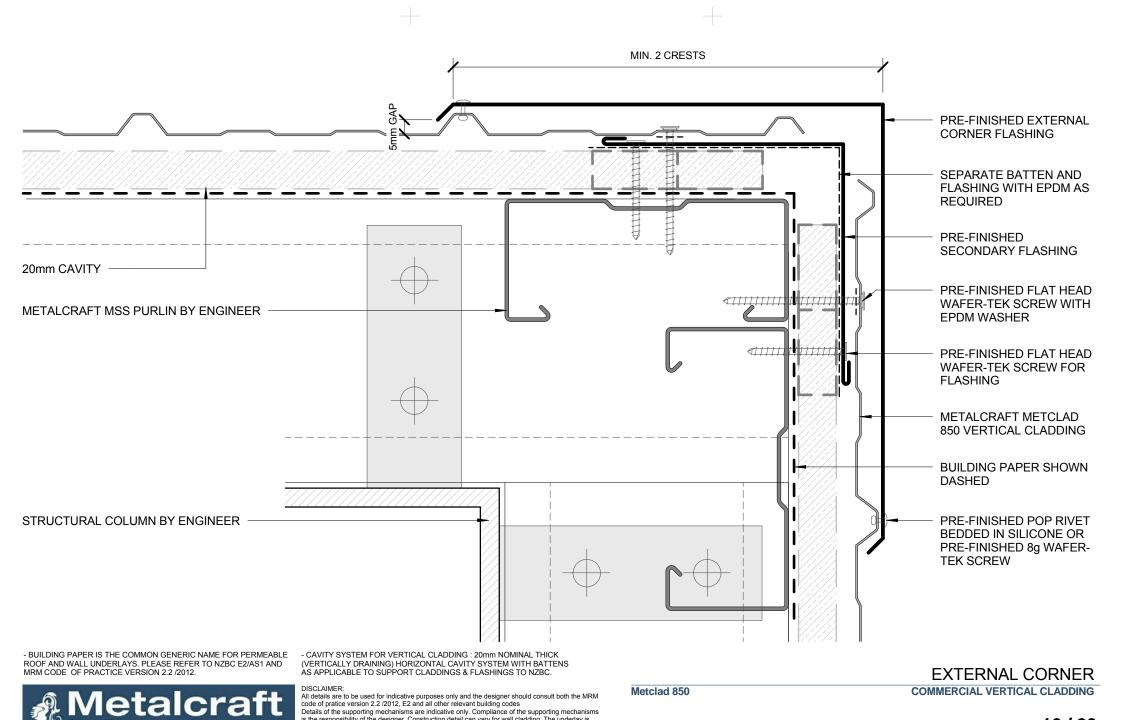
Metalcraft

(VERTICALLY DRAINING) HORIZONTAL CAVITY SYSTEM WITH BATTENS AS APPLICABLE TO SUPPORT CLADDINGS & FLASHINGS TO NZBC.

DISCLAIMER:
All details are to be used for indicative purposes only and the designer should consult both the MRM code of pratice version 2.2 /2012, E2 and all other relevant building codes Details of the supporting mechanisms are indicative only. Compliance of the supporting mechanisms is the responsibility of the designer. Construction detail can vary for wall cladding. The underlay is detailed as a single line for simplicity and is indicative only. Building paper type and method of installation should comply with underlay manufacturers recommendations and NZBC regulations.

INTERNAL CORNER

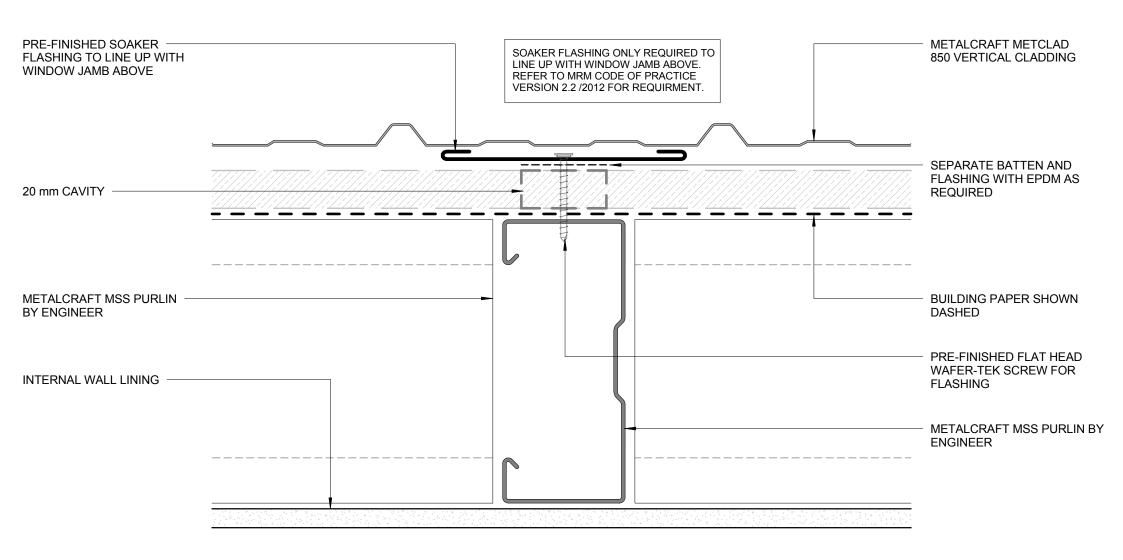
Metclad 850 **COMMERCIAL VERTICAL CLADDING**



is the responsibility of the designer. Construction detail can vary for wall cladding. The underlay is

detailed as a single line for simplicity and is indicative only. Building paper type and method of

installation should comply with underlay manufacturers recommendations and NZBC regulations.



- CAVITY SYSTEM FOR VERTICAL CLADDING: 20mm NOMINAL THICK (VERTICALLY DRAINING) HORIZONTAL CAVITY SYSTEM WITH BATTENS AS APPLICABLE TO SUPPORT CLADDINGS & FLASHINGS TO NZBC.

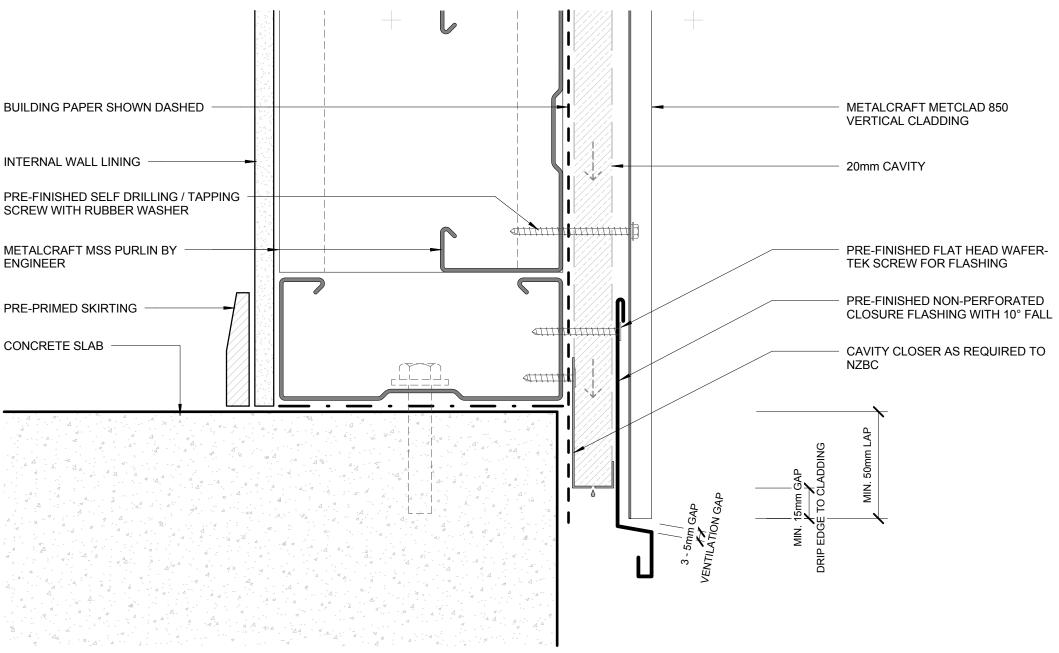


DISCLAIMER:
All details are to be used for indicative purposes only and the designer should consult both the MRM code of pratice version 2.2 /2012, E2 and all other relevant building codes Details of the supporting mechanisms are indicative only. Compliance of the supporting mechanisms is the responsibility of the designer. Construction detail can vary for wall cladding. The underlay is detailed as a single line for simplicity and is indicative only. Building paper type and method of installation should comply with underlay manufacturers recommendations and NZBC regulations.

SOAKER FLASHING

Metclad 850 **COMMERCIAL VERTICAL CLADDING**





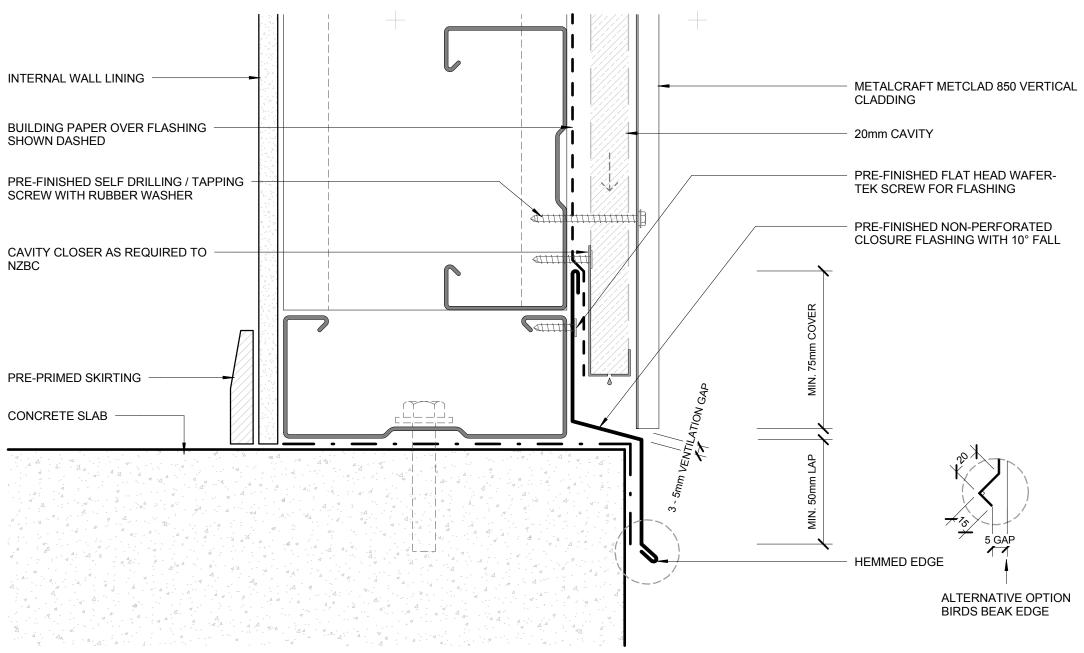
Metalcraft

(VERTICALLY DRAINING) HORIZONTAL CAVITY SYSTEM WITH BATTENS AS APPLICABLE TO SUPPORT CLADDINGS & FLASHINGS TO NZBC.

DISCLAIMER:
All details are to be used for indicative purposes only and the designer should consult both the MRM code of pratice version 2.2 /2012, E2 and all other relevant building codes Details of the supporting mechanisms are indicative only. Compliance of the supporting mechanisms is the responsibility of the designer. Construction detail can vary for wall cladding. The underlay is detailed as a single line for simplicity and is indicative only. Building paper type and method of installation should comply with underlay manufacturers recommendations and NZBC regulations.

BOTTOM OF CLADDING (FLUSH)

Metclad 850 **COMMERCIAL VERTICAL CLADDING**



Metalcraft

(VERTICALLY DRAINING) HORIZONTAL CAVITY SYSTEM WITH BATTENS AS APPLICABLE TO SUPPORT CLADDINGS & FLASHINGS TO NZBC.

DISCLAIMER:
All details are to be used for indicative purposes only and the designer should consult both the MRM code of pratice version 2.2 /2012, E2 and all other relevant building codes
Details of the supporting mechanisms are indicative only. Compliance of the supporting mechanisms is the responsibility of the designer. Construction detail can vary for wall cladding. The underlay is detailed as a single line for simplicity and is indicative only. Building paper type and method of installation should comply with underlay manufacturers recommendations and NZBC regulations

BOTTOM OF CLADDING (RECESSED)

Metclad 850 **COMMERCIAL VERTICAL CLADDING**

FLUSH WINDOW FLASHINGS RECESSED WINDOW FLASHINGS COMPRESSIBLE FOAM SEAL **BEHIND TO FILL** OVERLAP OF **FLASHING METALCRAFT HEAD FLASHING METALCRAFT HEAD FLASHING** METCLAD 850 METCLAD 850 VERTICAL VERTICAL **CLADDING** CLADDING **ALUMINIUM ALUMINIUM** WINDOW WINDOW **JOINERY** JOINERY JAMB FLASHING **JAMB FLASHING** SILL FLASHING SILL FLASHING



DISCLAIMER:
All details are to be used for indicative purposes only and the designer should consult both the MRM code of pratice version 2.2 /2012, E2 and all other relevant building codes
Details of the supporting mechanisms are indicative only. Compliance of the supporting mechanisms is the responsibility of the designer. Construction detail can vary for wall cladding. The underlay is detailed as a single line for simplicity and is indicative only. Building paper type and method of

installation should comply with underlay manufacturers recommendations and NZBC regulations.

Metclad 850

3D WINDOW FLASHINGS COMMERCIAL VERTICAL CLADDING

20 / 20 Reference CVMCL Date 2015