MC760

COMMERCIAL VERTICAL CLADDING

DETAIL LIST

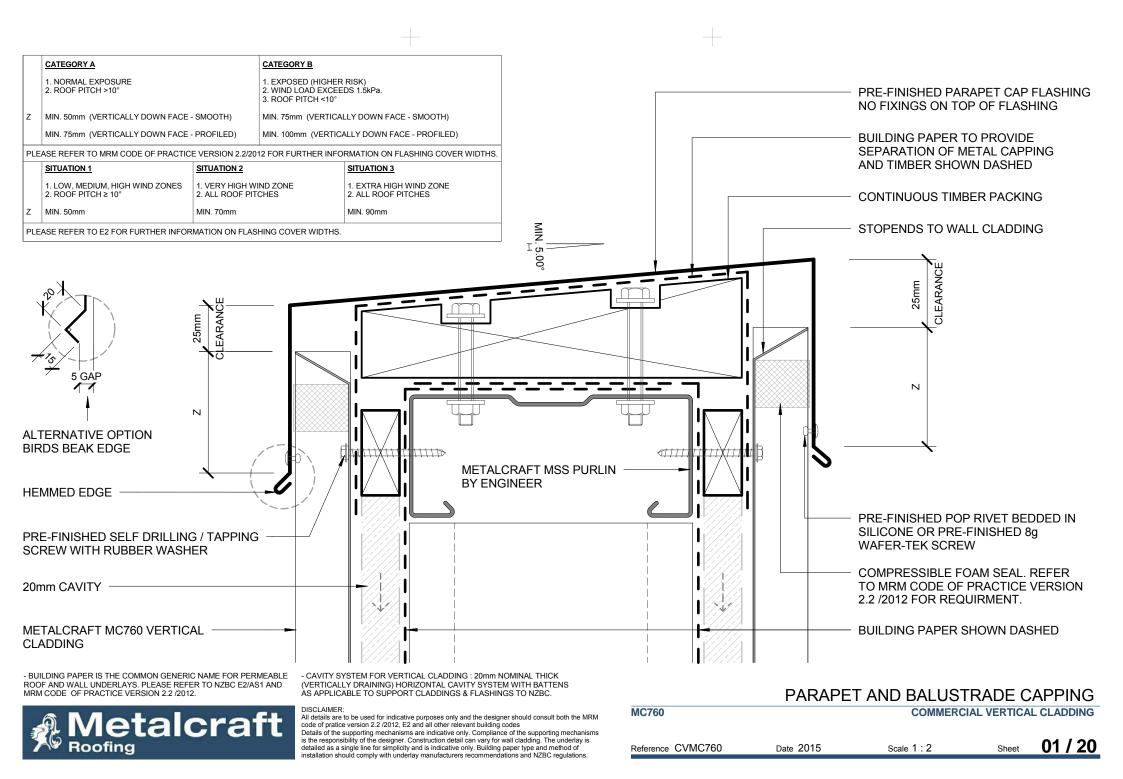
CVMC760

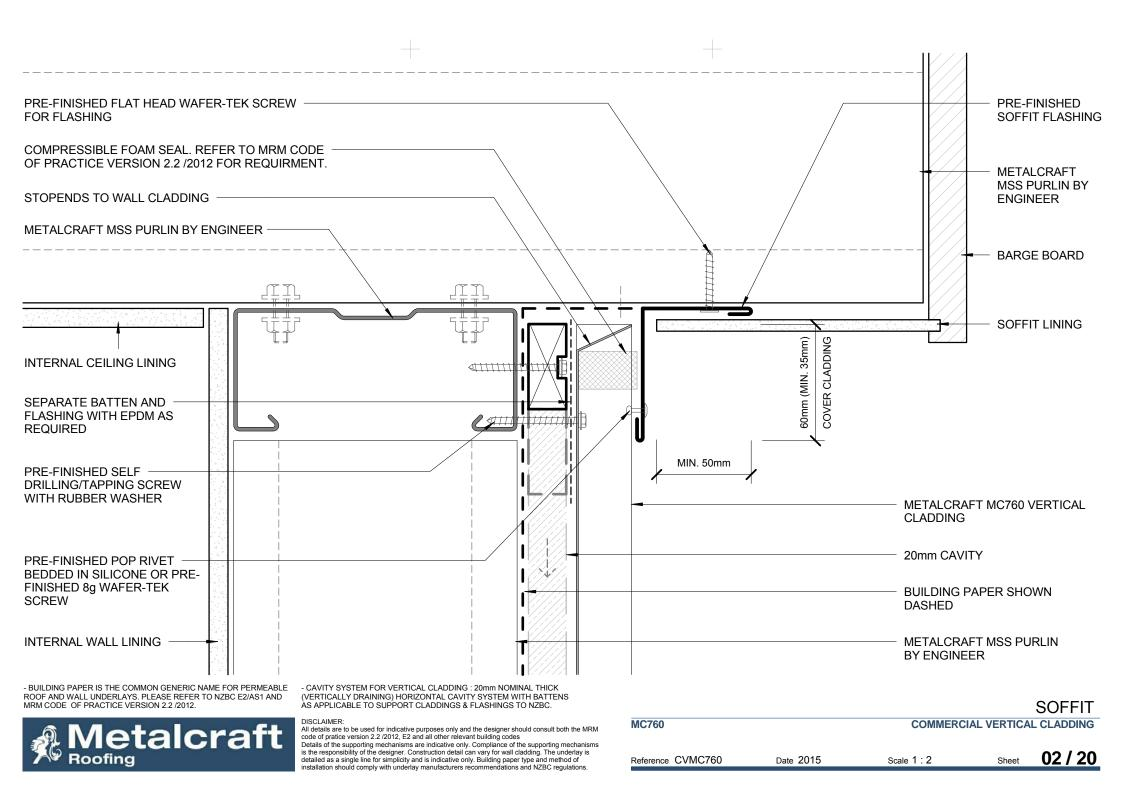
0 / 20	COVER SHEET
01 / 20	PARAPET AND BALUSTRADE CAPPING
)2 / 20	SOFFIT
)3 / 20	FLUSH WINDOW HEAD
04 / 20	FLUSH WINDOW SILL
)5 / 20	FLUSH WINDOW JAMB
)5A / 20	FLUSH WINDOW JAMB ALTERNATIVE OPTION
06 / 20	RECESSED WINDOW HEAD
)7 / 20	RECESSED WINDOW SILL
08 / 20	RECESSED WINDOW JAMB
)8A / 20	RECESSED WINDOW JAMB ALTERNATIVE OPTION
9 / 20	BUTT WINDOW HEAD
0/20	BUTT WINDOW SILL
1 / 20	BUTT WINDOW JAMB
1A / 20	BUTT WINDOW JAMB ALTERNATIVE OPTION
2 / 20	METERBOX HEAD
3 / 20	METERBOX SILL
4 / 20	METERBOX JAMB
5/20	INTERNAL CORNER
6 / 20	EXTERNAL CORNER
7 / 20	SOAKER FLASHING
8/20	BOTTOM OF CLADDING (FLUSH)
9/20	BOTTOM OF CLADDING (RECESSED)
20 / 20	3D WINDOW FLASHINGS

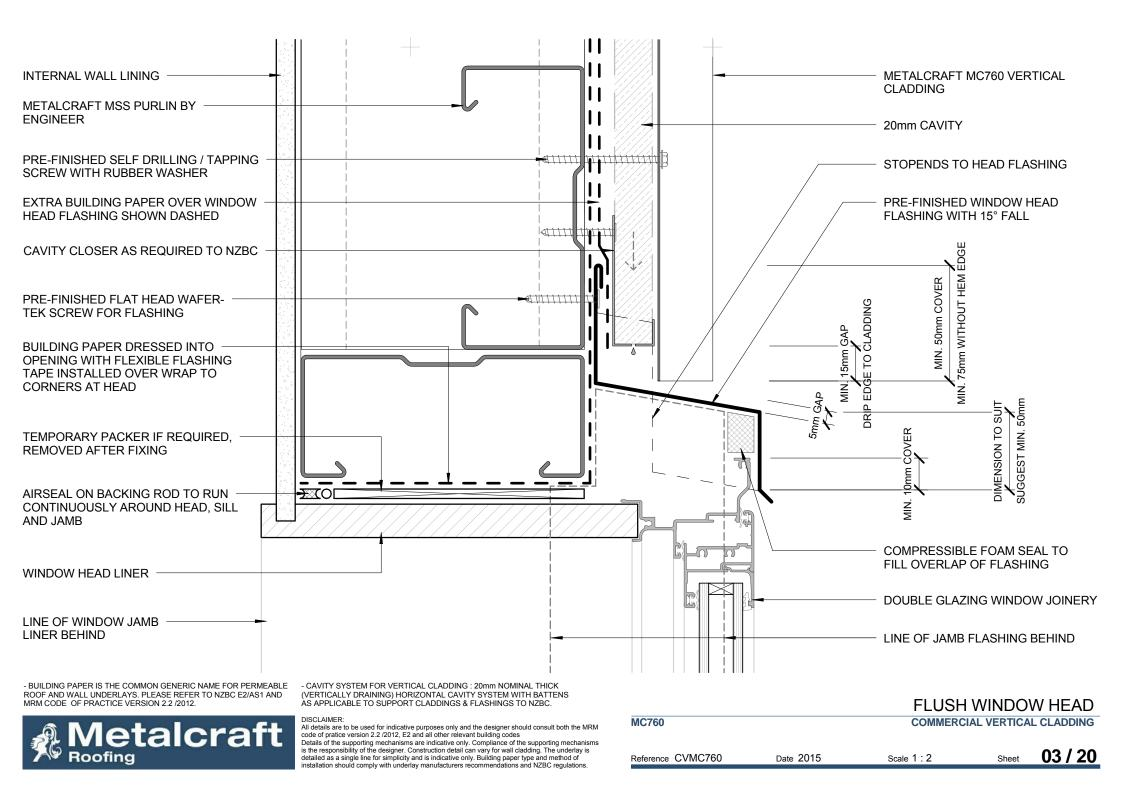
0800 ROOFNZ (0800 766 369) www.metalcraftroofing.co.nz

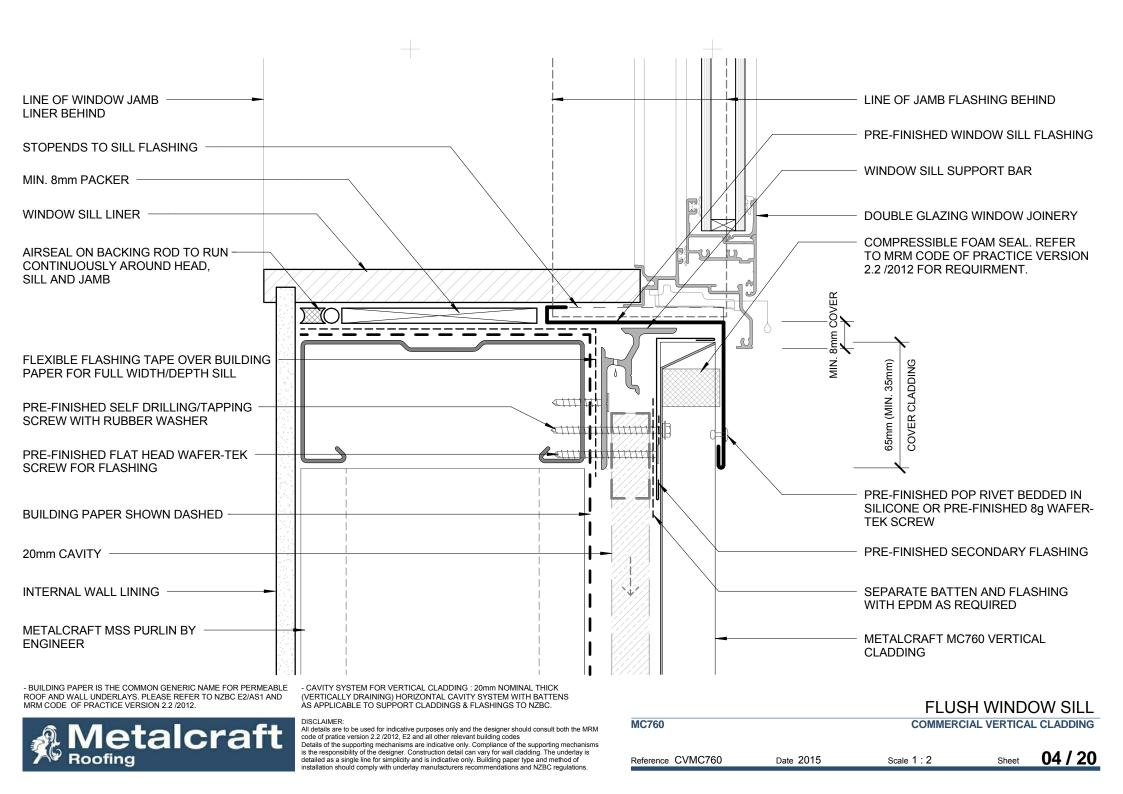
Architectural / Specification Enquiries Ph: 09 274 0408 Mobile: 027 603 1096 Email: Frances.charles@unitedindustries.co.nz

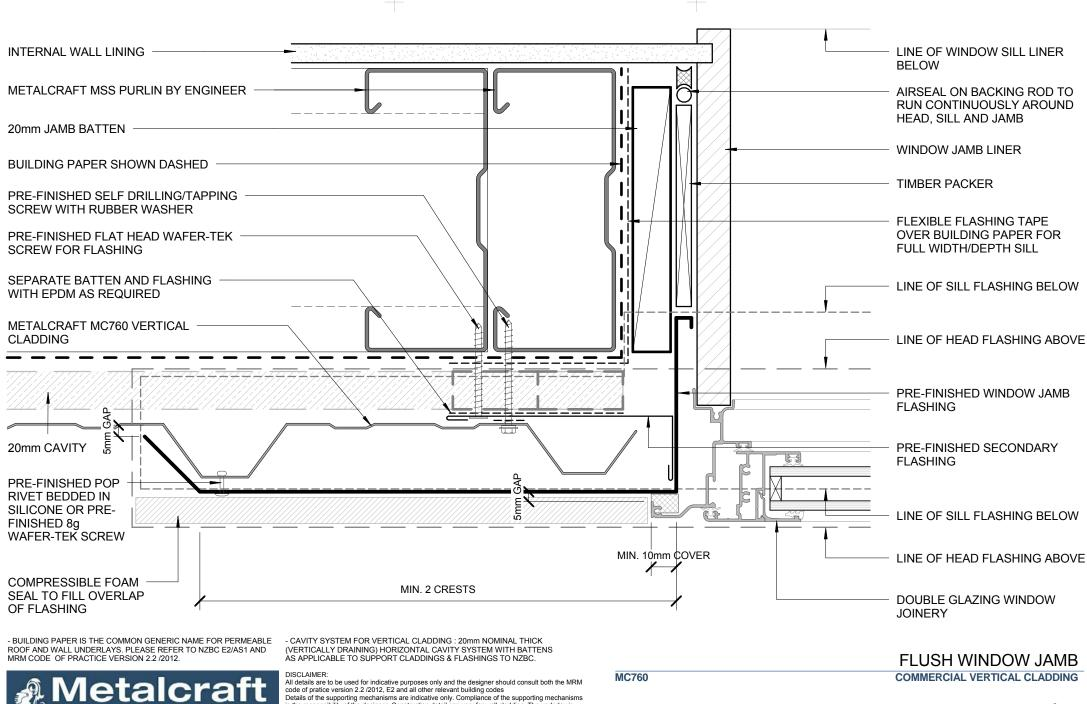












Reference CVMC760

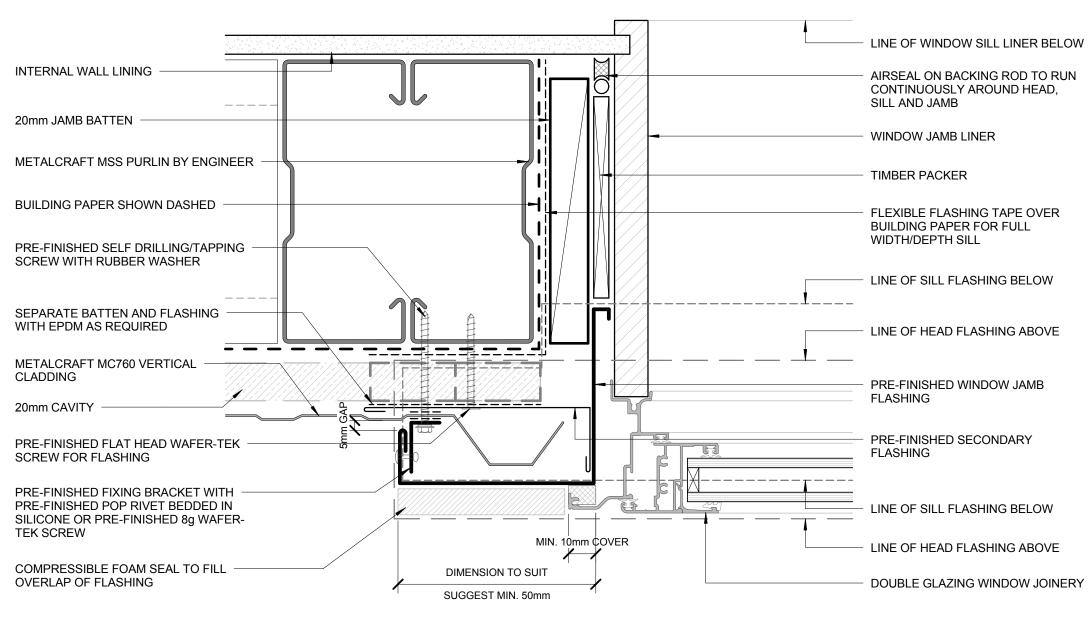
Date 2015

Scale 1:2

05 / 20

Sheet

An details are to be used of inclarive purposes only and the designer strong obtain consult consult of the MRW code of pratice version 2.2 /2012, E2 and all other relevant building codes Details of the supporting mechanisms are indicative only. Compliance of the supporting mechanisms is the responsibility of the designer. Construction detail can vary for wall cladding. The undertay is detailed as a single line for simplicity and is indicative only. Building paper type and method of installation should comply with underlay manufacturers recommendations and NZBC regulations.



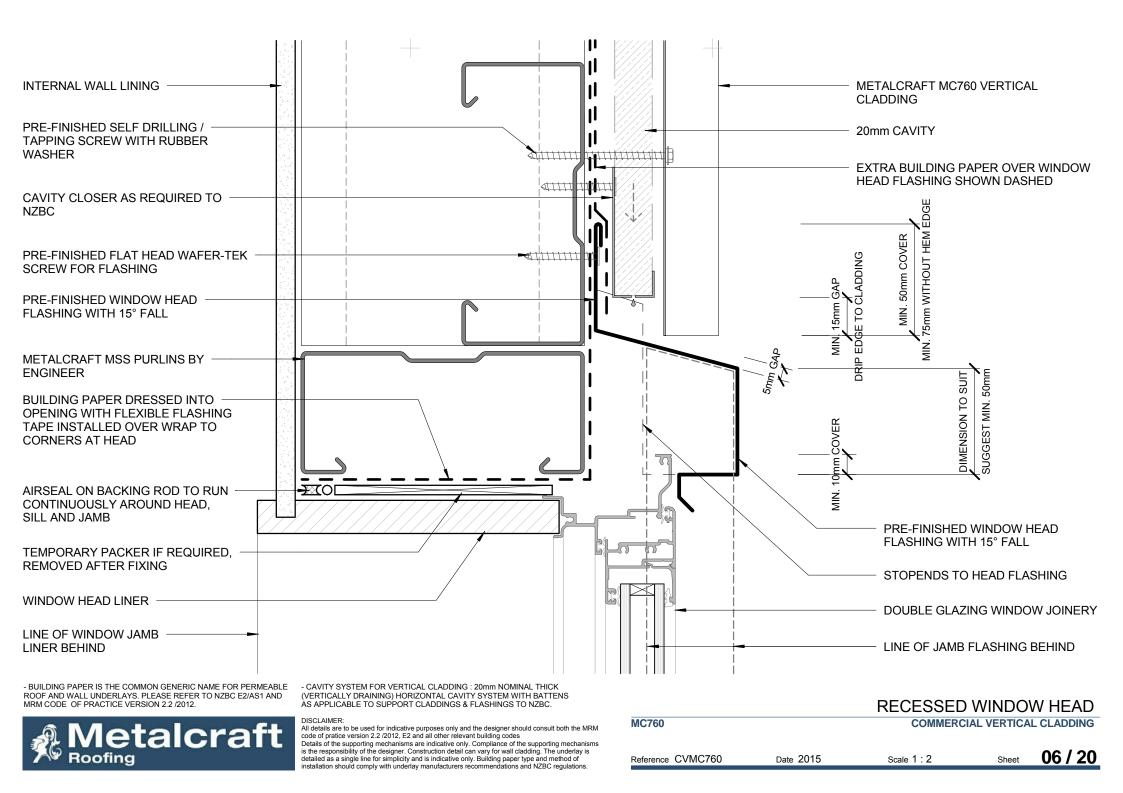
- CAVITY SYSTEM FOR VERTICAL CLADDING : 20mm NOMINAL THICK (VERTICALLY DRAINING) HORIZONTAL CAVITY SYSTEM WITH BATTENS AS APPLICABLE TO SUPPORT CLADDINGS & FLASHINGS TO NZBC.

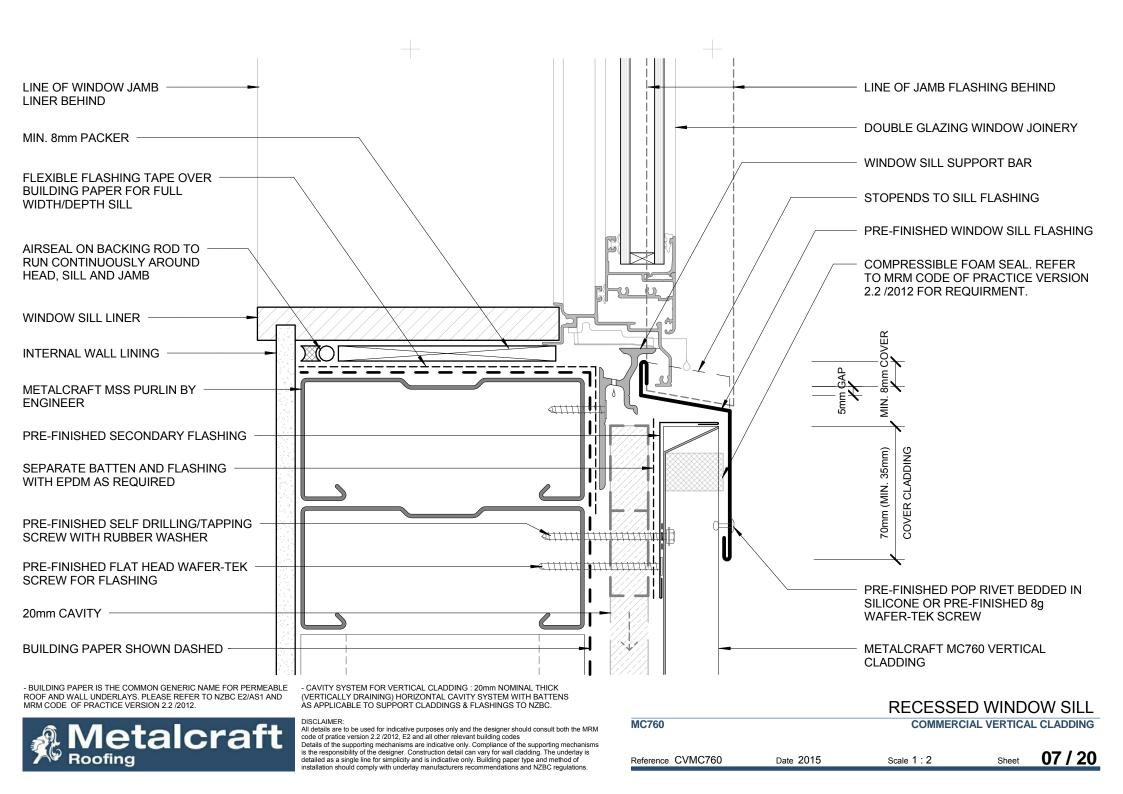
DISCLAIMER:

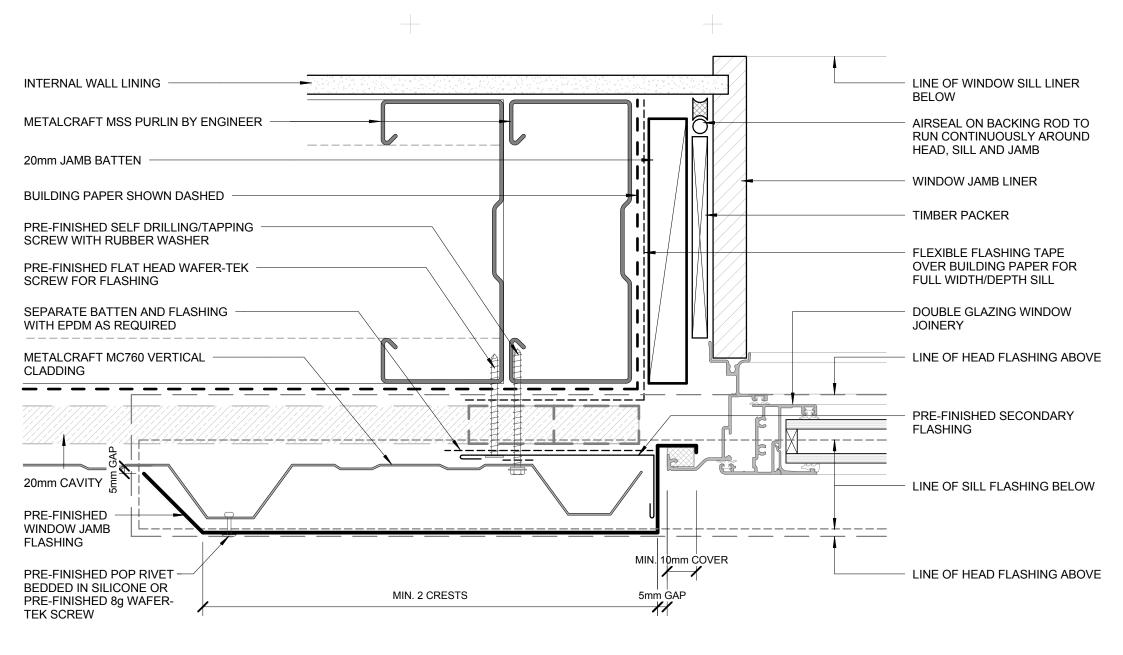


All details are to be used for indicative purposes only and the designer should consult both the MRM code of pratice version 2.2 /2012. E2 and all other relevant building codes Details of the supporting mechanisms are indicative only. Compliance of the supporting mechanisms is the responsibility of the designer. Construction detail can vary for wall cladding. The underlay is detailed as a single line for simplicity and is indicative only. Building paper type and method of installation should comply with underlay manufacturers recommendations and NZBC regulations.

FL	USH WINDOV	V JAIVIB ALTER	NATIVE OPTION
MC760		COMMERCI	AL VERTICAL CLADDING
Reference CVMC760	Date 2015	Scale 1:2	Sheet 05A / 20







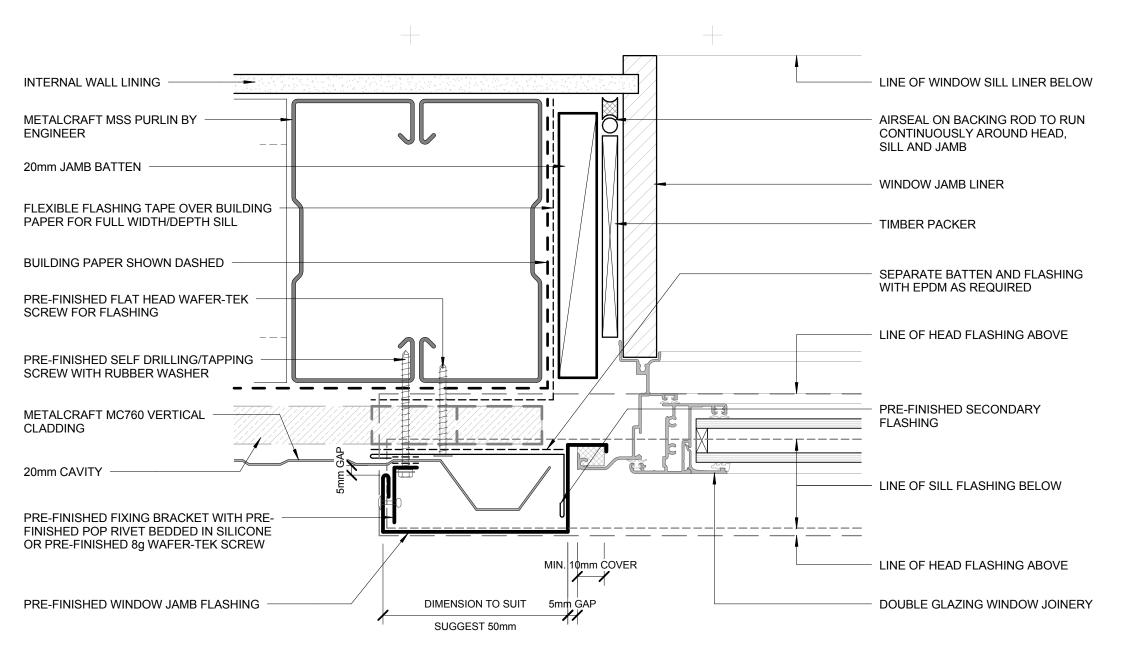
 - CAVITY SYSTEM FOR VERTICAL CLADDING : 20mm NOMINAL THICK (VERTICALLY DRAINING) HORIZONTAL CAVITY SYSTEM WITH BATTENS AS APPLICABLE TO SUPPORT CLADDINGS & FLASHINGS TO NZBC.



ÀS APPLICABLE TO SUPPORT CLADDINGS & FLASHINGS TO NZBC. DISCLAIMER: All details are to be used for indicative purposes only and the designer should consult both the MRM

orde of pratice version 2.2 /2012, E2 and all other relevant building codes Details of the supporting mechanisms are indicative only. Compliance of the supporting mechanisms is the responsibility of the designer. Construction detail can vary for wall cladding. The underlay is detailed as a single line for simplicity and is indicative only. Building paper type and method of installation should comply with underlay manufacturers recommendations and NZBC regulations.

	RECESSED) windo	W JAMB
	COMMERC	CIAL VERTICA	L CLADDING
Date 2015	Scale 1 : 2	Sheet	08 / 20
	Date 2015	COMMERC	Date 2015 Scale 1 : 2 Sheet



 - CAVITY SYSTEM FOR VERTICAL CLADDING : 20mm NOMINAL THICK (VERTICALLY DRAINING) HORIZONTAL CAVITY SYSTEM WITH BATTENS AS APPLICABLE TO SUPPORT CLADDINGS & FLASHINGS TO NZBC.

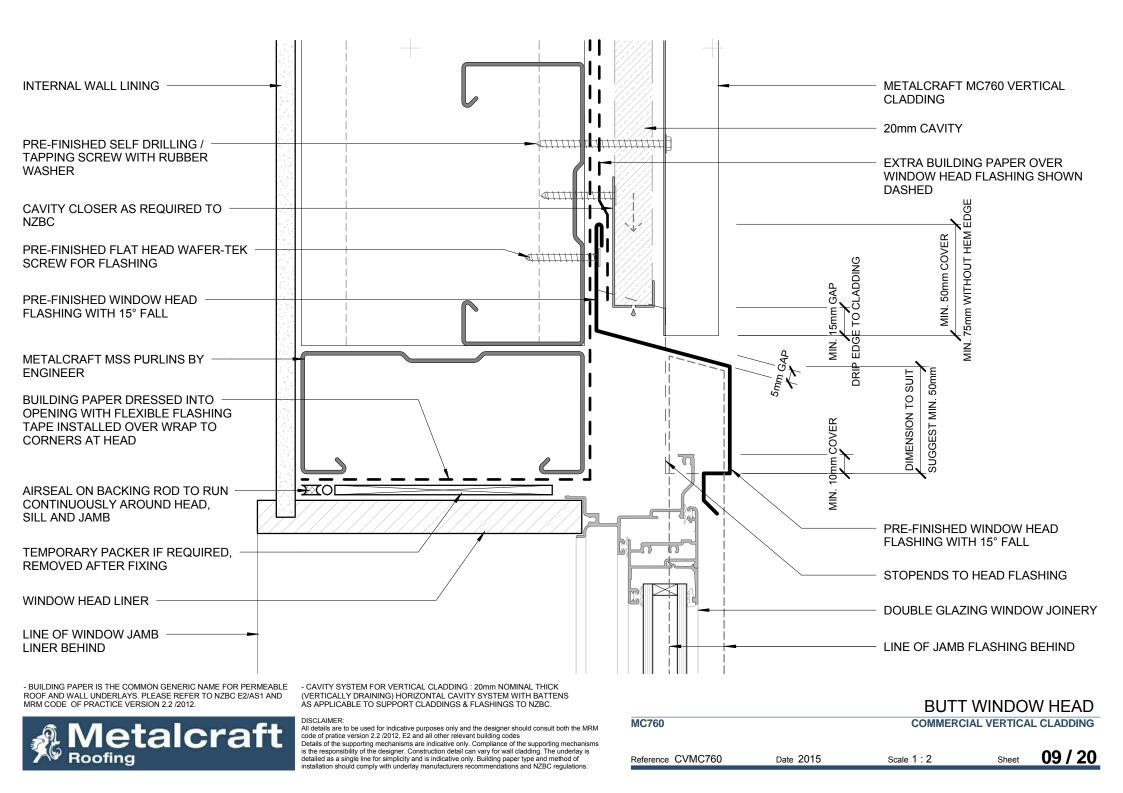
DISCLAIMER:

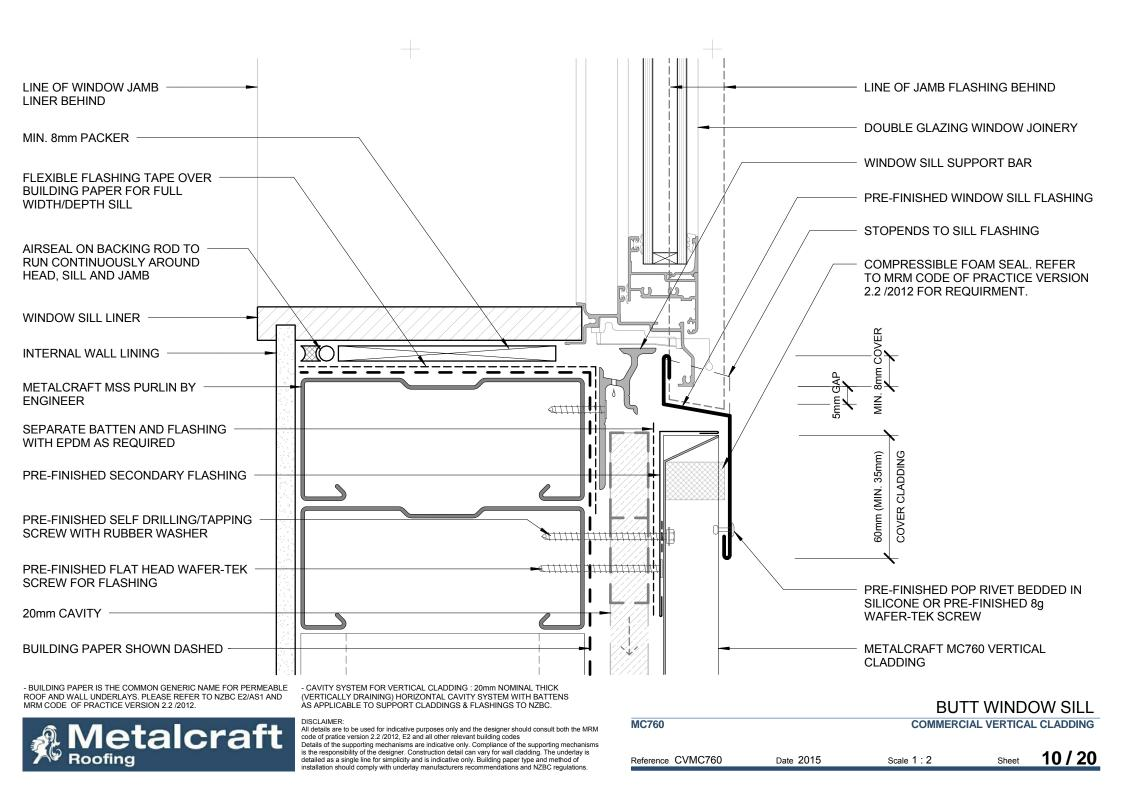


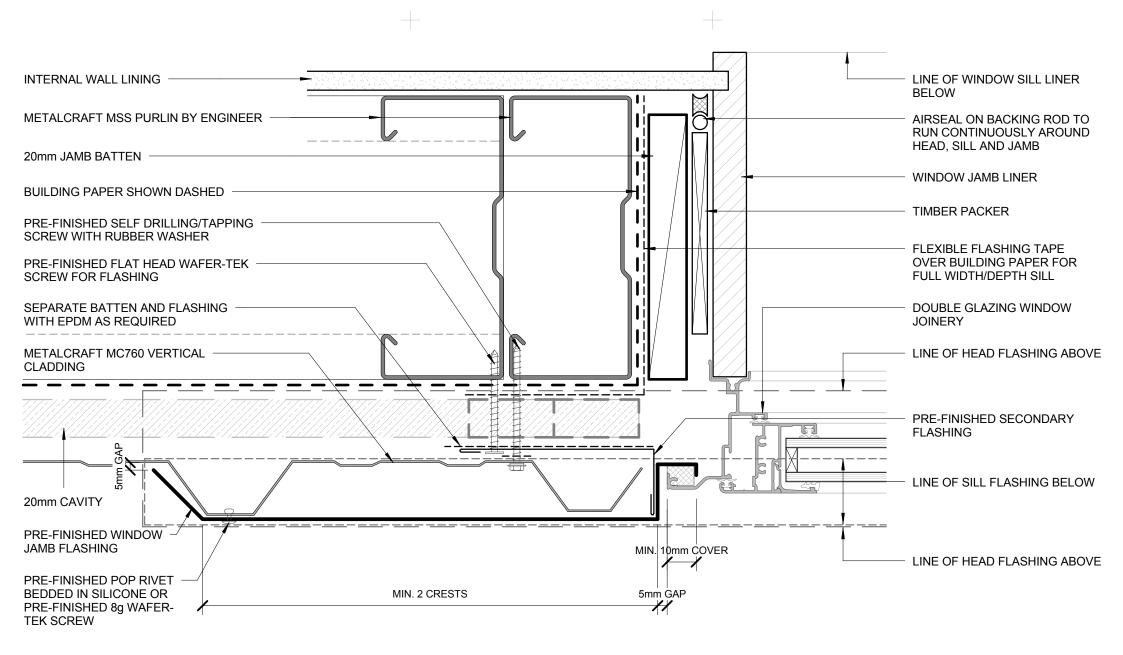
All details are to be used for indicative purposes only and the designer should consult both the MRM code of pratice version 2.2 /2012, E2 and all other relevant building codes Details of the supporting mechanisms are indicative only. Compliance of the supporting mechanisms is the responsibility of the designer. Construction detail can vary for wall cladding. The underlay is detailed as a single line for simplicity and is indicative only. Building paper type and method of installation should comply with underlay manufacturers recommendations and NZBC regulations.

RECESSED WINDOW JAMB ALTERNATIVE OPTION

MC760			IERCIAL VERTICAL CLAI	-
Reference CVMC76	0 Date 2015	Scale 1:2	Sheet 08A	/ 20







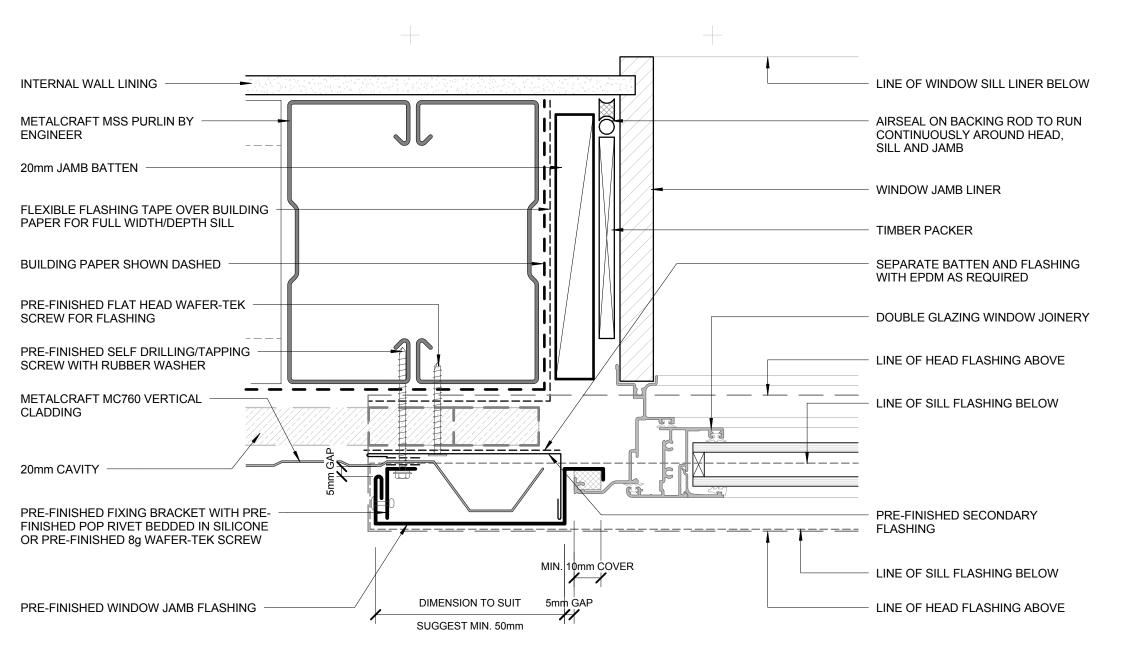
 - CAVITY SYSTEM FOR VERTICAL CLADDING : 20mm NOMINAL THICK (VERTICALLY DRAINING) HORIZONTAL CAVITY SYSTEM WITH BATTENS AS APPLICABLE TO SUPPORT CLADDINGS & FLASHINGS TO NZEC.



DISCLAIMER:

All details are to be used for indicative purposes only and the designer should consult both the MRM code of pratice version 2.2 /2012, E2 and all other relevant building codes Details of the supporting mechanisms are indicative only. Compliance of the supporting mechanisms is the responsibility of the designer. Construction detail can vary for wall cladding. The undertay is detailed as a single line for simplicity and is indicative only. Building paper type and method of installation should comply with underlay manufacturers recommendations and NZBC regulations.





MC760

- BUILDING PAPER IS THE COMMON GENERIC NAME FOR PERMEABLE ROOF AND WALL UNDERLAYS. PLEASE REFER TO NZBC E2/AS1 AND MRM CODE OF PRACTICE VERSION 2.2 /2012. CAVITY SYSTEM FOR VERTICAL CLADDING : 20mm NOMINAL THICK (VERTICALLY DRAINING) HORIZONTAL CAVITY SYSTEM WITH BATTENS AS APPLICABLE TO SUPPORT CLADDINGS & FLASHINGS TO NZBC.

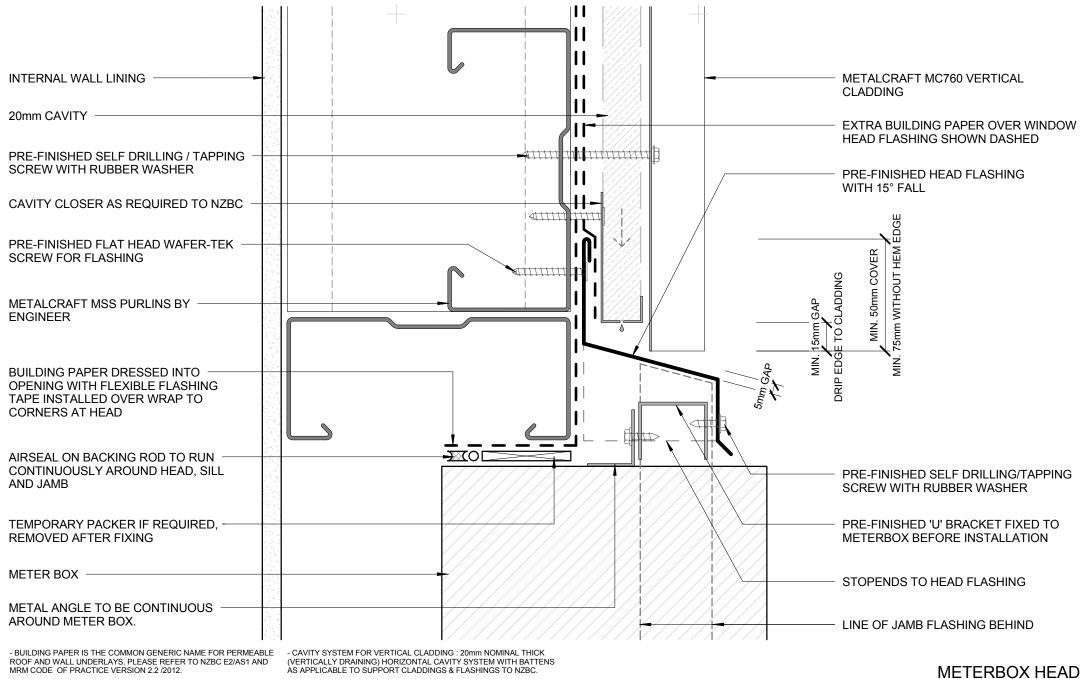
DISCLAIMER:



All details are to be used for indicative purposes only and the designer should consult both the MRM code of pratice version 2.2 /2012, E2 and all other relevant building codes Details of the supporting mechanisms are indicative only. Compliance of the supporting mechanisms is the responsibility of the designer. Construction detail can vary for wall cladding. The undertay is detailed as a single line for simplicity and is indicative only. Building paper type and method of installation should comply with underlay manufacturers recommendations and NZBC regulations.

BUTT WINDOW JAMB ALTERNATIVE OPTION COMMERCIAL VERTICAL CLADDING

Reference CVMC760 Date 2015 Scale 1 : 2 Sheet 11A / 20

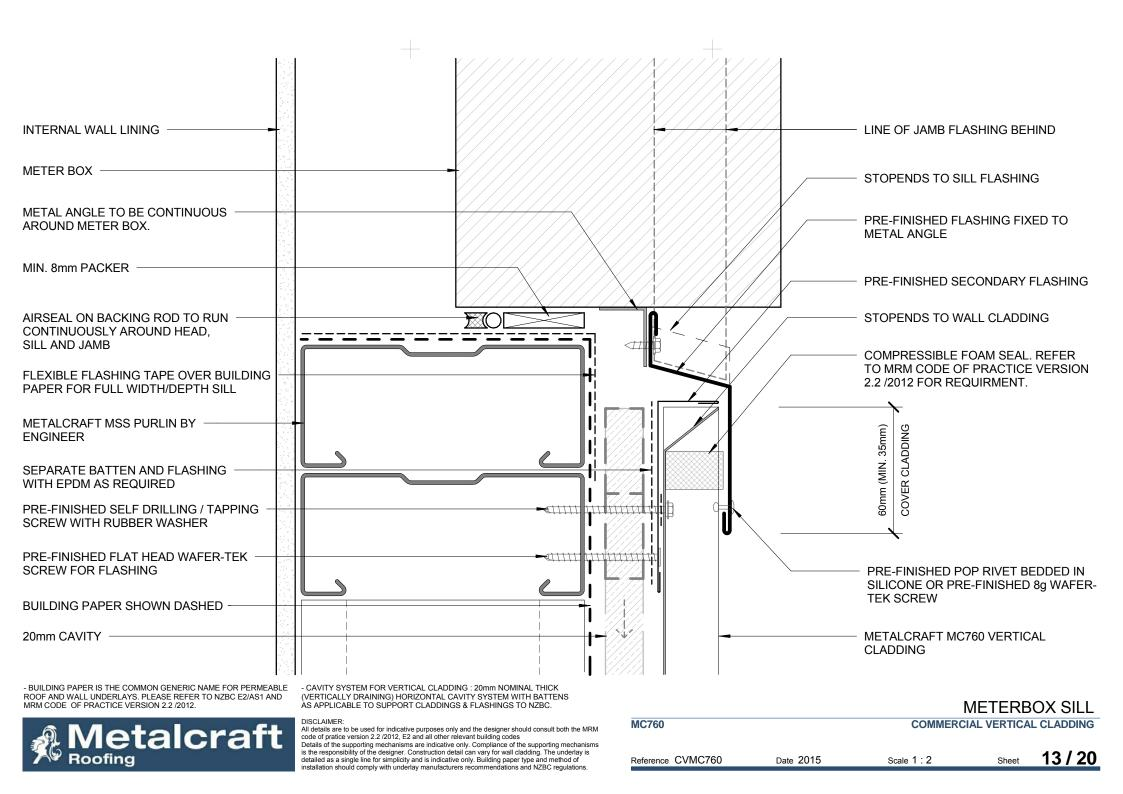


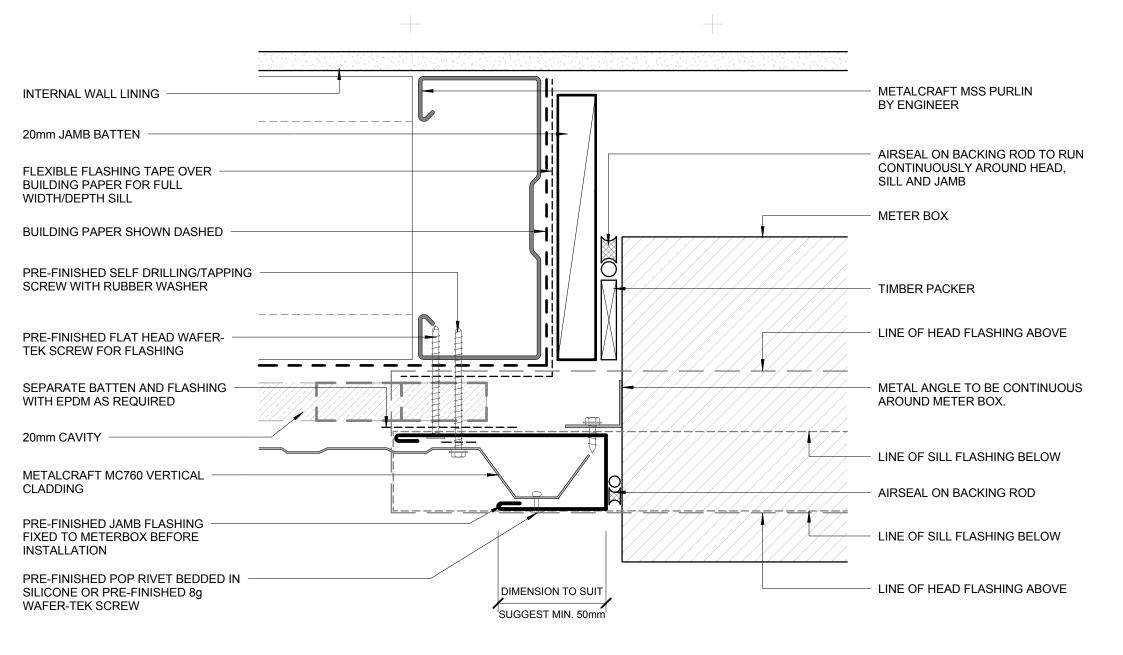
Metalcraft

AS APPLICABLE TO SUPPORT CLADDINGS & FLASHINGS TO NZBC. DISCLAIMER: All details are to be used for indicative purposes only and the designer should consult both the MRM code of pratice version 2.2 /2012, E2 and all other relevant building codes

Code of pratice version 2.2 /2012, E2 and all other relevant building codes Details of the supporting mechanisms are indicative only. Compliance of the supporting mechanisms is the responsibility of the designer. Construction detail can vary for wall cladding. The undertay is detailed as a single line for simplicity and is indicative only. Building paper type and method of installation should comply with underlay manufacturers recommendations and NZBC regulations.

Reference CVMC760 Date 2015 Scale 1 : 2 Sheet 12/	/IC760			COMMERCIAL V	ERTICAL	CLADDIN
	Reference	CVMC760	Date 2015	Scale 1 : 2	Sheet	12/2





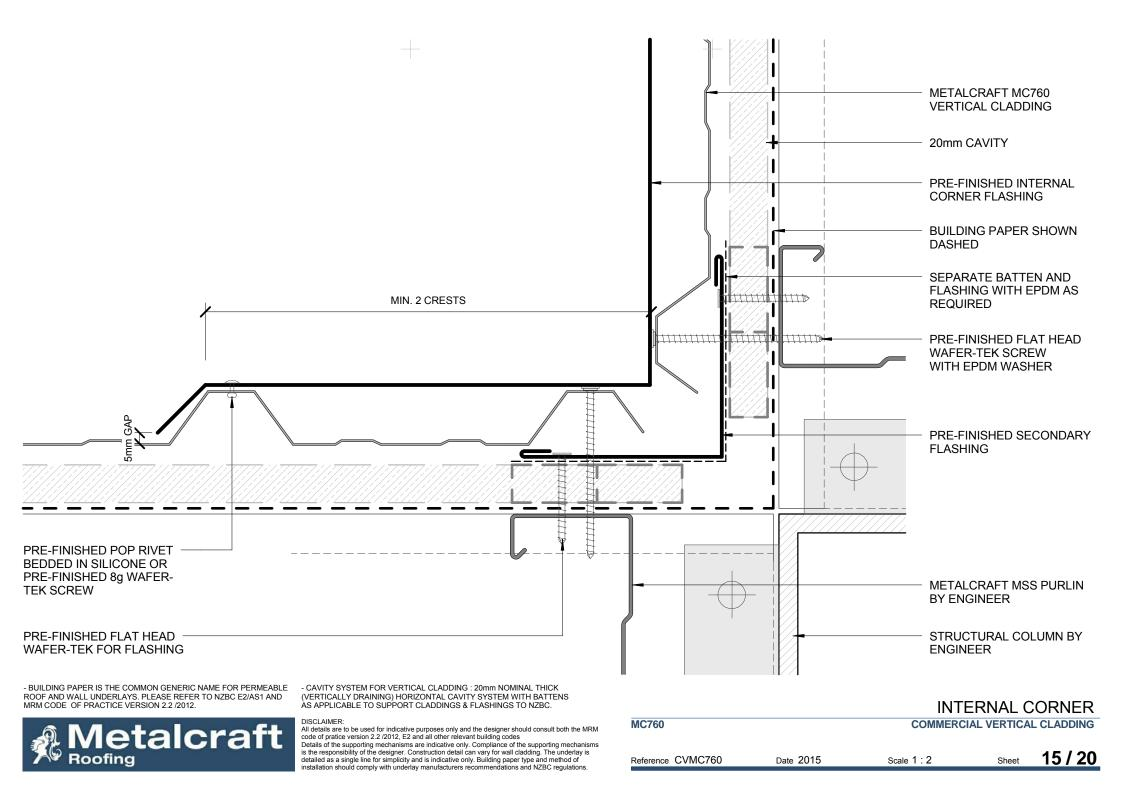
 - CAVITY SYSTEM FOR VERTICAL CLADDING : 20mm NOMINAL THICK (VERTICALLY DRAINING) HORIZONTAL CAVITY SYSTEM WITH BATTENS AS APPLICABLE TO SUPPORT CLADDINGS & FLASHINGS TO NZBC.

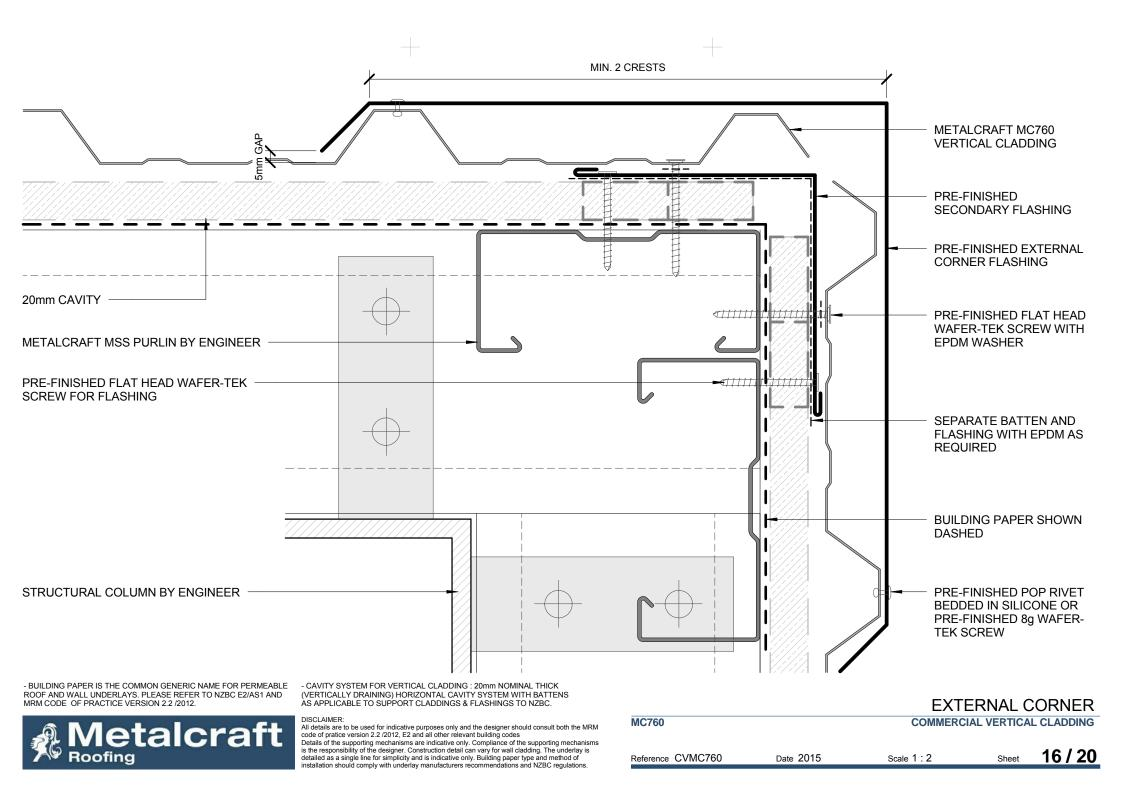


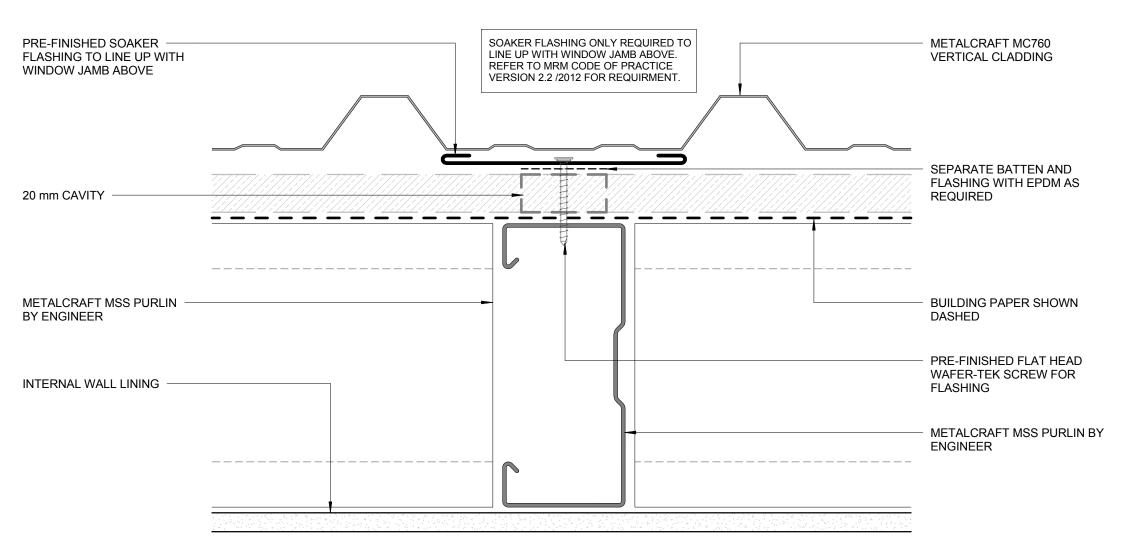
DISCLAIMER:

All details are to be used for indicative purposes only and the designer should consult both the MRM code of pratice version 2.2 /2012, E2 and all other relevant building codes Details of the supporting mechanisms are indicative only. Compliance of the supporting mechanisms is the responsibility of the designer. Construction detail can vary for wall cladding. The undertay is detailed as a single line for simplicity and is indicative only. Building paper type and method of installation should comply with underlay manufacturers recommendations and NZBC regulations.

		M	FIERBC)X JAMB
MC760		COMMERC	IAL VERTICA	L CLADDING
Reference CVMC760	Date 2015	Scale 1 : 2	Sheet	14 / 20





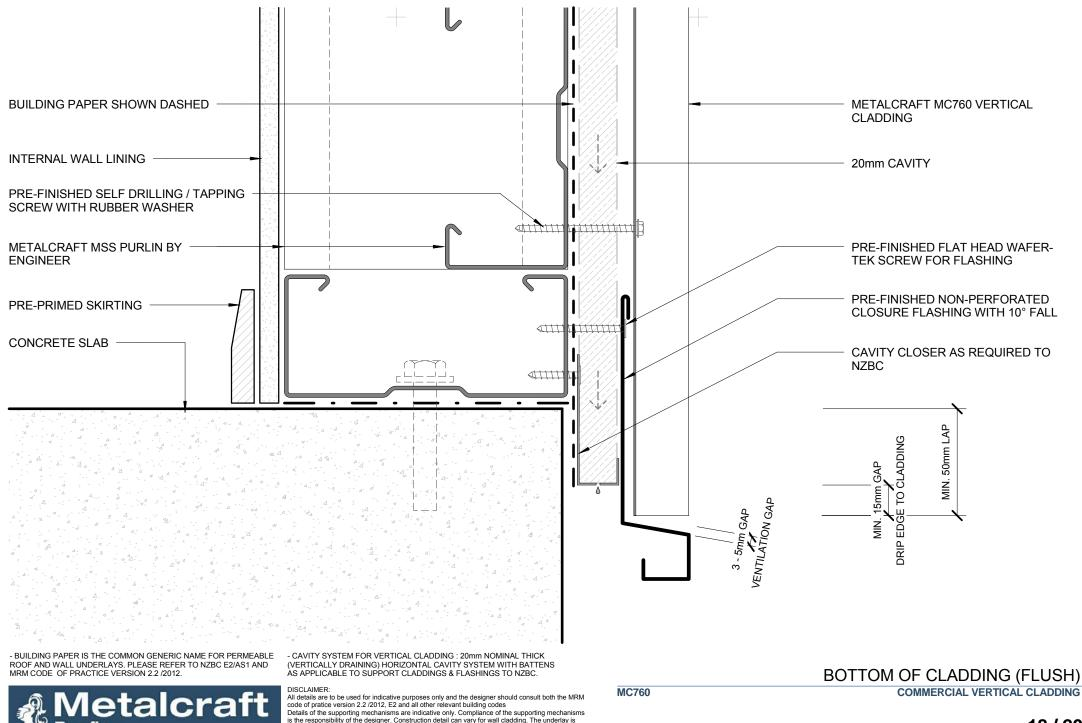


- CAVITY SYSTEM FOR VERTICAL CLADDING : 20mm NOMINAL THICK (VERTICALLY DRAINING) HORIZONTAL CAVITY SYSTEM WITH BATTENS AS APPLICABLE TO SUPPORT CLADDINGS & FLASHINGS TO NZBC.

Metalcraft Roofing

DISCLAIMER: All details are to be used for indicative purposes only and the designer should consult both the MRM code of pratice version 2.2./2012, E2 and all other relevant building codes Details of the supporting mechanisms are indicative only. Compliance of the supporting mechanisms is the responsibility of the designer. Construction detail can vary for wall cladding. The underlay is detailed as a single line for simplicity and is indicative only. Building paper type and method of installation should comply with underlay manufacturers recommendations and NZBC regulations.

		SO	AKER FL	ASHING
MC760		COMMERC	CIAL VERTICA	L CLADDING
Reference CVMC760	Date 2015	Scale 1 : 2	Sheet	17 / 20

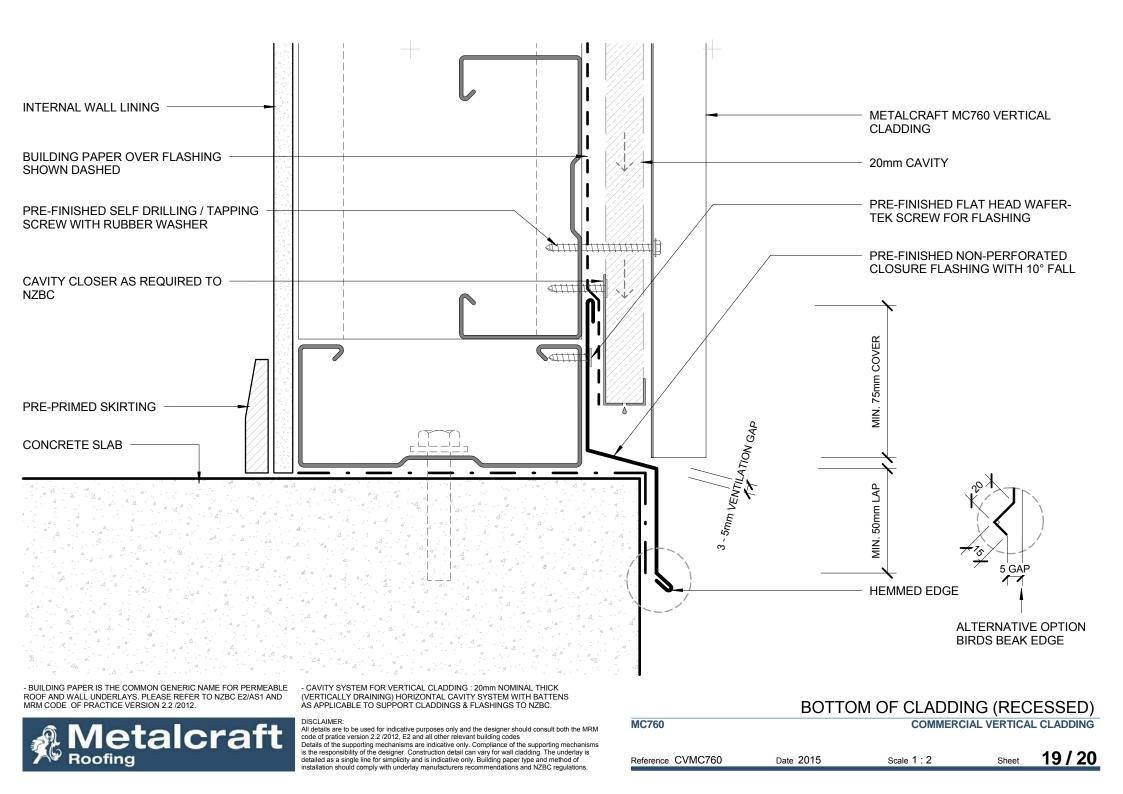


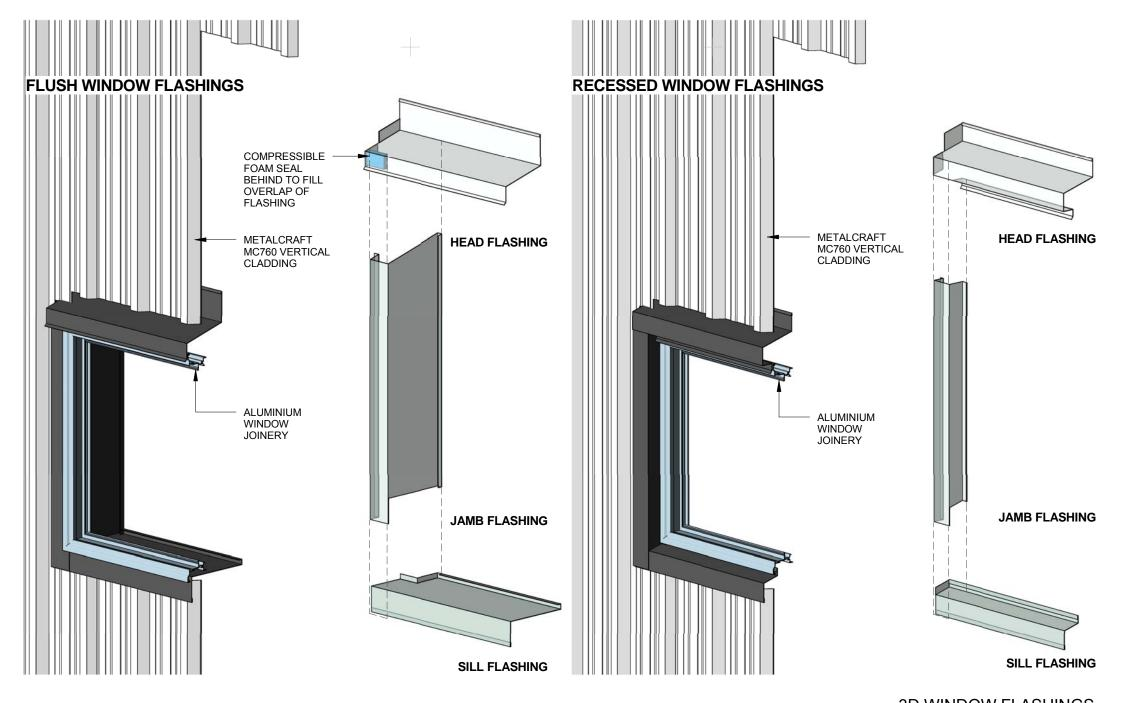
Reference CVMC760

is the responsibility of the designer. Construction detail can vary for wall cladding. The underlay is detailed as a single line for simplicity and is indicative only. Building paper type and method of installation should comply with underlay manufacturers recommendations and NZBC regulations.

Roofing

18/20 Date 2015 Scale 1:2 Sheet





DISCLAIMER: All details are to be used for indicative purposes only and the designer should consult both the MRM code of pratice version 2.2 /2012, E2 and all other relevant building codes Details of the supporting mechanisms are indicative only. Compliance of the supporting mechanisms is the responsibility of the designer. Construction detail can vary for wall cladding. The underlay is detailed as a single line for simplicity and is indicative only. Building paper type and method of installation should comply with underlay manufacturers recommendations and NZBC regulations.

			IDOW FLA	
MC760		COMME	RCIAL VERTICA	L CLADDING
Reference CVMC760	Date 2015	Scale	Sheet	20 / 20