MC760

COVER SHEET

RESIDENTIAL VERTICAL CLADDING

DETAIL LIST

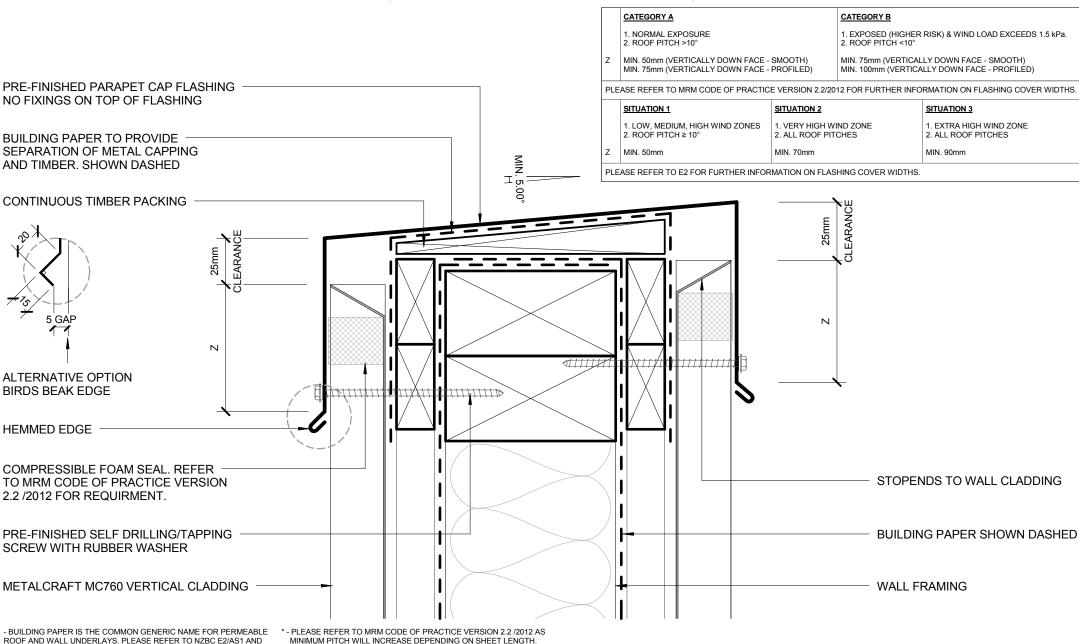
00 / 20

01 / 20 PARAPET AND BALUSTRADE CAPPING 02 / 20 SOFFIT 03 / 20 **FLUSH WINDOW HEAD FLUSH WINDOW SILL** 04 / 20 05 / 20 **FLUSH WINDOW JAMB** 05A / 20 FLUSH WINDOW JAMB ALTERNATIVE OPTION 06 / 20 RECESSED WINDOW HEAD 07 / 20 RECESSED WINDOW SILL 08 / 20 **RECESSED WINDOW JAMB** 08A / 20 RECESSED WINDOW JAMB ALTERNATIVE OPTION 09 / 20 **BUTT WINDOW HEAD** 10 / 20 **BUTT WINDOW SILL** 11 / 20 **BUTT WINDOW JAMB** 11A / 20 **BUTT WINDOW JAMB ALTERNATIVE OPTION** 12 / 20 **METERBOX HEAD METERBOX SILL** 13 / 20 **METERBOX JAMB** 14 / 20 INTERNAL CORNER 15 / 20 16 / 20 **EXTERNAL CORNER** 17 / 20 **SOAKER FLASHING** 18 / 20 **BOTTOM OF CLADDING (FLUSH)** 19 / 20 **BOTTOM OF CLADDING (RECESSED)** 20 / 20 3D WINDOW FLASHINGS

> 0800 ROOFNZ (0800 766 369) www.metalcraftroofing.co.nz

Architectural / Specification Enquiries
Ph: 09 274 0408
Mobile: 027 603 1096
Email: Frances.charles@unitedindustries.co.nz





Metalcraft

MRM CODE OF PRACTICE VERSION 2.2 /2012.

MINIMUM PITCH WILL INCREASE DEPENDING ON SHEET LENGTH.

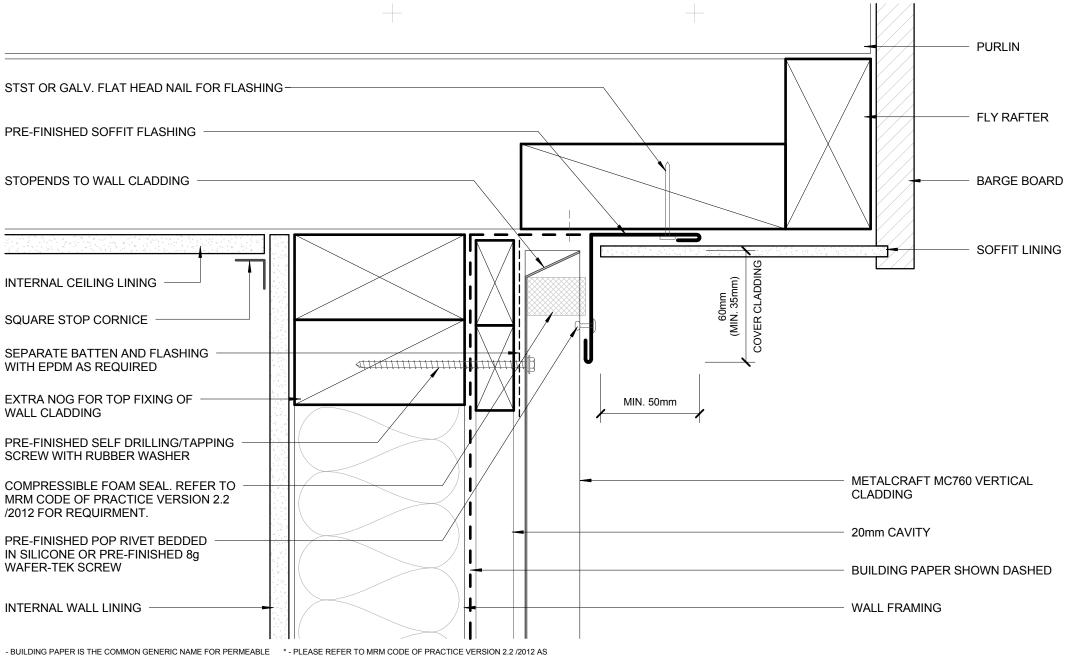
DISCLAIMER:
All details are to be used for indicative purposes only and the designer should consult both the MRM code of pratice version 2.2 /2012, E2 and all other relevant building codes
Details of the supporting mechanisms are indicative only. Compliance of the supporting mechanisms is the responsibility of the designer. Construction detail can vary for wall cladding. The underlay is detailed as a single line for simplicity and is indicative only. Building paper type and method of installation should comply with underlay manufacturers recommendations and NZBC regulations

PARAPET AND BALUSTRADE CAPPING

MC760

RESIDENTIAL VERTICAL CLADDING

01 / 20



ROOF AND WALL UNDERLAYS. PLEASE REFER TO NZBC E2/AS1 AND MRM CODE OF PRACTICE VERSION 2.2 /2012.

Metalcraft

MINIMUM PITCH WILL INCREASE DEPENDING ON SHEET LENGTH.

DISCLAIMER:
All details are to be used for indicative purposes only and the designer should consult both the MRM code of pratice version 2.2 /2012, E2 and all other relevant building codes Details of the supporting mechanisms are indicative only. Compliance of the supporting mechanisms is the responsibility of the designer. Construction detail can vary for wall cladding. The underlay is detailed as a single line for simplicity and is indicative only. Building paper type and method of installation should comply with underlay manufacturers recommendations and NZBC regulations

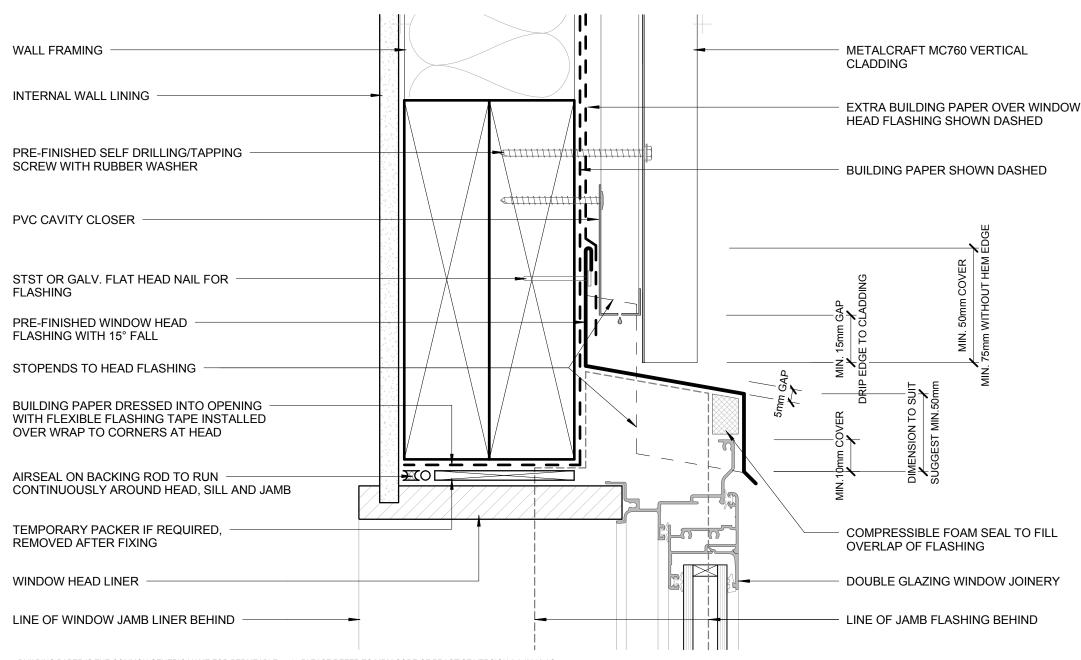
MC760

RESIDENTIAL VERTICAL CLADDING

Reference RVMC760 Date 2014 Scale 1:2

02 / 20

SOFFIT



MC760

- BUILDING PAPER IS THE COMMON GENERIC NAME FOR PERMEABLE ROOF AND WALL UNDERLAYS. PLEASE REFER TO NZBC E2/AS1 AND MRM CODE OF PRACTICE VERSION 2.2 /2012.

* - PLEASE REFER TO MRM CODE OF PRACTICE VERSION 2.2 /2012 AS MINIMUM PITCH WILL INCREASE DEPENDING ON SHEET LENGTH.

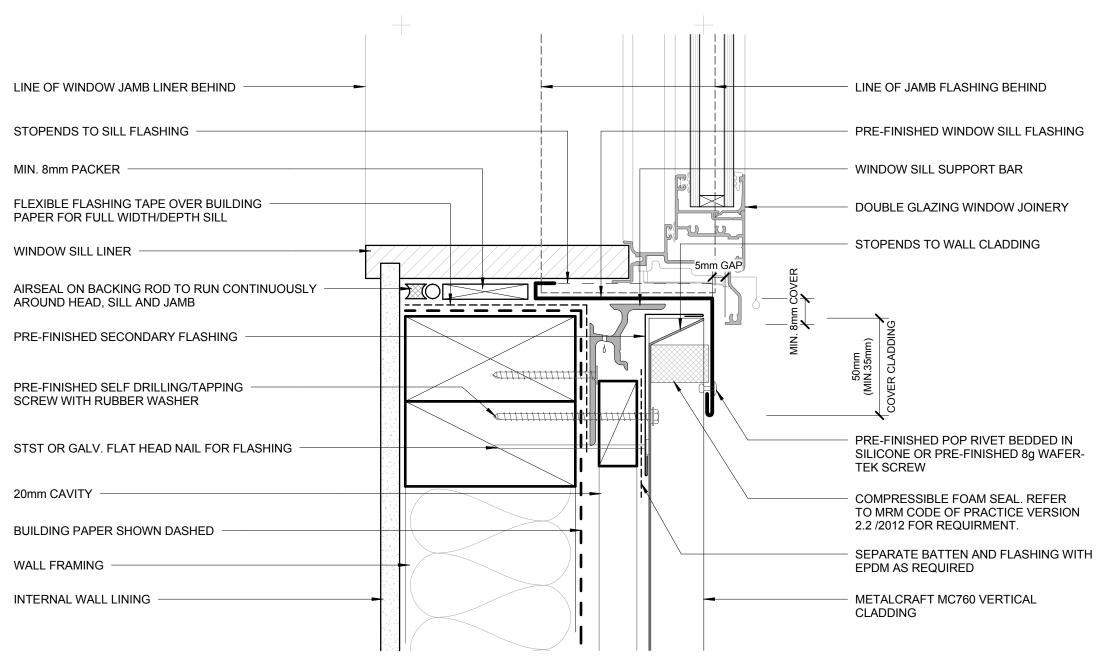


DISCLAIMER:
All details are to be used for indicative purposes only and the designer should consult both the MRM code of pratice version 2.2 /2012, E2 and all other relevant building codes
Details of the supporting mechanisms are indicative only. Compliance of the supporting mechanisms is the responsibility of the designer. Construction detail can vary for wall cladding. The underlay is detailed as a single line for simplicity and is indicative only. Building paper type and method of installation should comply with underlay manufacturers recommendations and NZBC regulations

FLUSH WINDOW HEAD

RESIDENTIAL VERTICAL CLADDING





* - PLEASE REFER TO MRM CODE OF PRACTICE VERSION 2.2 /2012 AS MINIMUM PITCH WILL INCREASE DEPENDING ON SHEET LENGTH.

DISCLAIMER:
All details are to be used for indicative purposes only and the designer should consult both the MRM code of pratice version 2.2 /2012, E2 and all other relevant building codes Details of the supporting mechanisms are indicative only. Compliance of the supporting mechanisms is the responsibility of the designer. Construction detail can vary for wall cladding. The underlay is detailed as a single line for simplicity and is indicative only. Building paper type and method of installation should comply with underlay manufacturers recommendations and NZBC regulations

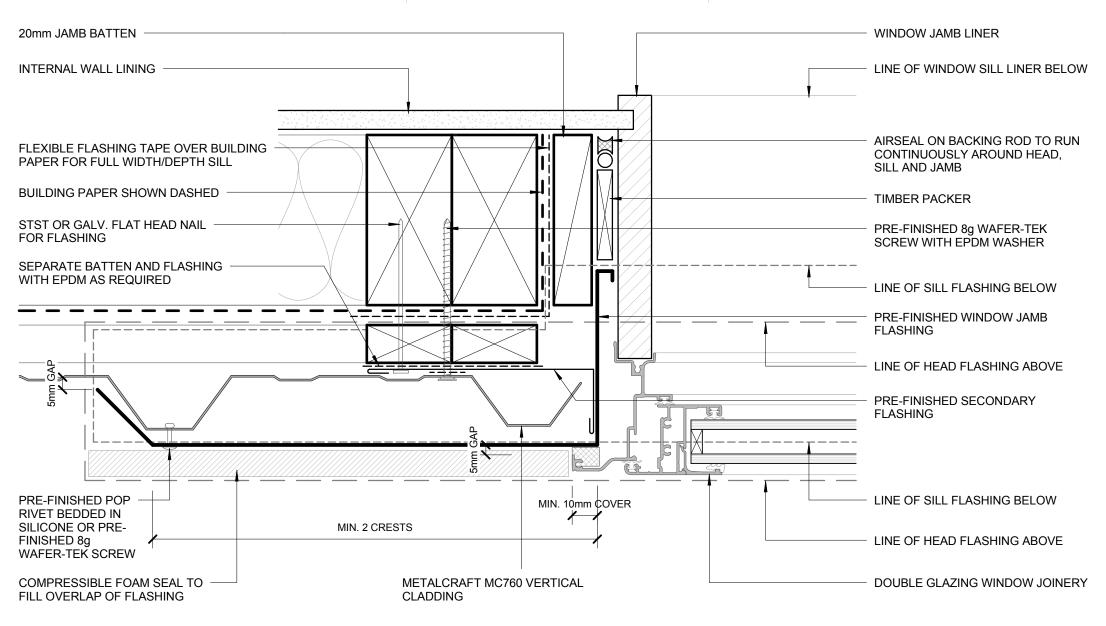
FLUSH WINDOW SILL

RESIDENTIAL VERTICAL CLADDING

Date 2014 Scale 1:2 04 / 20

Reference RVMC760

MC760



letalcraft

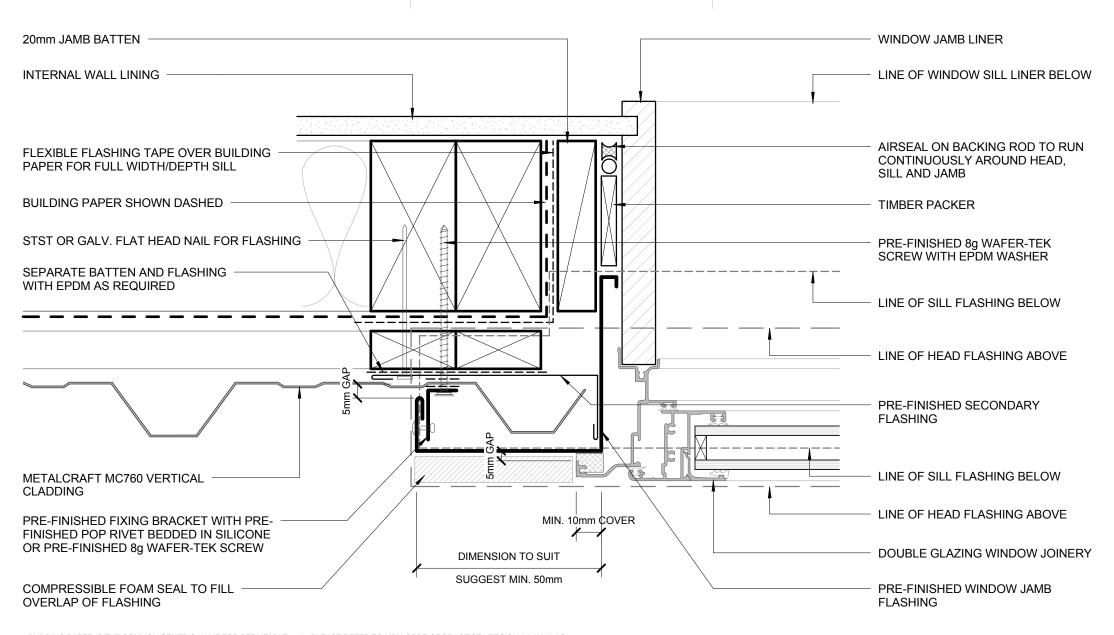
* - PLEASE REFER TO MRM CODE OF PRACTICE VERSION 2.2 /2012 AS MINIMUM PITCH WILL INCREASE DEPENDING ON SHEET LENGTH.

DISCLAIMER:

All details are to be used for indicative purposes only and the designer should consult both the MRM code of pratice version 2.2 /2012, E2 and all other relevant building codes Details of the supporting mechanisms are indicative only. Compliance of the supporting mechanisms is the responsibility of the designer. Construction detail can vary for wall cladding. The underlay is detailed as a single line for simplicity and is indicative only. Building paper type and method of installation should comply with underlay manufacturers recommendations and NZBC regulations

FLUSH WINDOW JAMB

MC760 RESIDENTIAL VERTICAL CLADDING



etalcraft

* - PLEASE REFER TO MRM CODE OF PRACTICE VERSION 2.2 /2012 AS MINIMUM PITCH WILL INCREASE DEPENDING ON SHEET LENGTH.

DISCLAIMER:

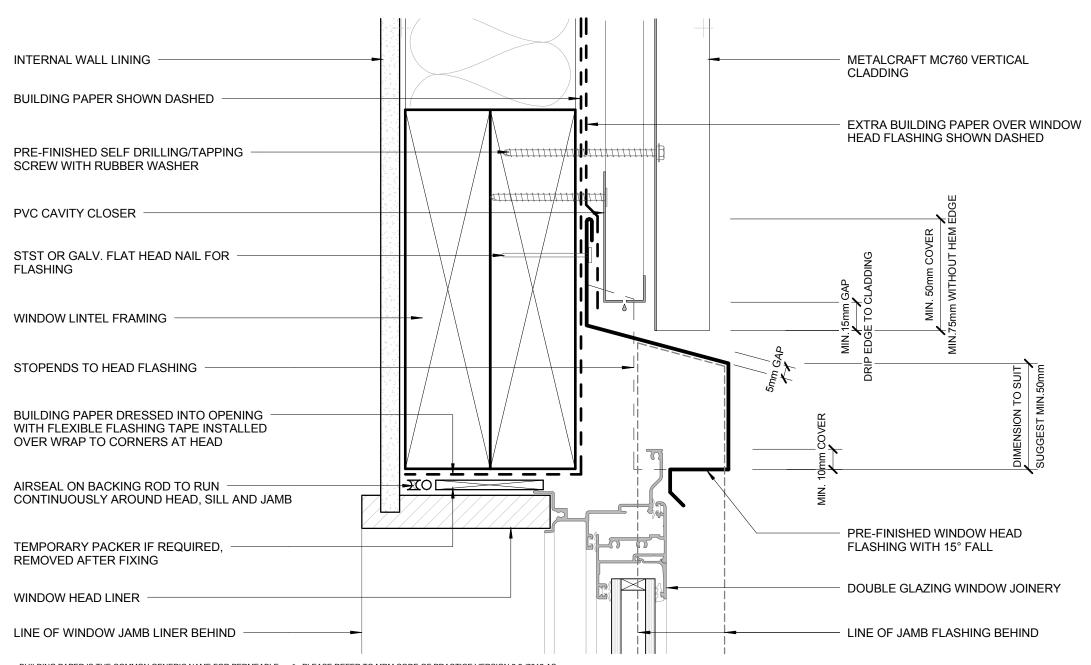
All details are to be used for indicative purposes only and the designer should consult both the MRM code of pratice version 2.2 (2012, E2 and all other relevant building codes Details of the supporting mechanisms in the responsibility of the designer. Construction detail can vary for wall cladding. The underlay is detailed as a single line for simplicity and is indicative only. Building paper type and method of installation should comply with underlay manufacturers recommendations and NZBC regulations.

FLUSH WINDOW JAMB ALTERNATIVE OPTION

MC760 RESIDENTIAL

RESIDENTIAL VERTICAL CLADDING

Reference RVMC760 Date 2014 Scale 1:2 Sheet **05A / 20**



* - PLEASE REFER TO MRM CODE OF PRACTICE VERSION 2.2 /2012 AS MINIMUM PITCH WILL INCREASE DEPENDING ON SHEET LENGTH.



DISCLAIMER:
All details are to be used for indicative purposes only and the designer should consult both the MRM code of pratice version 2.2 /2012, E2 and all other relevant building codes
Details of the supporting mechanisms are indicative only. Compliance of the supporting mechanisms is the responsibility of the designer. Construction detail can vary for wall cladding. The underlay is detailed as a single line for simplicity and is indicative only. Building paper type and method of installation should comply with underlay manufacturers recommendations and NZBC regulations

RECESSED WINDOW HEAD

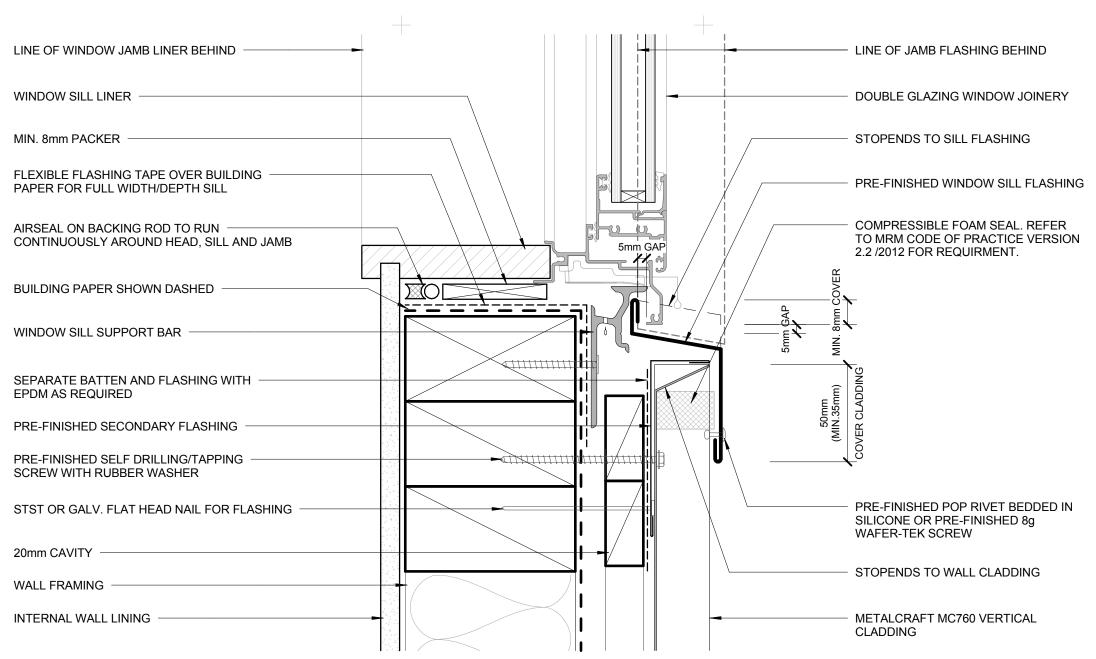
RESIDENTIAL VERTICAL CLADDING

Scale 1:2

06 / 20

Reference RVMC760 Date 2014

MC760



etalcraft

* - PLEASE REFER TO MRM CODE OF PRACTICE VERSION 2.2 /2012 AS MINIMUM PITCH WILL INCREASE DEPENDING ON SHEET LENGTH.

DISCLAIMER:
All details are to be used for indicative purposes only and the designer should consult both the MRM code of pratice version 2.2 /2012, E2 and all other relevant building codes Details of the supporting mechanisms are indicative only. Compliance of the supporting mechanisms is the responsibility of the designer. Construction detail can vary for wall cladding. The underlay is detailed as a single line for simplicity and is indicative only. Building paper type and method of installation should comply with underlay manufacturers recommendations and NZBC regulations

RECESSED WINDOW SILL

RESIDENTIAL VERTICAL CLADDING

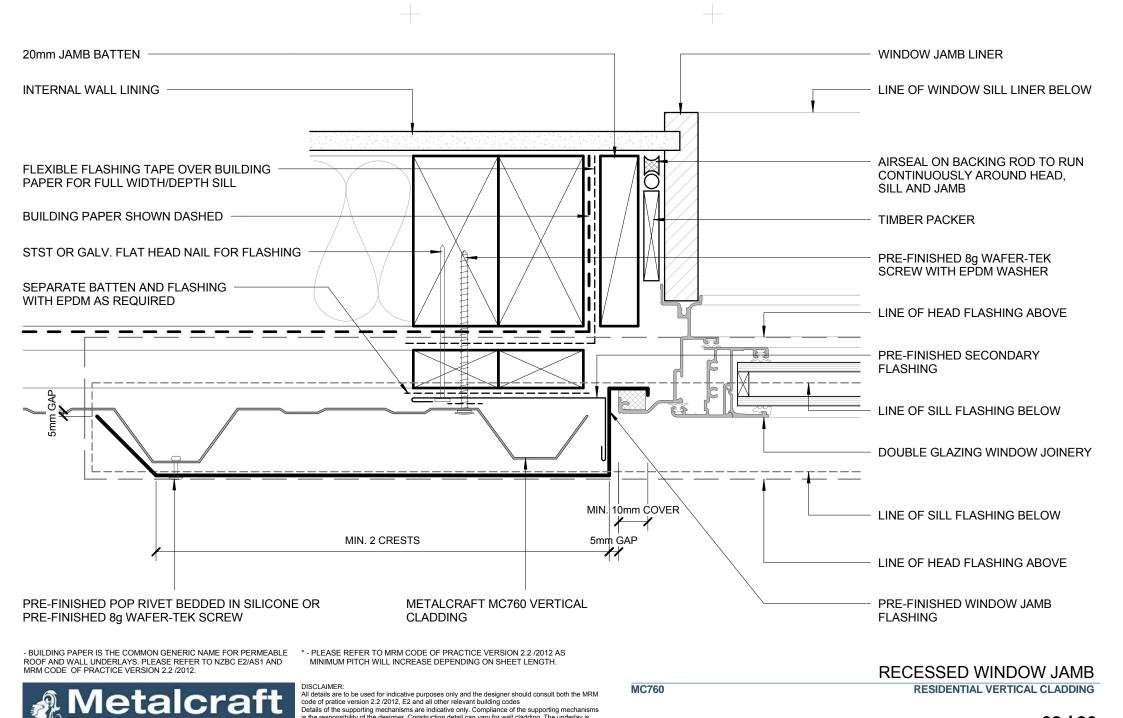
Date 2014

07 / 20

Reference RVMC760

MC760

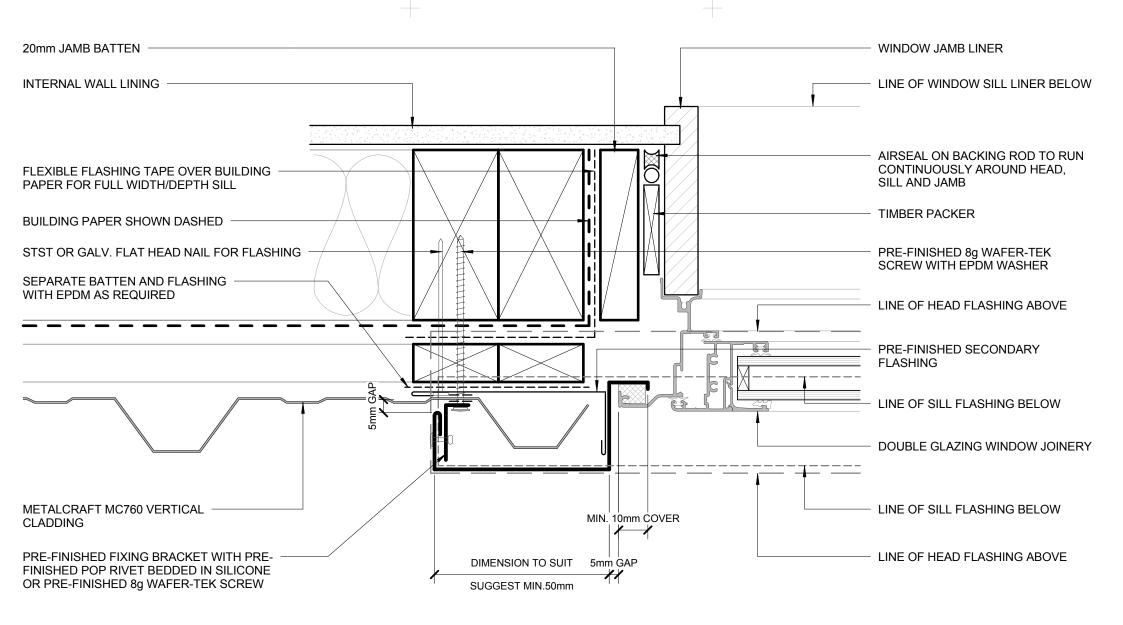
Scale 1:2



is the responsibility of the designer. Construction detail can vary for wall cladding. The underlay is

detailed as a single line for simplicity and is indicative only. Building paper type and method of

installation should comply with underlay manufacturers recommendations and NZBC regulations





DISCLAIMER

All details are to be used for indicative purposes only and the designer should consult both the MRM code of pratice version 2.2 /2012, E2 and all other relevant building codes Details of the supporting mechanisms are indicative only. Compliance of the supporting mechanisms is the responsibility of the designer. Construction detail can vary for wall cladding. The underlay is detailed as a single line for simplicity and is indicative only. Building paper type and method of installation should comply with underlay manufacturers recommendations and NZBC regulations.

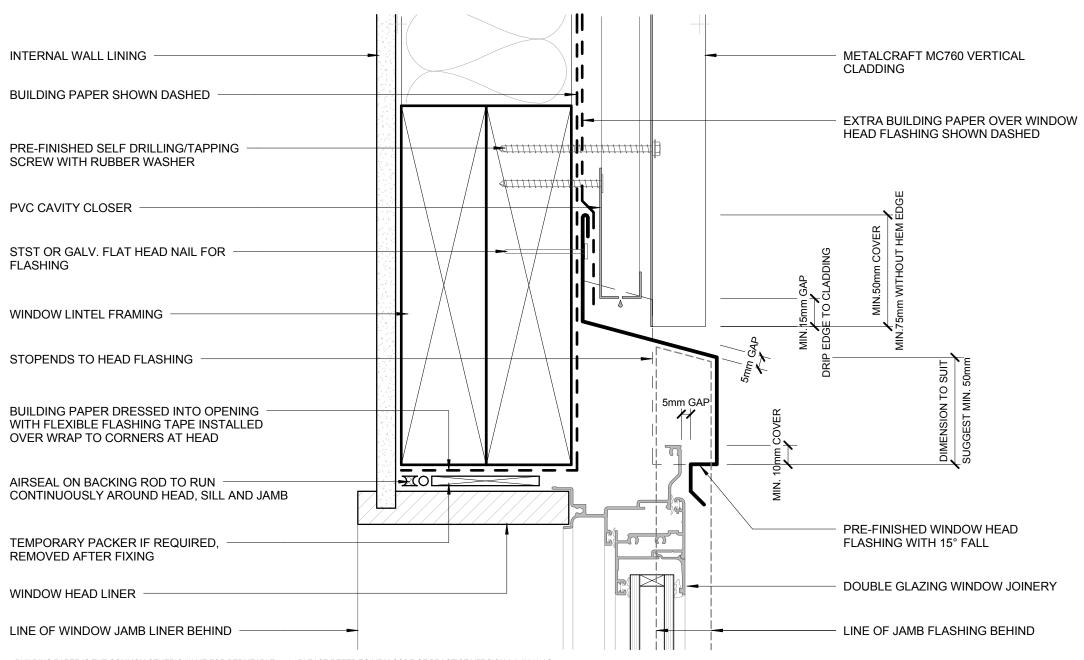
RECESSED WINDOW JAMB ALTERNATIVE OPTION

MC760

RESIDENTIAL VERTICAL CLADDING

Reference RVMC760 Date 2014 Scale 1:2

Sheet **08A / 20**



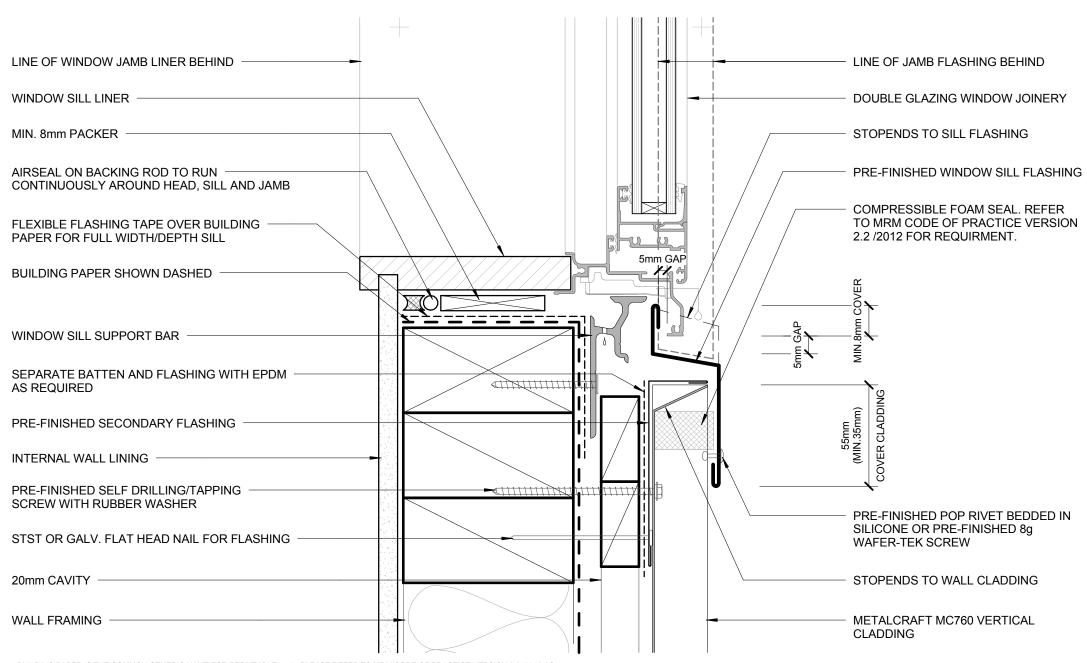
etalcraft

* - PLEASE REFER TO MRM CODE OF PRACTICE VERSION 2.2 /2012 AS MINIMUM PITCH WILL INCREASE DEPENDING ON SHEET LENGTH.

DISCLAIMER:
All details are to be used for indicative purposes only and the designer should consult both the MRM code of pratice version 2.2 /2012, E2 and all other relevant building codes
Details of the supporting mechanisms are indicative only. Compliance of the supporting mechanisms is the responsibility of the designer. Construction detail can vary for wall cladding. The underlay is detailed as a single line for simplicity and is indicative only. Building paper type and method of installation should comply with underlay manufacturers recommendations and NZBC regulations

BUTT WINDOW HEAD

MC760 RESIDENTIAL VERTICAL CLADDING



MC760

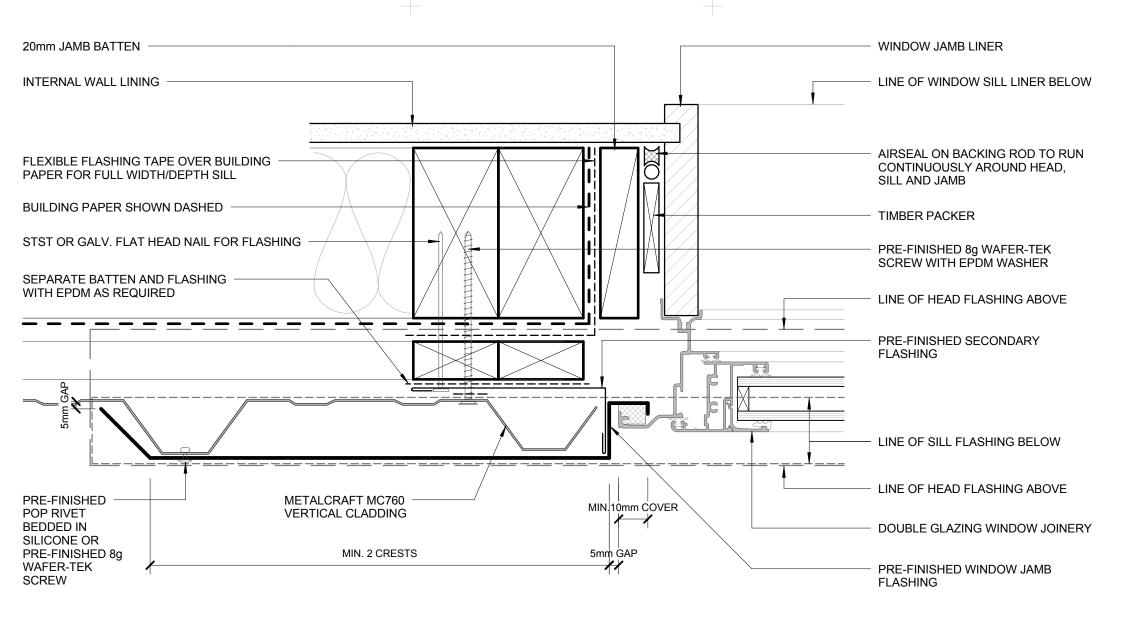
- BUILDING PAPER IS THE COMMON GENERIC NAME FOR PERMEABLE ROOF AND WALL UNDERLAYS. PLEASE REFER TO NZBC E2/AS1 AND MRM CODE OF PRACTICE VERSION 2.2 /2012.

* - PLEASE REFER TO MRM CODE OF PRACTICE VERSION 2.2 /2012 AS MINIMUM PITCH WILL INCREASE DEPENDING ON SHEET LENGTH.

DISCLAIMER:
All details are to be used for indicative purposes only and the designer should consult both the MRM code of pratice version 2.2 /2012, E2 and all other relevant building codes Details of the supporting mechanisms are indicative only. Compliance of the supporting mechanisms is the responsibility of the designer. Construction detail can vary for wall cladding. The underlay is detailed as a single line for simplicity and is indicative only. Building paper type and method of installation should comply with underlay manufacturers recommendations and NZBC regulations

BUTT WINDOW SILL RESIDENTIAL VERTICAL CLADDING





/letalcraft

* - PLEASE REFER TO MRM CODE OF PRACTICE VERSION 2.2 /2012 AS MINIMUM PITCH WILL INCREASE DEPENDING ON SHEET LENGTH.

DISCLAIMER: All details are to be used for indicative purposes only and the designer should consult both the MRM code of pratice version 2.2 /2012, E2 and all other relevant building codes Details of the supporting mechanisms are indicative only. Compliance of the supporting mechanisms is the responsibility of the designer. Construction detail can vary for wall cladding. The underlay is detailed as a single line for simplicity and is indicative only. Building paper type and method of installation should comply with underlay manufacturers recommendations and NZBC regulations

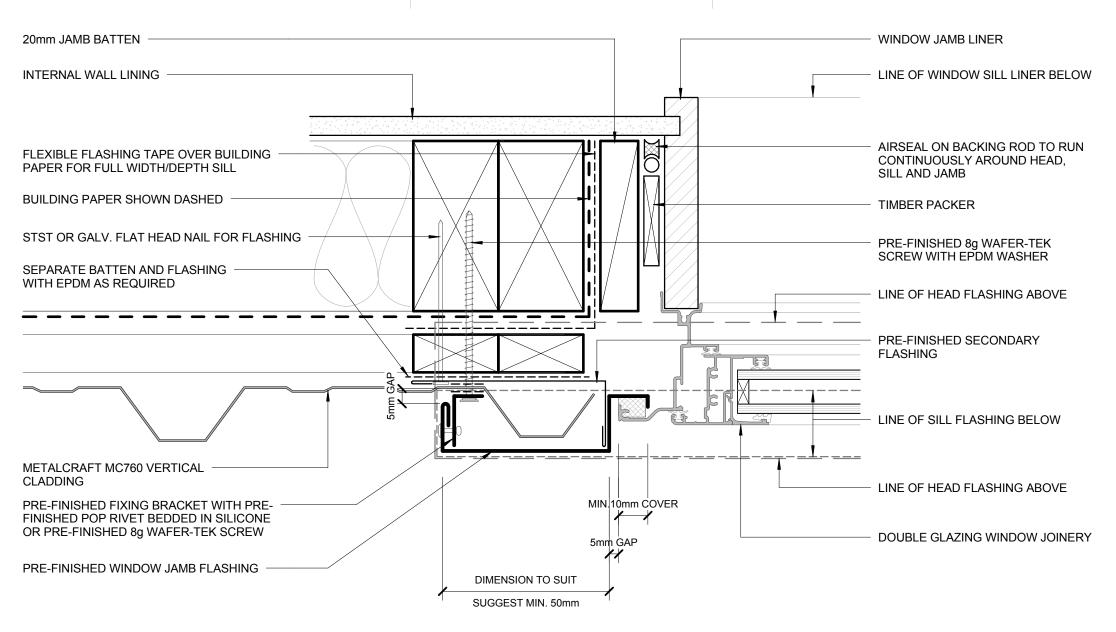
BUTT WINDOW JAMB

RESIDENTIAL VERTICAL CLADDING

Reference RVMC760 Date 2014 Scale 1:2

MC760

11 / 20





DISCLAIMER

All details are to be used for indicative purposes only and the designer should consult both the MRM code of pratice version 2.2 /2012, E2 and all other relevant building codes Details of the supporting mechanisms are indicative only. Compliance of the supporting mechanisms is the responsibility of the designer. Construction detail can vary for wall cladding. The underlay is detailed as a single line for simplicity and is indicative only. Building paper type and method of installation should comply with underlay manufacturers recommendations and NZBC regulations.

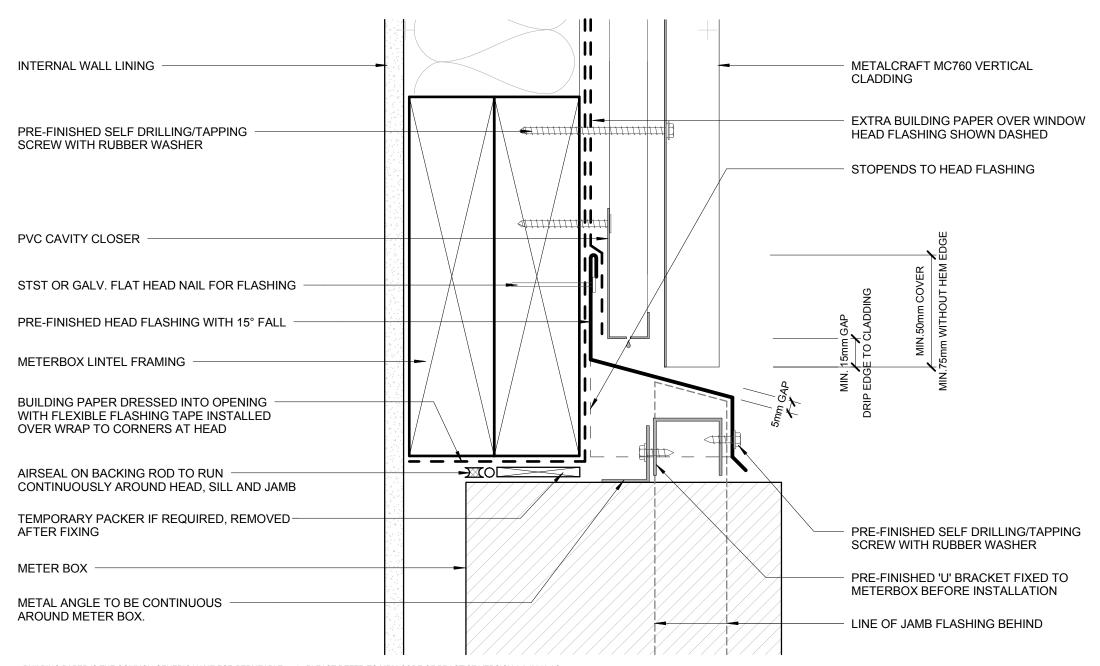
BUTT WINDOW JAMB ALTERNATIVE OPTION

MC760

RESIDENTIAL VERTICAL CLADDING

Reference RVMC760 Date 2014 Scale 1:2

Sheet 11A / 20



etalcraft

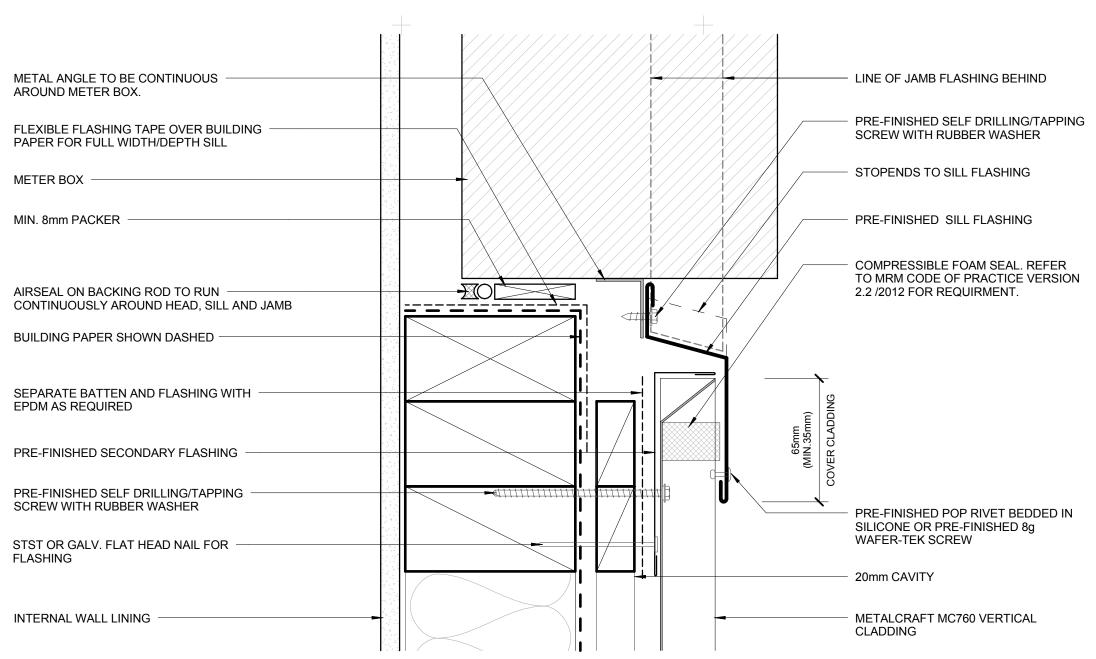
* - PLEASE REFER TO MRM CODE OF PRACTICE VERSION 2.2 /2012 AS MINIMUM PITCH WILL INCREASE DEPENDING ON SHEET LENGTH.



DISCLAIMER:
All details are to be used for indicative purposes only and the designer should consult both the MRM code of pratice version 2.2 /2012, E2 and all other relevant building codes
Details of the supporting mechanisms are indicative only. Compliance of the supporting mechanisms is the responsibility of the designer. Construction detail can vary for wall cladding. The underlay is detailed as a single line for simplicity and is indicative only. Building paper type and method of installation should comply with underlay manufacturers recommendations and NZBC regulations

MC760

METERBOX HEAD RESIDENTIAL VERTICAL CLADDING



Metalcraft

* - PLEASE REFER TO MRM CODE OF PRACTICE VERSION 2.2 /2012 AS MINIMUM PITCH WILL INCREASE DEPENDING ON SHEET LENGTH.

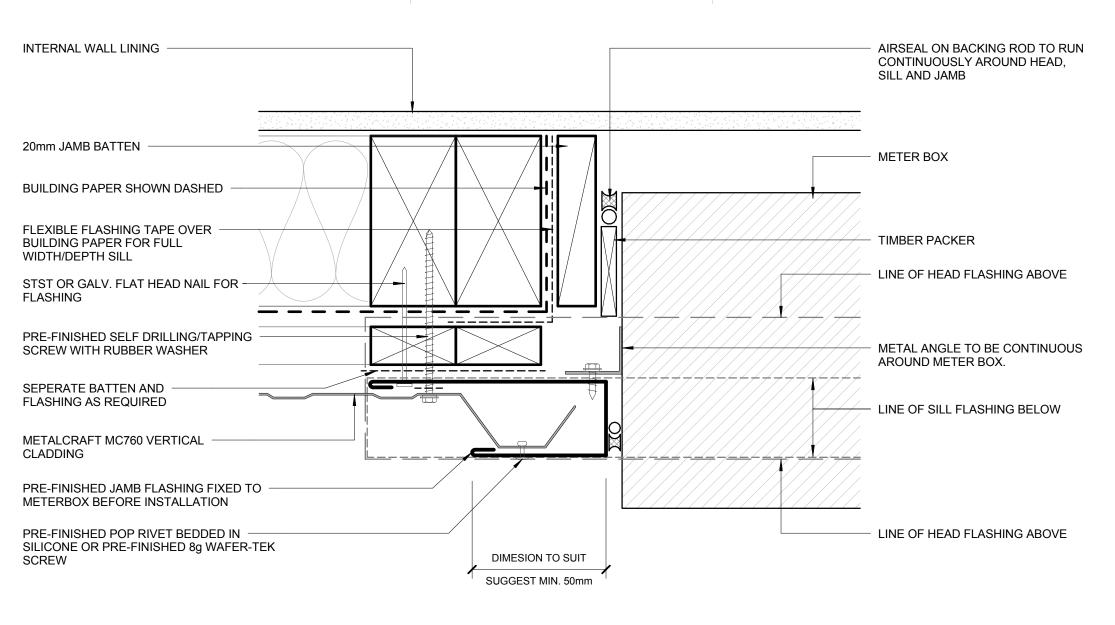
MC760

METERBOX SILL RESIDENTIAL VERTICAL CLADDING

DISCLAIMER:
All details are to be used for indicative purposes only and the designer should consult both the MRM code of pratice version 2.2 /2012, E2 and all other relevant building codes
Details of the supporting mechanisms are indicative only. Compliance of the supporting mechanisms is the responsibility of the designer. Construction detail can vary for wall cladding. The underlay is detailed as a single line for simplicity and is indicative only. Building paper type and method of installation should comply with underlay manufacturers recommendations and NZBC regulations

Reference RVMC760 Date 2014 Scale 1:2

13 / 20



* - PLEASE REFER TO MRM CODE OF PRACTICE VERSION 2.2 /2012 AS MINIMUM PITCH WILL INCREASE DEPENDING ON SHEET LENGTH.

DISCLAIMER:

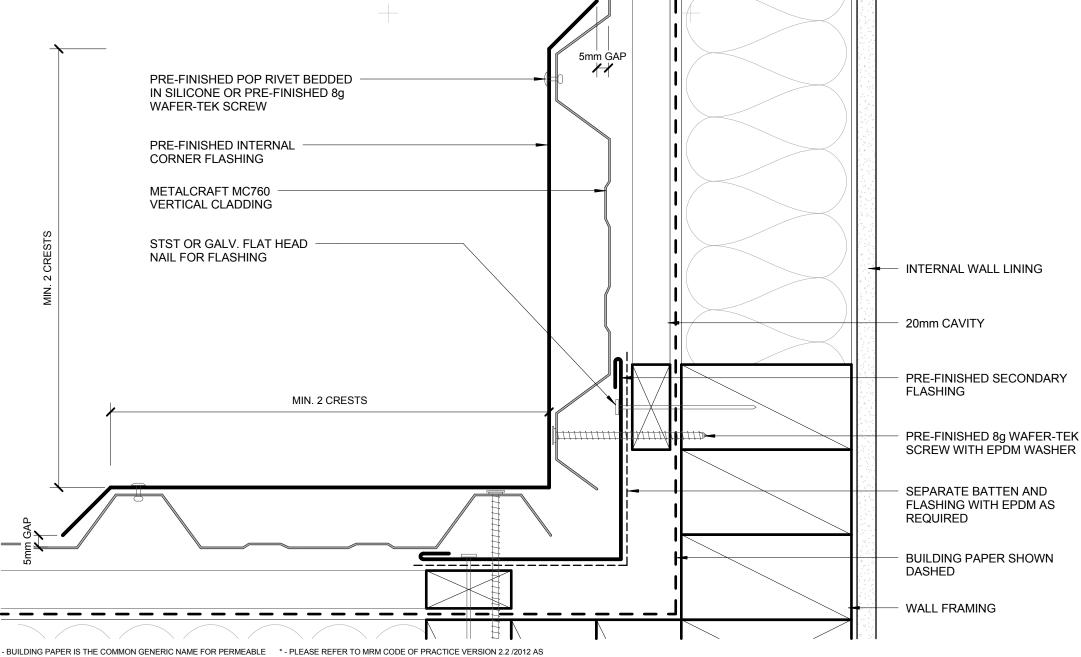
All details are to be used for indicative purposes only and the designer should consult both the MRM code of pratice version 2.2 (2012, E2 and all other relevant building codes Details of the supporting mechanisms is en indicative only. Compliance of the supporting mechanisms is the responsibility of the designer. Construction detail can vary for wall cladding. The underlay is detailed as a single line for simplicity and is indicative only. Building paper type and method of installation should comply with underlay manufacturers recommendations and NZBC regulations.

METERBOX JAMB

MC760 RESIDENTIAL VERTICAL CLADDING

Reference RVMC760 Date 2014 Scale 1 : 2 Sheet 14 / 20





ROOF AND WALL UNDERLAYS. PLEASE REFER TO NZBC E2/AS1 AND MRM CODE OF PRACTICE VERSION 2.2 /2012.

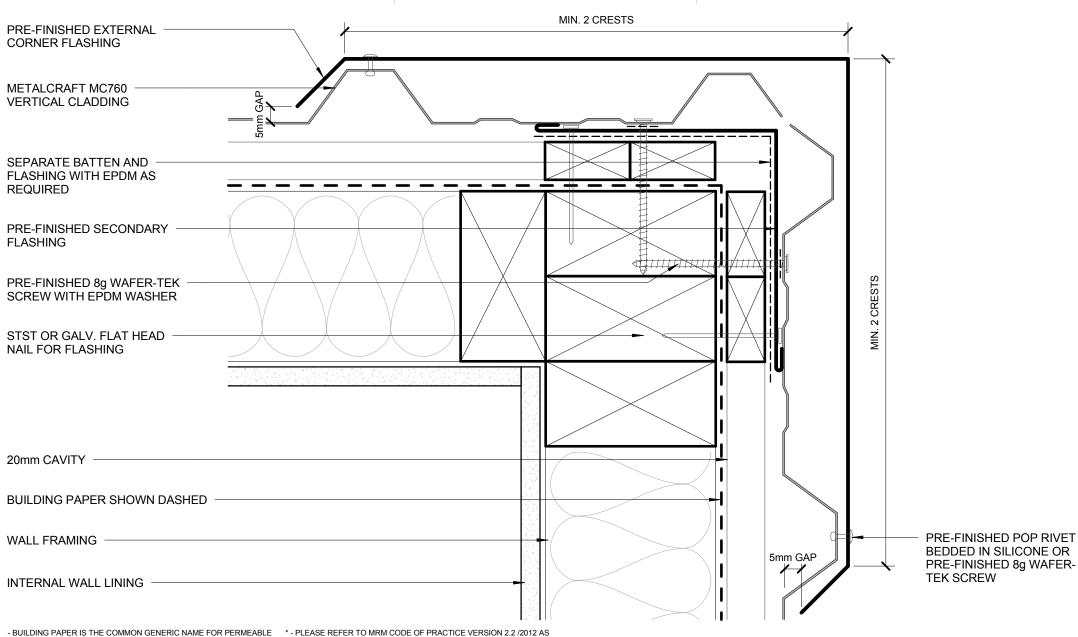
MINIMUM PITCH WILL INCREASE DEPENDING ON SHEET LENGTH.



DISCLAIMER:
All details are to be used for indicative purposes only and the designer should consult both the MRM code of pratice version 2.2 /2012, E2 and all other relevant building codes
Details of the supporting mechanisms are indicative only. Compliance of the supporting mechanisms is the responsibility of the designer. Construction detail can vary for wall cladding. The underlay is detailed as a single line for simplicity and is indicative only. Building paper type and method of installation should comply with underlay manufacturers recommendations and NZBC regulations.

MC760

INTERNAL CORNER RESIDENTIAL VERTICAL CLADDING



Metalcraft

ROOF AND WALL UNDERLAYS. PLEASE REFER TO NZBC E2/AS1 AND

MRM CODE OF PRACTICE VERSION 2.2 /2012.

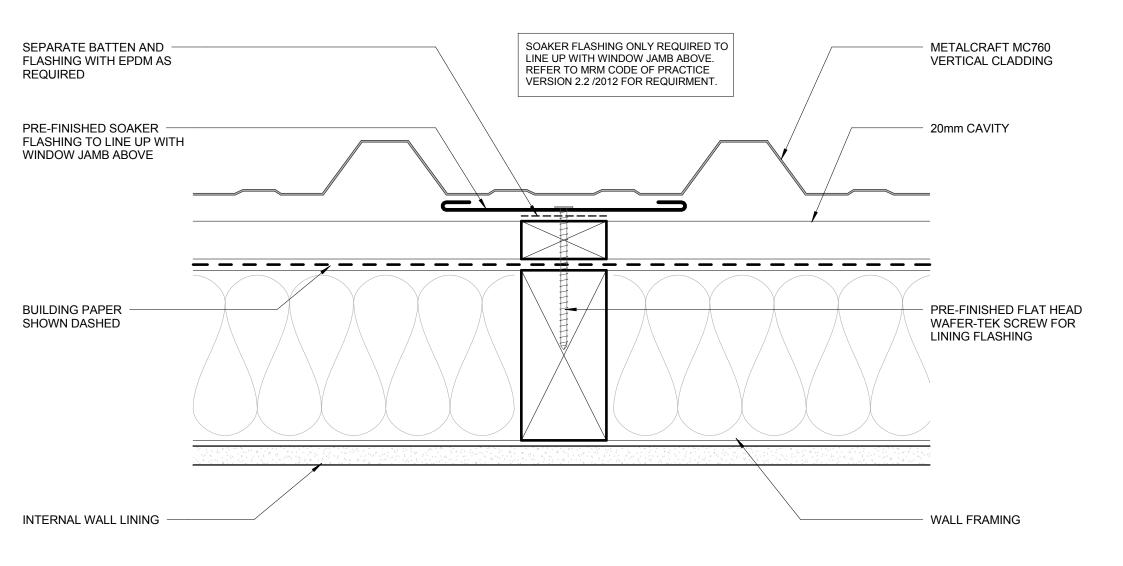
MINIMUM PITCH WILL INCREASE DEPENDING ON SHEET LENGTH.

DISCLAIMER:
All details are to be used for indicative purposes only and the designer should consult both the MRM code of pratice version 2.2 /2012, E2 and all other relevant building codes
Details of the supporting mechanisms are indicative only. Compliance of the supporting mechanisms is the responsibility of the designer. Construction detail can vary for wall cladding. The underlay is detailed as a single line for simplicity and is indicative only. Building paper type and method of installation should comply with underlay manufacturers recommendations and NZBC regulations.

MC760

EXTERNAL CORNER RESIDENTIAL VERTICAL CLADDING

16 / 20



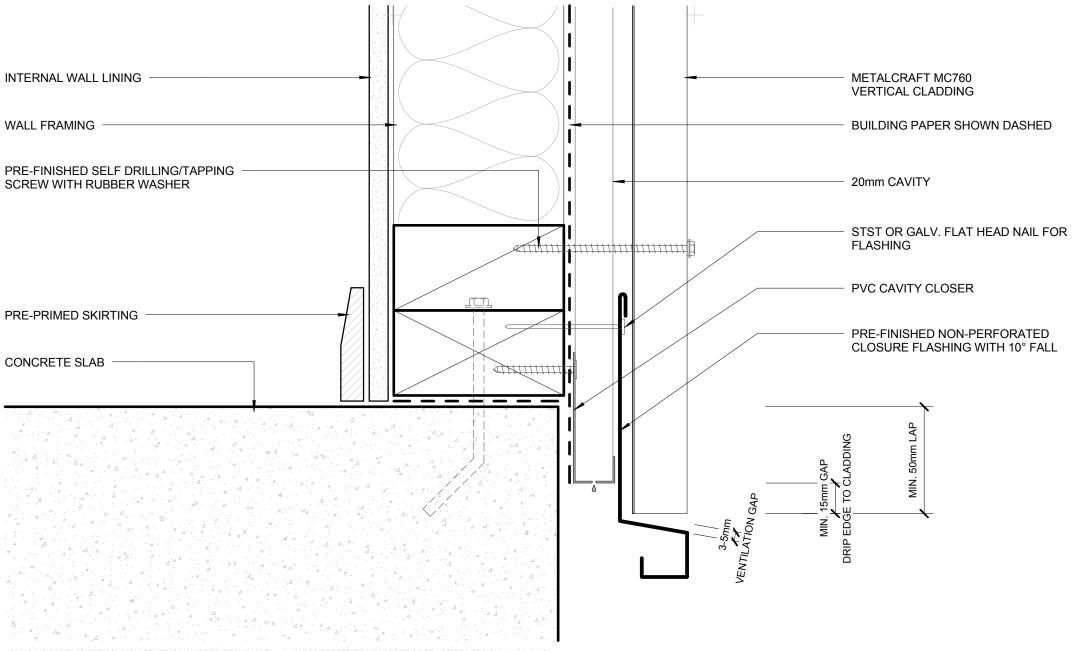
* - PLEASE REFER TO MRM CODE OF PRACTICE VERSION 2.2 /2012 AS MINIMUM PITCH WILL INCREASE DEPENDING ON SHEET LENGTH.



DISCLAIMER:
All details are to be used for indicative purposes only and the designer should consult both the MRM code of pratice version 2.2 /2012, E2 and all other relevant building codes
Details of the supporting mechanisms are indicative only. Compliance of the supporting mechanisms is the responsibility of the designer. Construction detail can vary for wall cladding. The underlay is detailed as a single line for simplicity and is indicative only. Building paper type and method of installation should comply with underlay manufacturers recommendations and NZBC regulations.

SOAKER FLASHING

MC760 RESIDENTIAL VERTICAL CLADDING



MC760

- BUILDING PAPER IS THE COMMON GENERIC NAME FOR PERMEABLE ROOF AND WALL UNDERLAYS. PLEASE REFER TO NZBC E2/AS1 AND MRM CODE OF PRACTICE VERSION 2.2 /2012.

* - PLEASE REFER TO MRM CODE OF PRACTICE VERSION 2.2 /2012 A MINIMUM PITCH WILL INCREASE DEPENDING ON SHEET LENGTH.

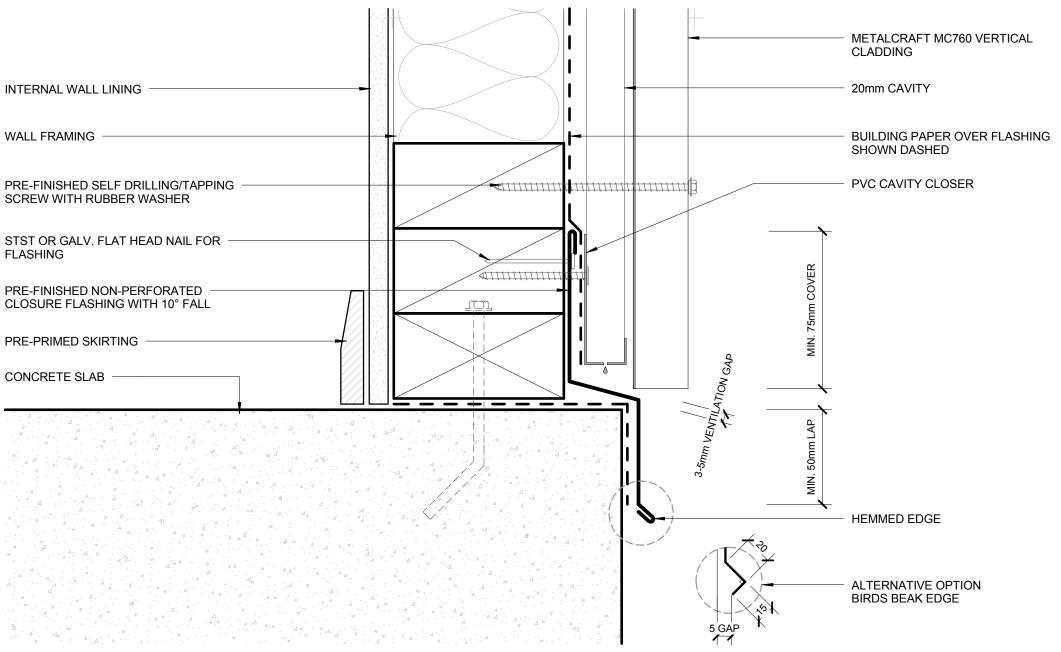


DISCLAIMER:
All details are to be used for indicative purposes only and the designer should consult both the MRM code of pratice version 2.2 /2012, E2 and all other relevant building codes
Details of the supporting mechanisms are indicative only. Compliance of the supporting mechanisms is the responsibility of the designer. Construction detail can vary for wall cladding. The underlay is detailed as a single line for simplicity and is indicative only. Building paper type and method of installation should comply with underlay manufacturers recommendations and NZBC regulations.

BOTTOM OF CLADDING (FLUSH)

RESIDENTIAL VERTICAL CLADDING

Reference RVMC760 Date 2014 Scale 1 : 2 Sheet 18 / 20

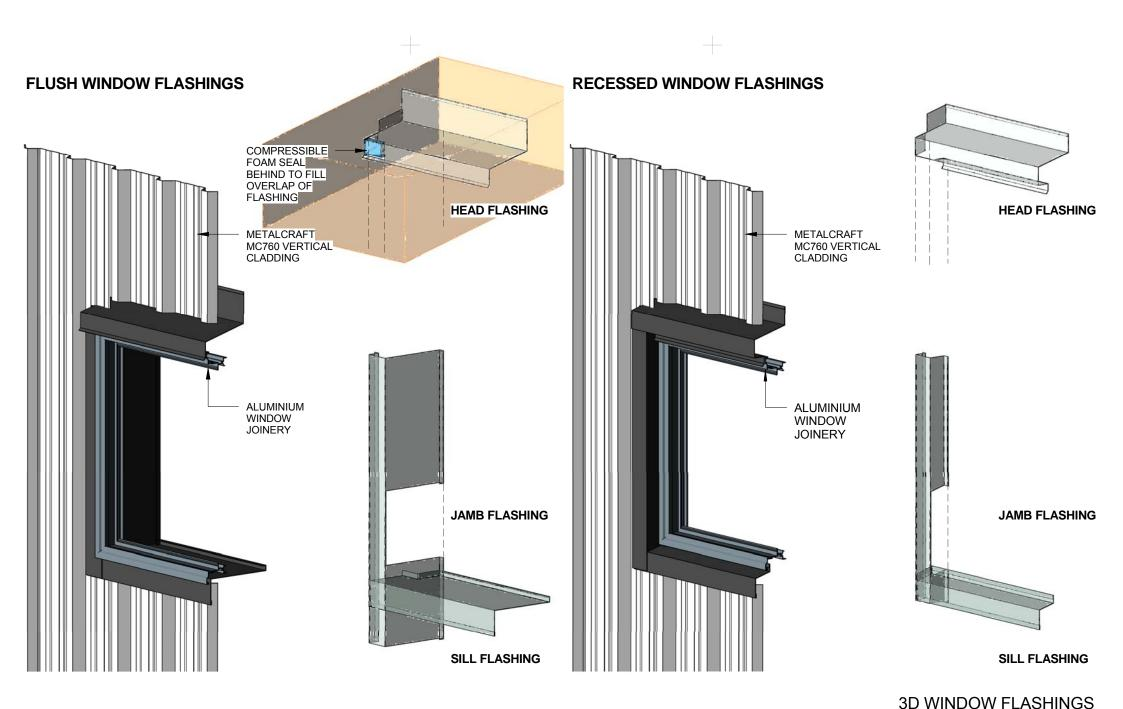


Metalcraft

DISCLAIMER:
All details are to be used for indicative purposes only and the designer should consult both the MRM code of pratice version 2.2 /2012, E2 and all other relevant building codes
Details of the supporting mechanisms are indicative only. Compliance of the supporting mechanisms is the responsibility of the designer. Construction detail can vary for wall cladding. The underlay is detailed as a single line for simplicity and is indicative only. Building paper type and method of installation should comply with underlay manufacturers recommendations and NZBC regulations.

BOTTOM OF CLADDING (RECESSED)

MC760 RESIDENTIAL VERTICAL CLADDING





DISCLAIMER:
All details are to be used for indicative purposes only and the designer should consult both the MRM code of pratice version 2.2 /2012, E2 and all other relevant building codes
Details of the supporting mechanisms are indicative only. Compliance of the supporting mechanisms is the responsibility of the designer. Construction detail can vary for wall cladding. The underlay is detailed as a single line for simplicity and is indicative only. Building paper type and method of

MC760

RESIDENTIAL VERTICAL CLADDING

20 / 20 Reference RVMC760 Date 2014