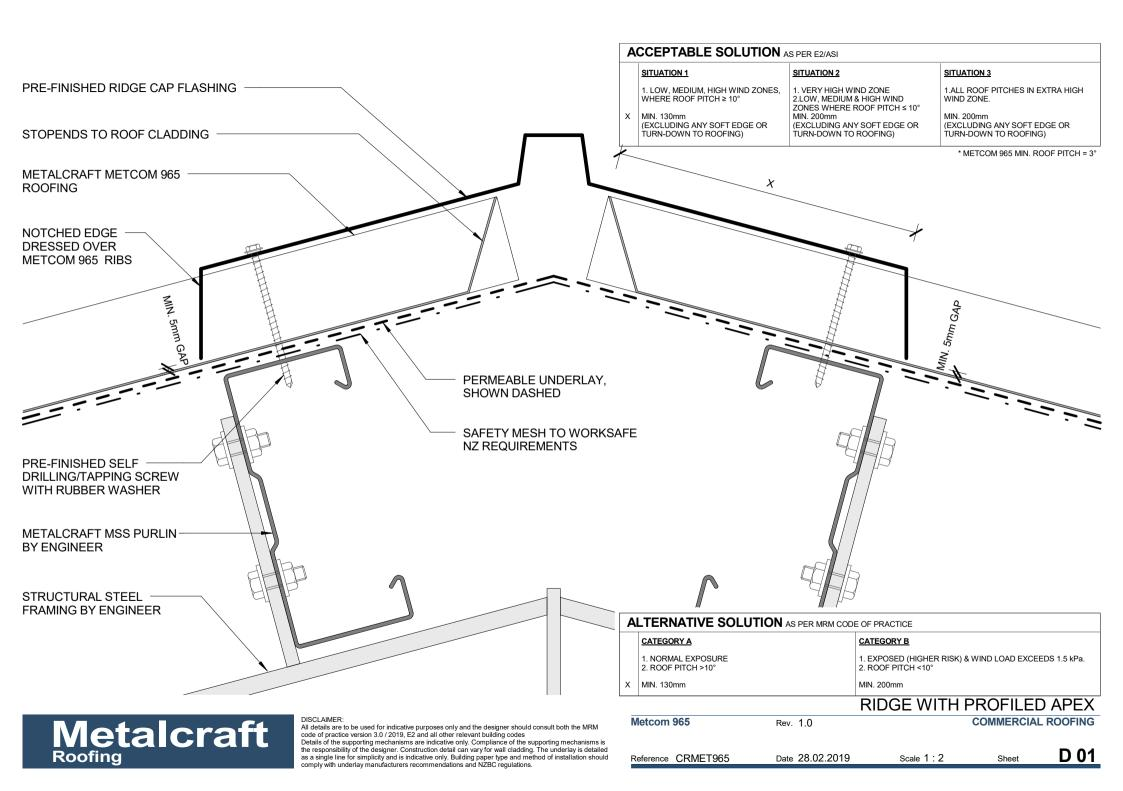
Metcom 965

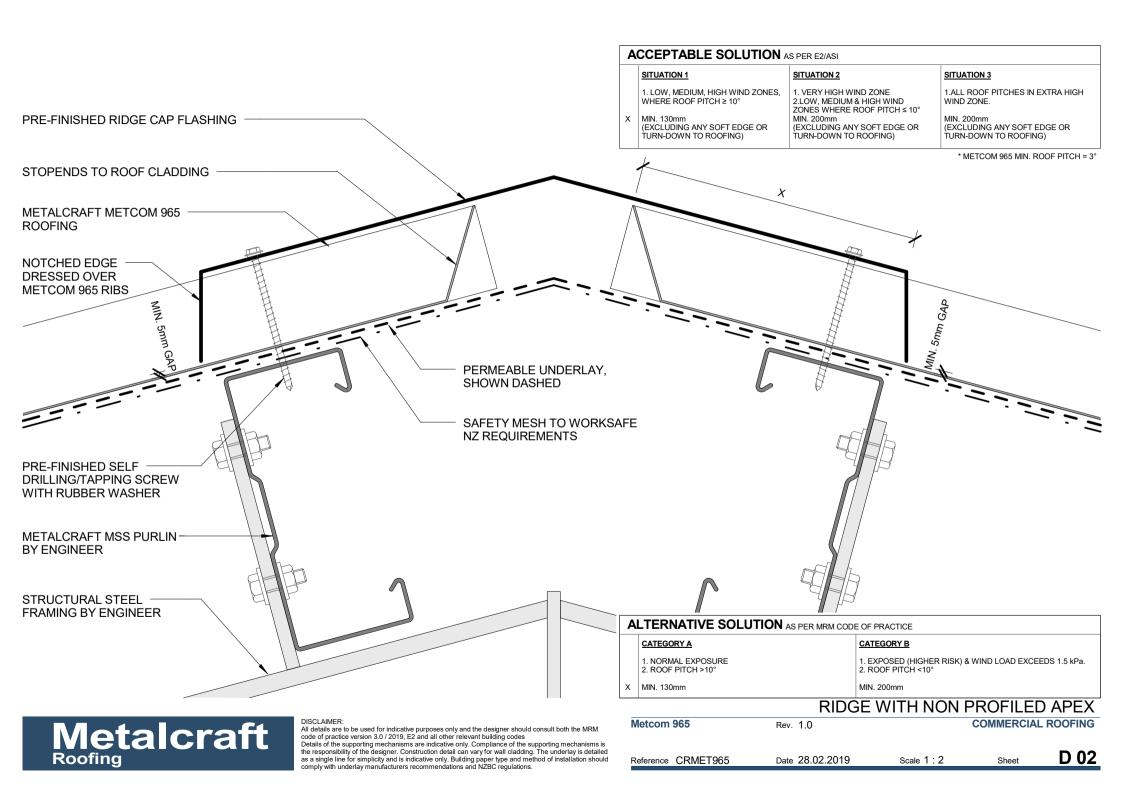
COMMERCIAL ROOFING

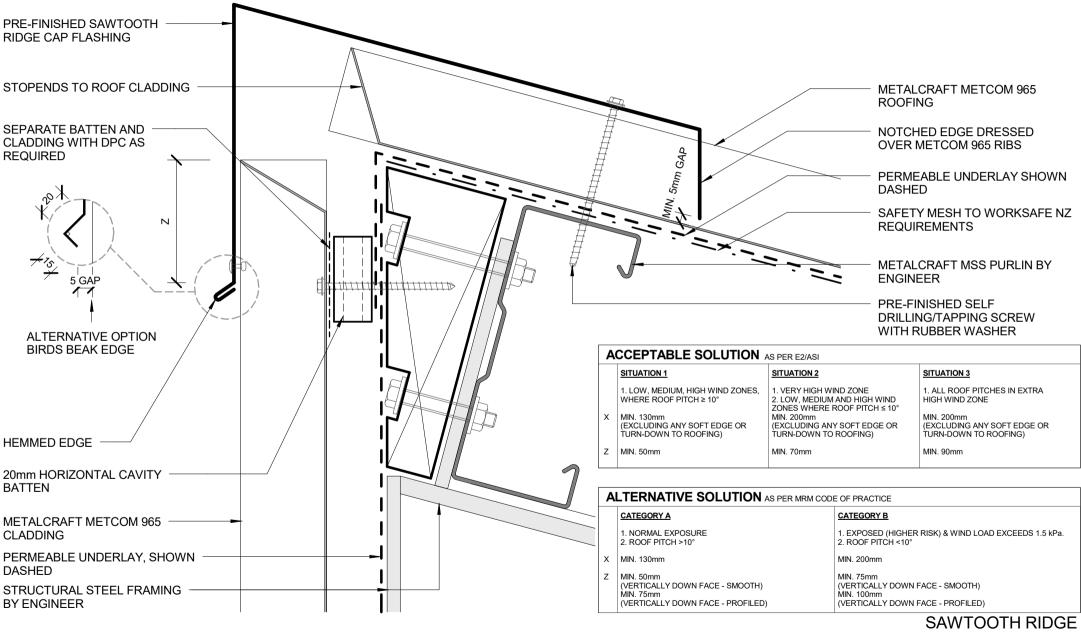
DETAIL LIST		Revision	Date
D 00	COVER SHEET		
D 01	RIDGE WITH PROFILED APEX	1.0	28.02.2019
D 02	RIDGE WITH NON PROFILED APEX	1.0	28.02.2019
D 03	SAWTOOTH RIDGE	1.0	28.02.2019
D 04	INTERNAL GUTTER	1.0	28.02.2019
D 05	FLUSH EAVE WITH PAN FIXED GUTTER	1.0	28.02.2019
D 06	FLUSH EAVE WITH EXTERNAL GUTTER BRACKET	1.0	28.02.2019
D 07	BARGE WITH PROFILED CLADDING	1.0	28.02.2019
D 08	BARGE OVERHANG	1.0	28.02.2019
D 09	PARAPET WITH TRANSVERSE APRON	1.0	28.02.2019
D 10	TRANSVERSE APRON	1.0	28.02.2019
D 11	PARALLEL APRON	1.0	28.02.2019
D 12	PARALLEL HIDDEN GUTTER	1.0	28.02.2019
D 13	PARALLEL HIDDEN GUTTER (2 PART FLASHING)	1.0	28.02.2019
D 14	ROOF STEP	1.0	28.02.2019
D 15	TRANSLUCENT SHEETS - LONG SECTION	1.0	28.02.2019
D 16	TRANSLUCENT SHEETS - CROSS	1.0	28.02.2019
D 17	3D TRANSLUCENT SHEETS	1.0	28.02.2019



CRMET965





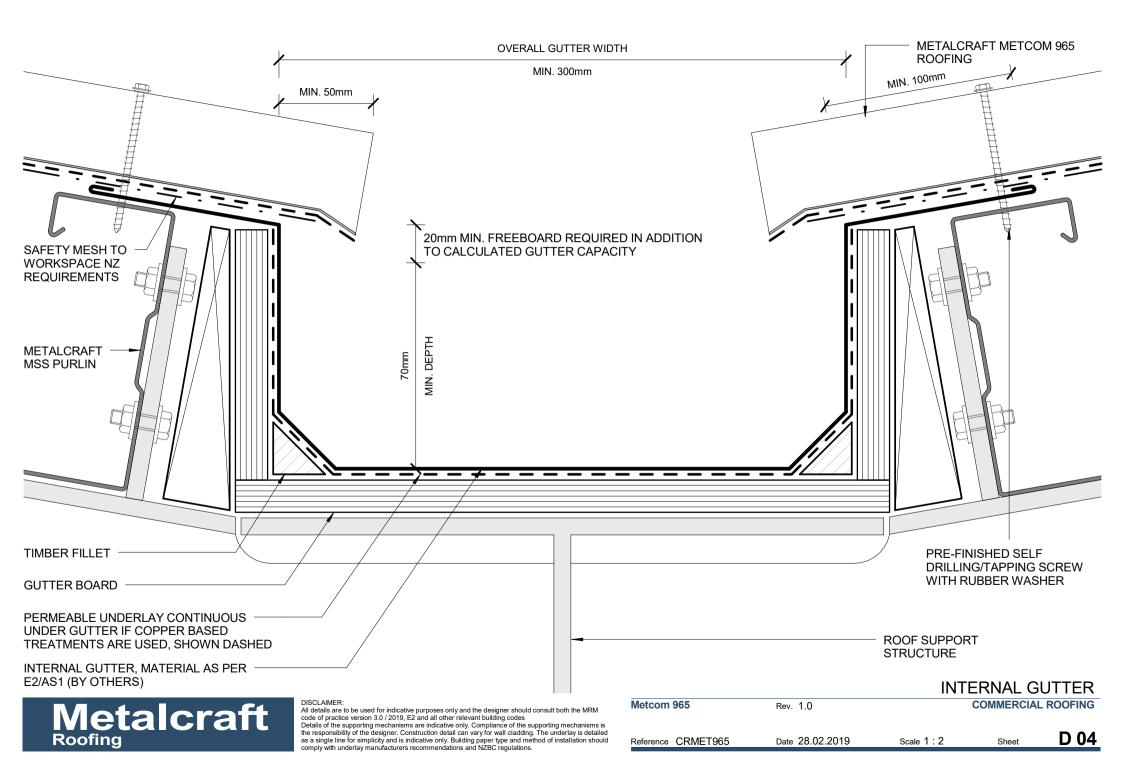


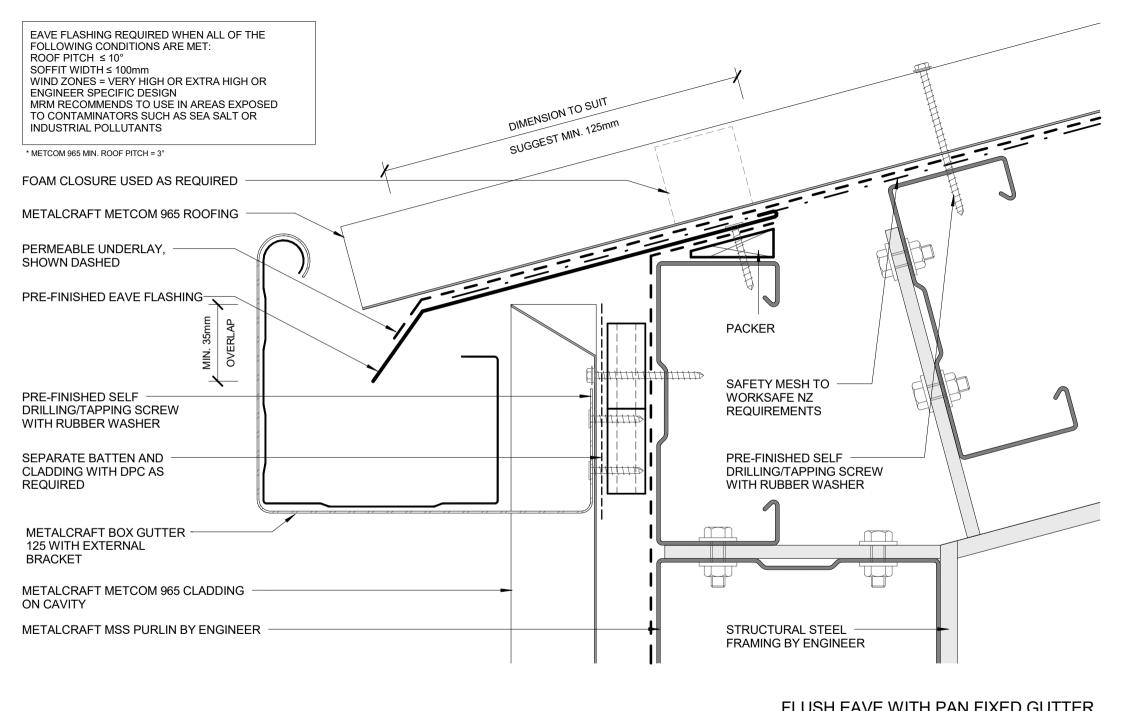
Metalcraft Roofing

DISCLAIMER All details are to be used for indicative purposes only and the designer should consult both the MRM ode of practice version 3.0 / 2019, E2 and all other relevant building codes Details of the supporting mechanisms are indicative only. Compliance of the supporting mechanisms is the responsibility of the designer. Construction detail can vary for wall cladding. The underlay is detailed as a single line for simplicity and is indicative only. Building paper type and method of installation should

comply with underlay manufacturers recommendations and NZBC regulations.

Metcom 965	Rev. 1.0	COMMERCIAL ROOFING		
Reference CRMET965	Date 28.02.2019	Scale 1 : 2	Sheet	D 03



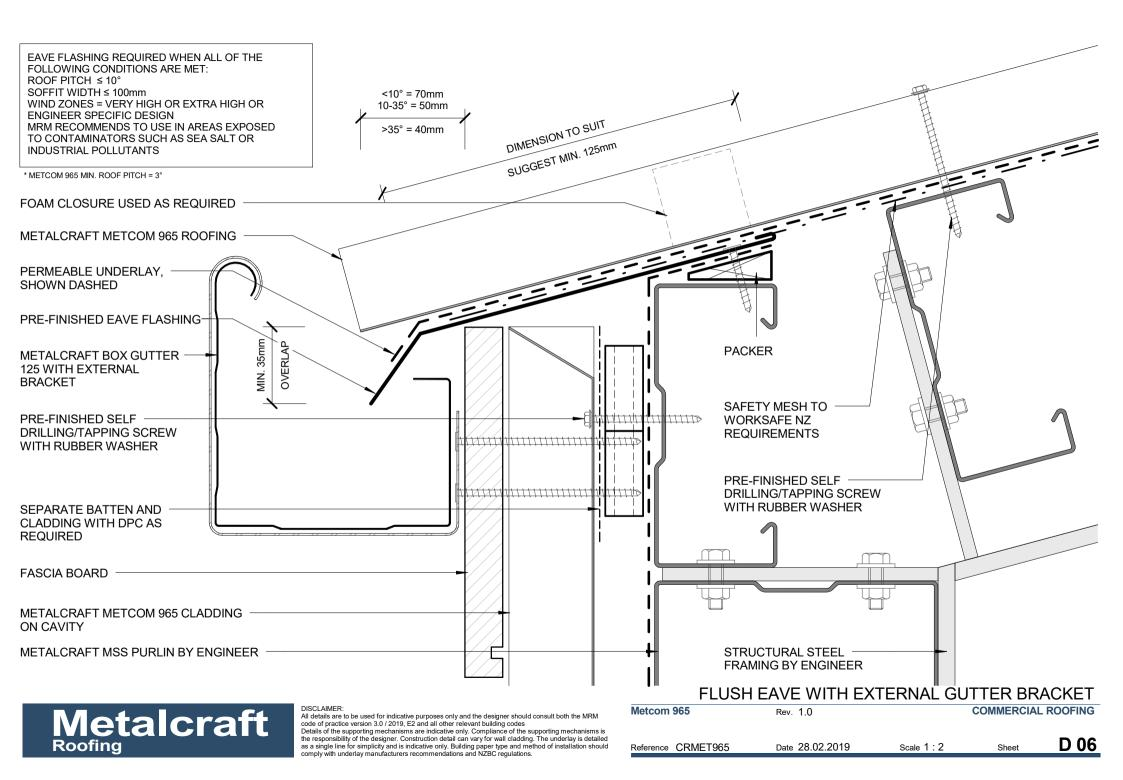


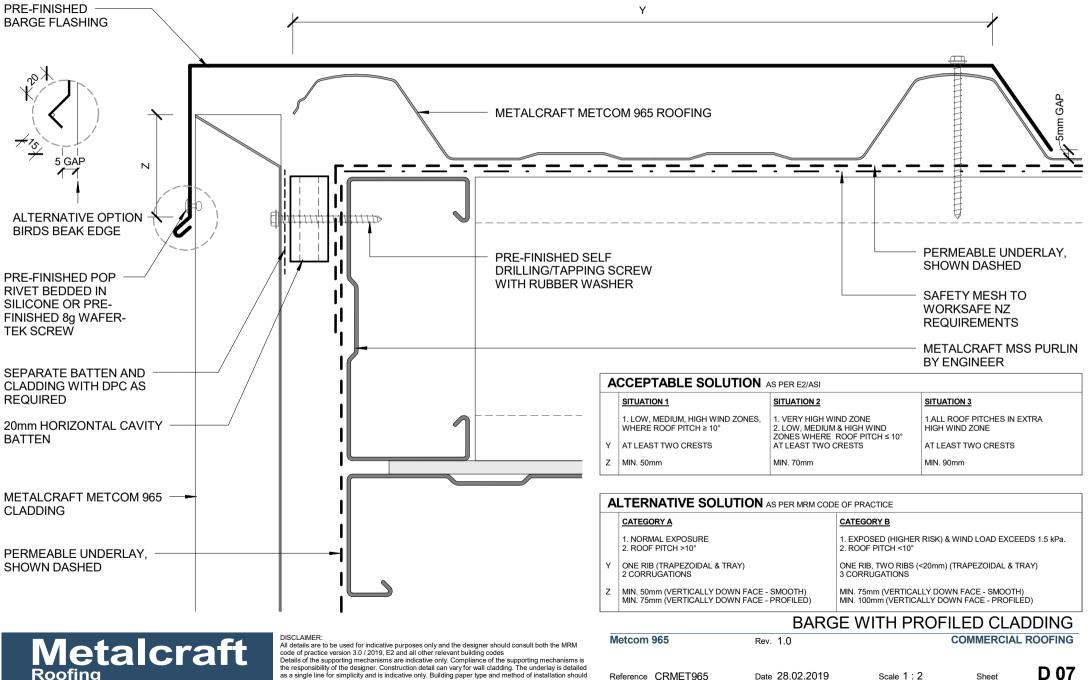
Metalcraft

DISCLAIMER: All details are to be used for indicative purposes only and the designer should consult both the MRM

An details are to be used for indicative purposes only and the designer should consult our the mixin code of practice version 3.0 / 2019, E2 and all other relevant building codes Details of the supporting mechanisms are indicative only. Compliance of the supporting mechanisms is the responsibility of the designer. Construction detail can vary for wall claiding. The underlay is detailed as a single line for simplicity and is indicative only. Building paper type and method of installation should comply with underlay manufacturers recommendations and NZBC regulations.

		DOULER
	Metcom 9	RCIAL ROOFING
ReferenceCRMET965Date28.02.2019Scale1 : 2Sheet	Reference (eet D 05





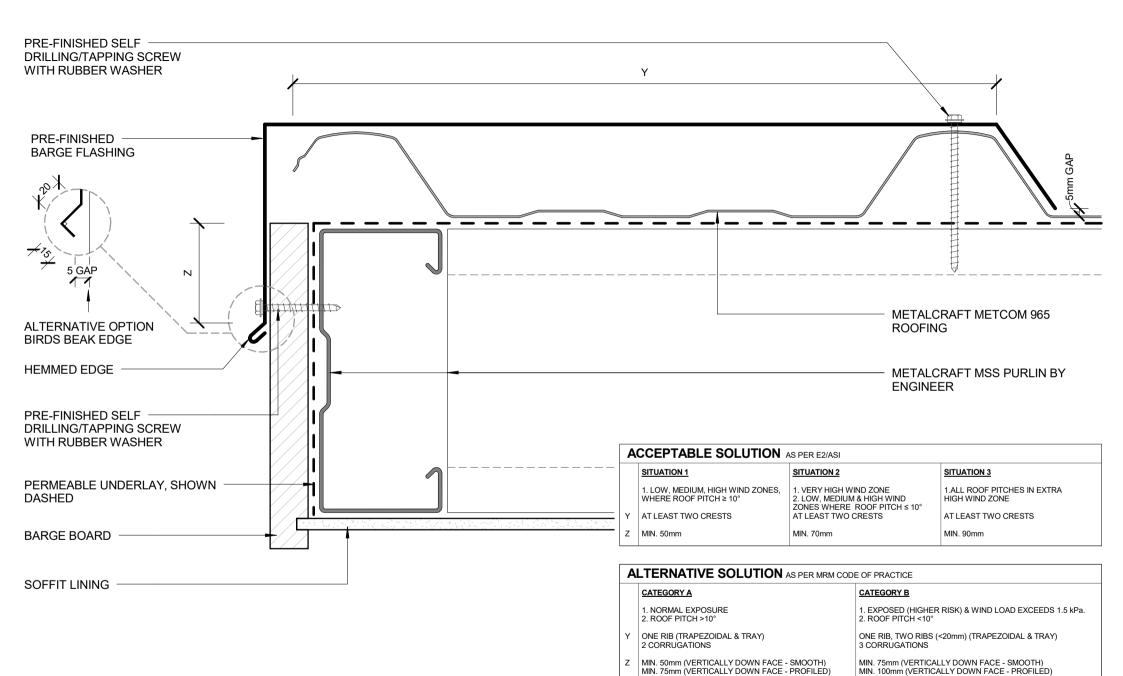
Reference CRMET965

Date 28.02.2019

Scale 1:2

Sheet

comply with underlay manufacturers recommendations and NZBC regulations



BARGE OVERHANG

DISCLAIMER:

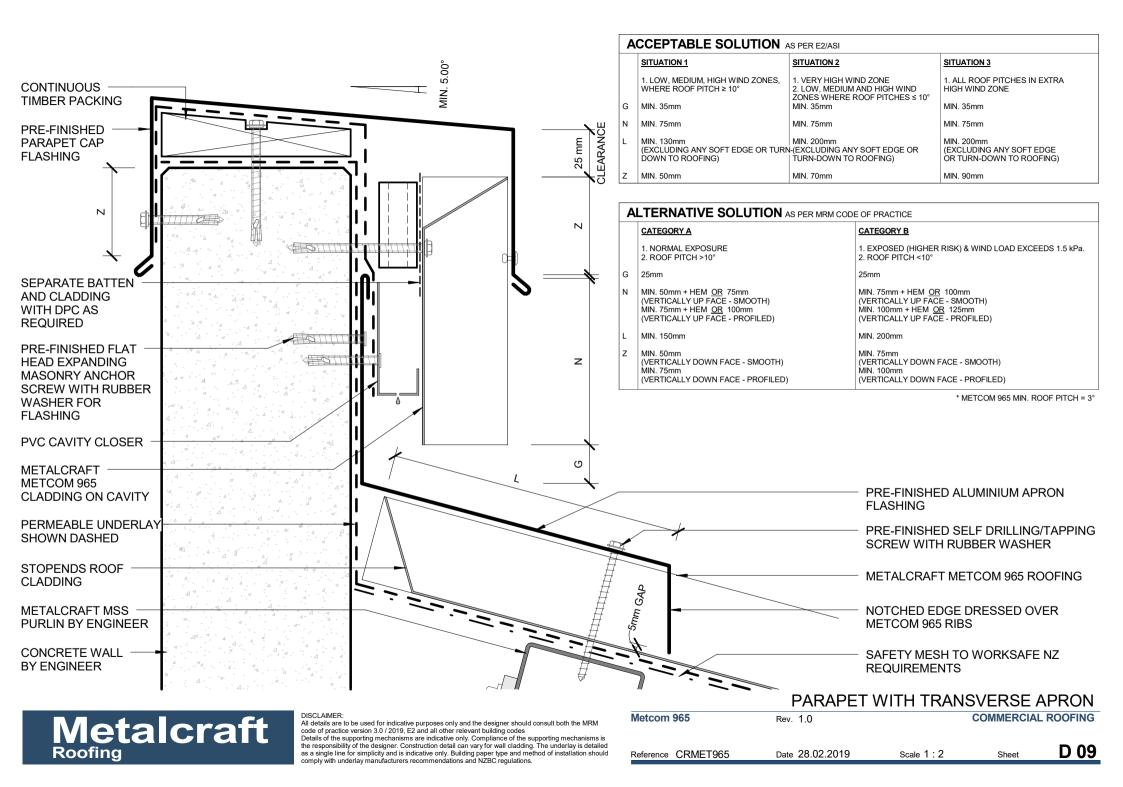
Metalcraft

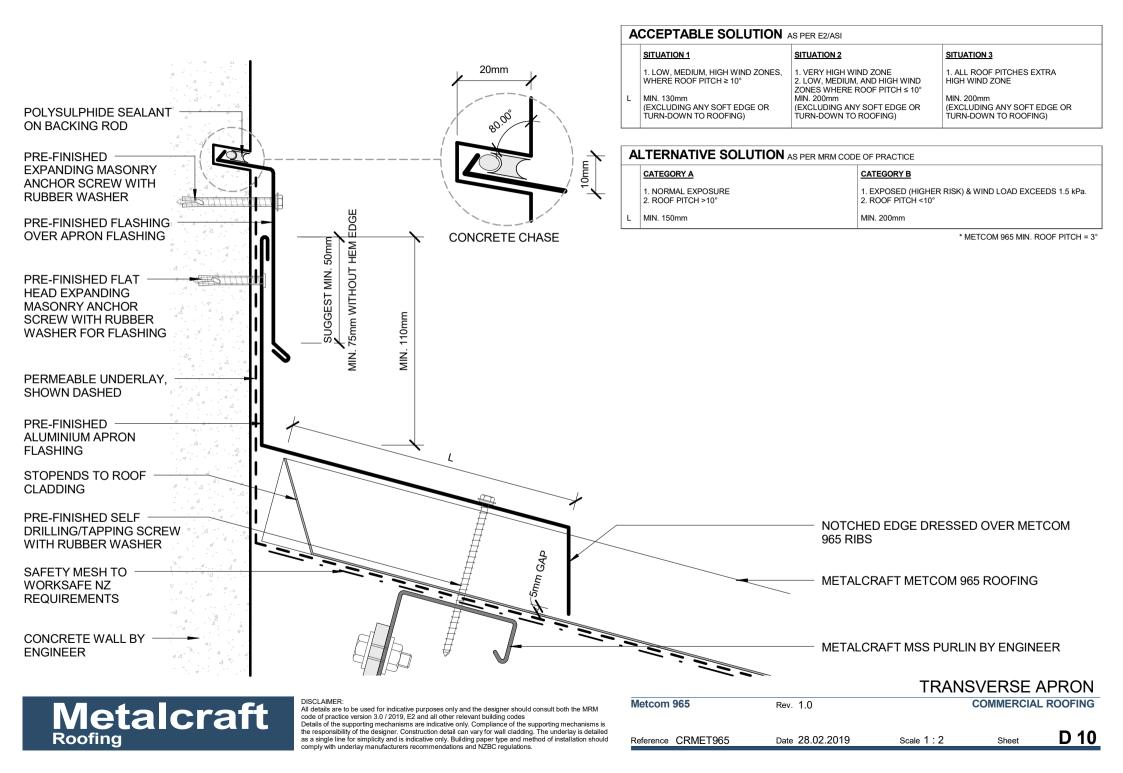
Roofing

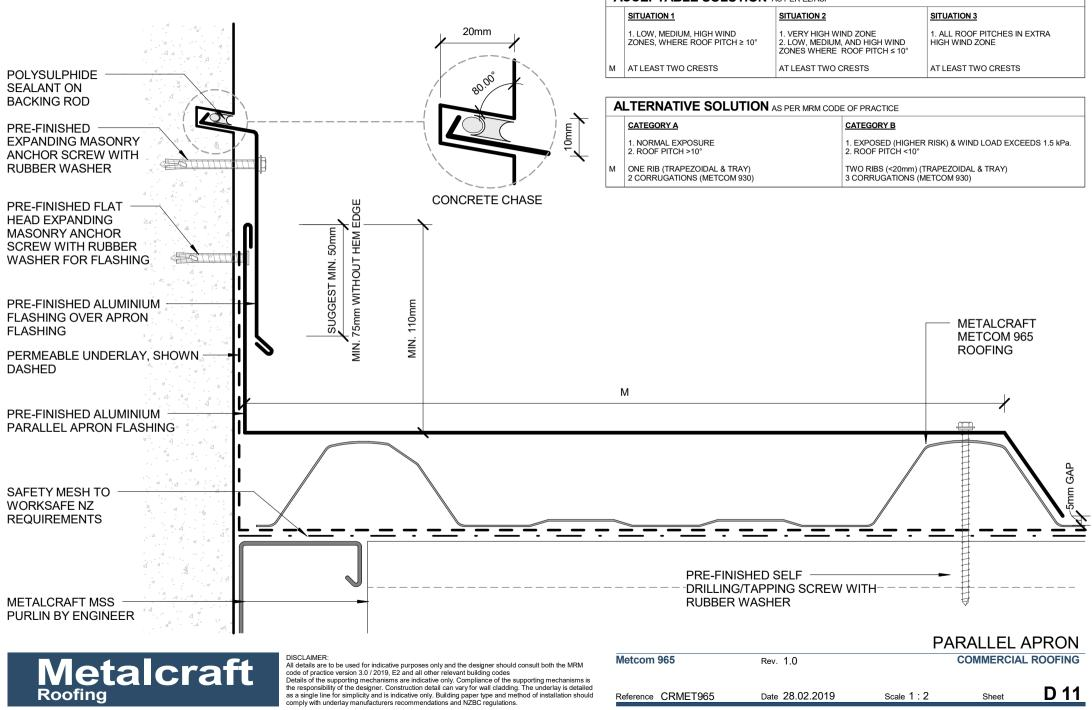
All details are to be used for indicative purposes only and the designer should consult both the MRM

An details are to used to indicative purposes only and the designer should consult out in mixing or code of practice version 3.0 / 2019, E2 and all other relevant building codes Details of the supporting mechanisms are indicative only. Compliance of the supporting mechanisms is the responsibility of the designer. Construction detail can vary for wall cladding. The underlay is detailed as a single line for simplicity and is indicative only. Building paper type and method of installation should comply with underlay manufacturers recommendations and NZBC regulations.

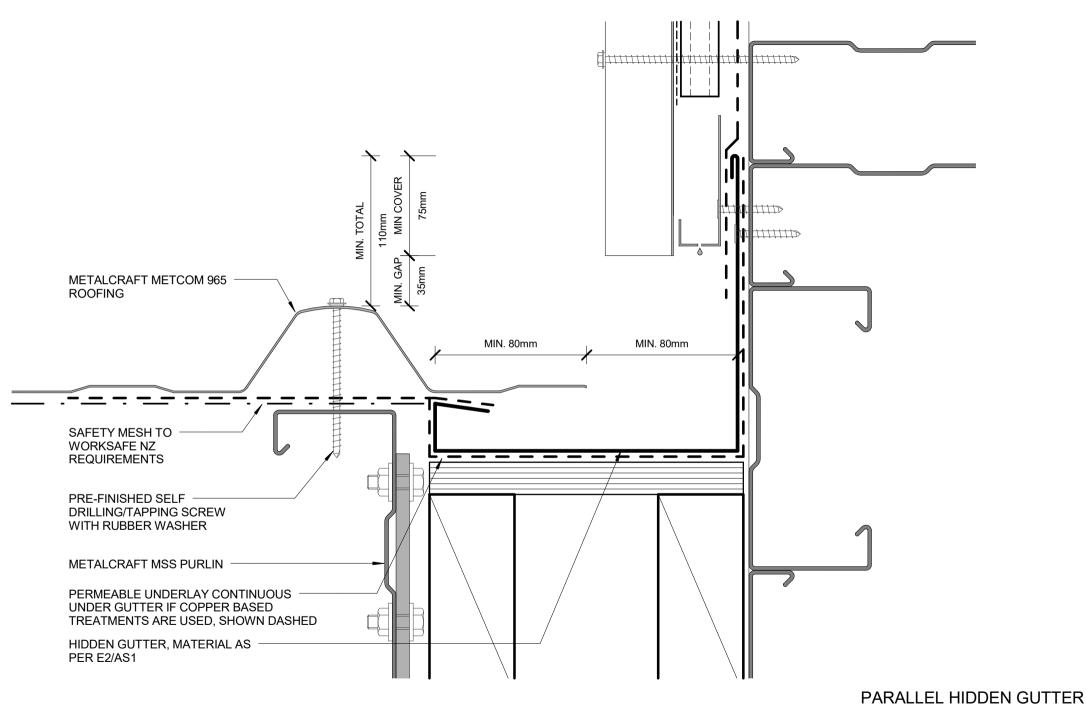
Metcom 965	Rev. 1.0		COMMERCIA	L ROOFING
Reference CRMET965	Date 28.02.2019	Scale 1 : 2	Sheet	D 08







ACCEPTABLE SOLUTION AS PER E2/ASI

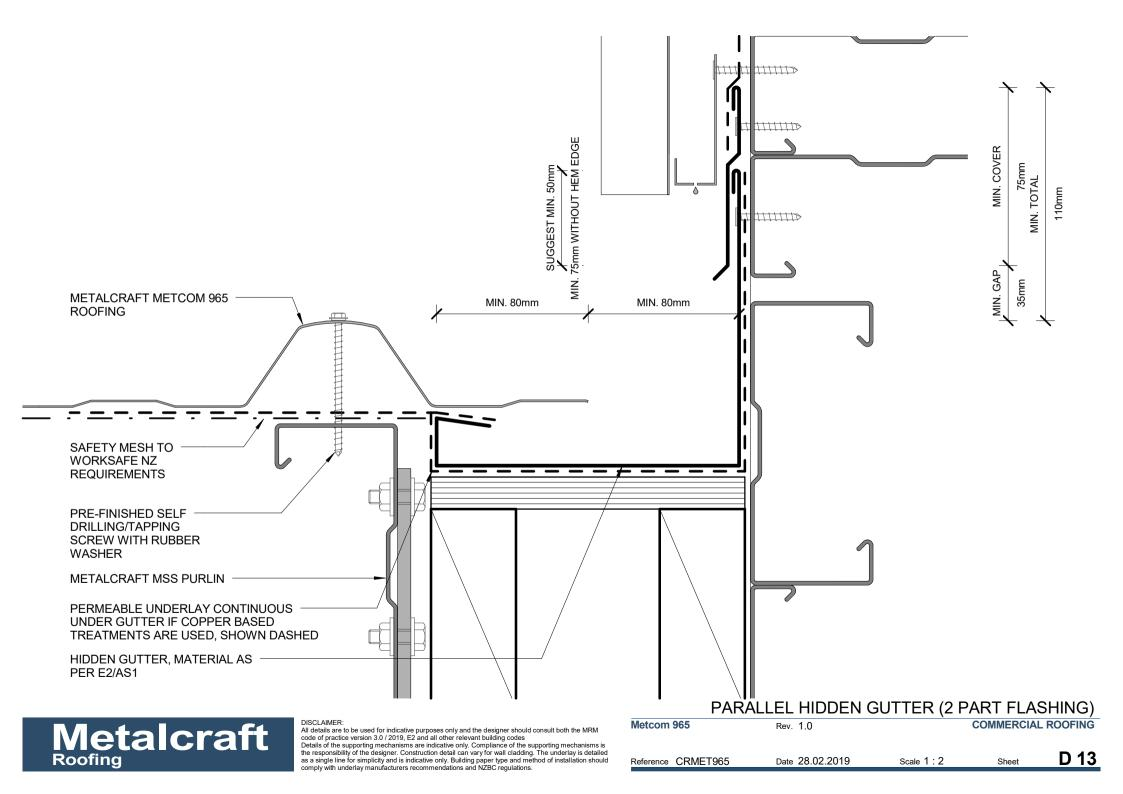


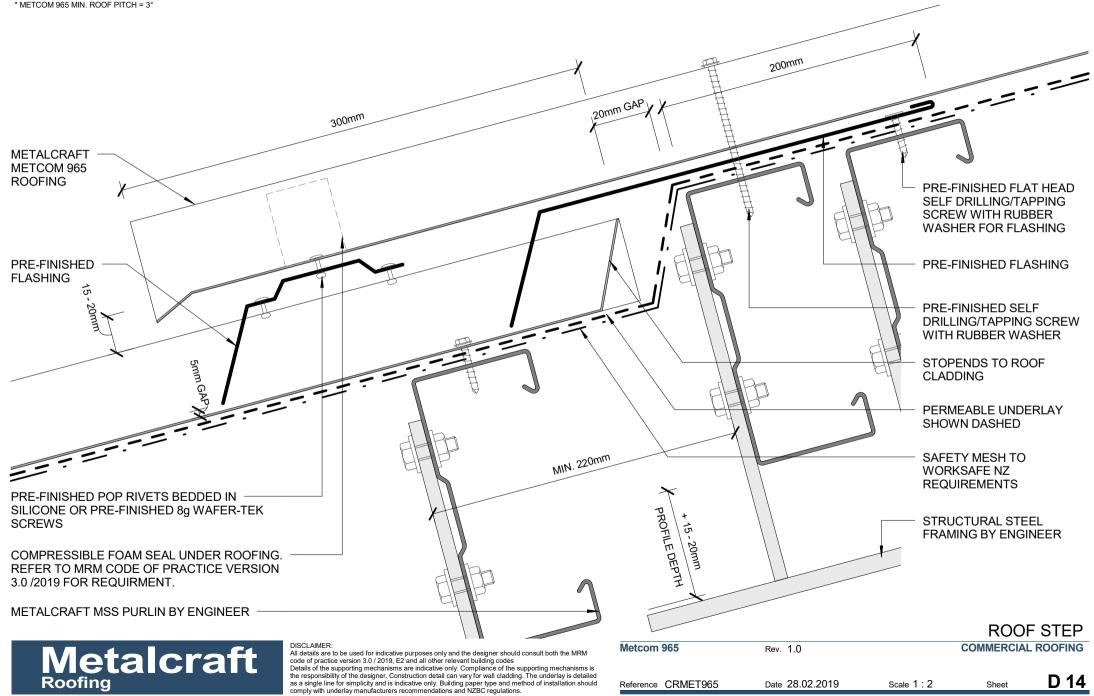
Metalcraft Roofing

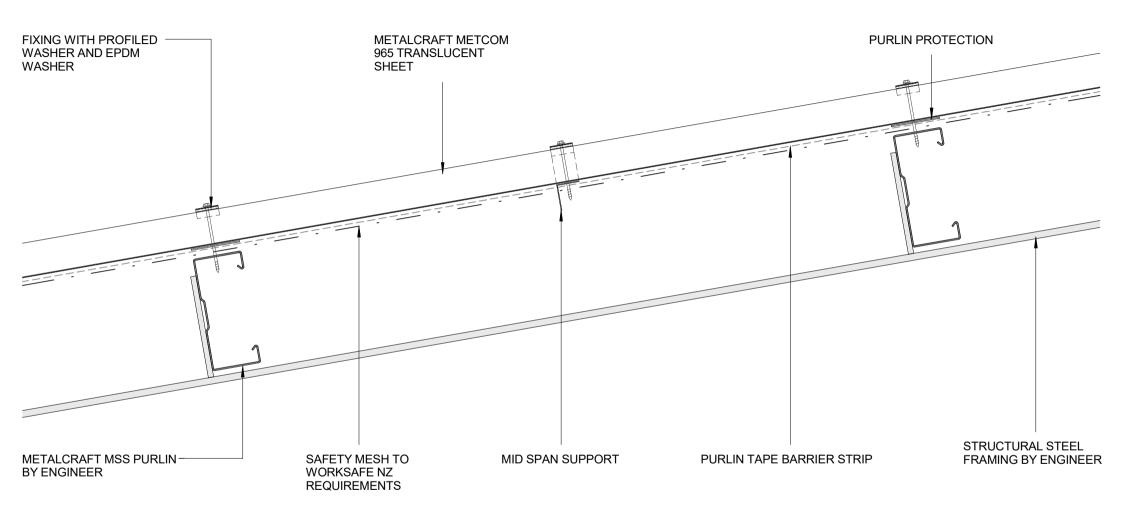
DISCLAIMER: All details are to be used for indicative purposes only and the designer should consult both the MRM code of practice version 3.0 / 2019, E2 and all other relevant building codes Details of the supporting mechanisms are indicative only. Compliance of the supporting mechanisms is the responsibility of the designer. Construction detail can vary for wall cladding. The underlay is detailed as a single line for simplicity and is indicative only. Building paper type and method of installation should comply with underlay manufacturers recommendations and NZBC regulations.

DISCLAIMER:

Metcom 965	Rev. 1.0		COMMERCIAL ROOFING	
Reference CRMET965	Date 28.02.2019	Scale 1:2	Sheet	D 12



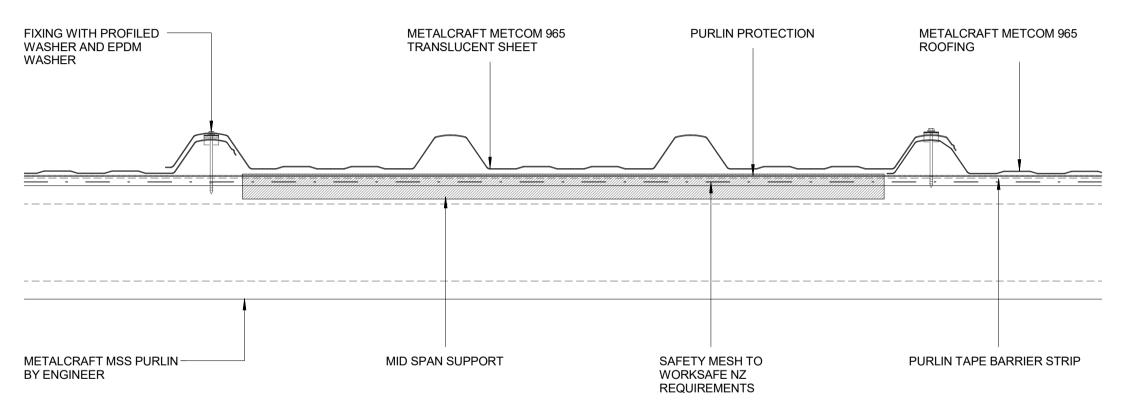




DISCLAIMER: All details are to be used for indicative purposes only and the designer should consult both the MRM code of practice version 3.0 / 2019, E2 and all other relevant building codes Details of the supporting mechanisms are indicative only. Compliance of the supporting mechanisms is the responsibility of the designer. Construction detail can vary for wall cladding. The underlay is detailed as a single line for simplicity and is indicative only. Building paper type and method of installation should comply with underlay manufacturers recommendations and NZBC regulations.

Metcom 965	Rev. 1.0		COMMERCIA	L ROOFING
Reference CRMET965	Date 28.02.2019	Scale 1:5	Sheet	D 15

TRANSLUCENT SHEETS - LONG SECTION



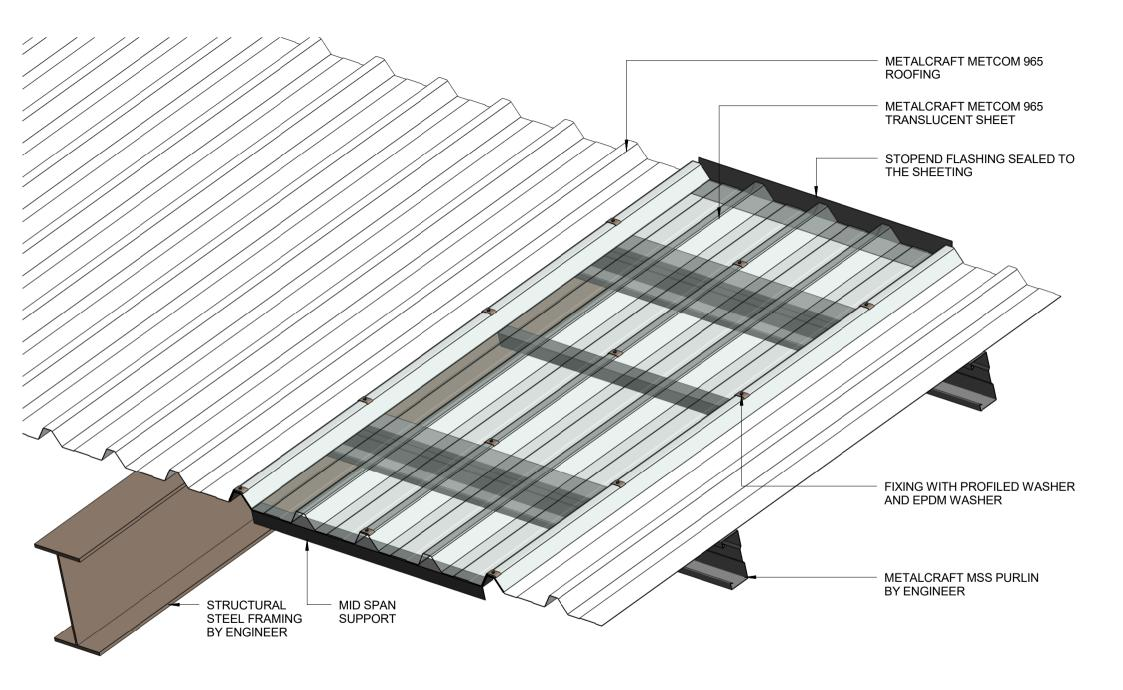
Metalcraft

DISCLAIMER: All details are to be used for indicative purposes only and the designer should consult both the MRM code of practice version 3.0 / 2019, E2 and all other relevant building codes Details of the supporting mechanisms are indicative only. Compliance of the supporting mechanisms is the responsibility of the designer. Construction detail can vary for wall cladding. The underlay is detailed as a single line for simplicity and is indicative only. Building paper type and method of installation should comply with underlay manufacturers recommendations and NZBC regulations.

Metcom 965	Rev. 1.0		COMMERCIAL	ROOFING
Reference CRMET965	Date 28.02.2019	Scale 1 : 5	Sheet	D 16

TRANSLUCENT SHEETS - CROSS

Refe



DISCLAIMER:

DISCLAIMER: All details are to be used for indicative purposes only and the designer should consult both the MRM code of practice version 3.0 / 2019, E2 and all other relevant building codes Details of the supporting mechanisms are indicative only. Compliance of the supporting mechanisms is the responsibility of the designer. Construction detail can vary for wall cladding. The underlay is detailed as a single line for simplicity and is indicative only. Building paper type and method of installation should comply with underlay manufacturers recommendations and NZBC regulations.

Metcom 965	Rev. 1.0		COMMERCIAI	ROOFING
Reference CRMET965	Date 28.02.2019	Scale	Sheet	D 17

3D TRANSLUCENT SHEETS