


LIGHT-TEC LIGHTING



Gallery and Overview 7.02 - 7.05
Lighting to inside face of gutter 7.06
Lighting to front face of gutter 7.07
Downlights under frames 7.08
Typical Detail gutter lighting 7.09
Typical Detail downlights 7.10
Warranty 7.11-7.12

GALLERY LIGHTING




GALLERY LIGHTING







LIGHT-TEC CUSTOM RANGE OF PREMIUM OUTDOOR LIGHTING OPTIONS



All controlled by your Louvretec Remote Controller





1. LIGHTING TO INSIDE FACE OF GUTTER



2. LIGHTING TO FRONT FACE OF GUTTER



3. DOWNLIGHTS IN CONDUIT



Designed for lighting outdoor spaces:

Louvretec has developed the Light-tec custom range of premium lighting options, specifically to enhance a Louvretec Room, but equally as well suited for any Louvretec installation.

New technology:

- \cdot Light-tec is environmentally friendly, incorporating the very latest in silicon extrusion technology
- · Dot-free, flexible, ultra-thin, ultra powerful and fully dimmable, the Light-tec range has been designed to seamlesly blend into the gutter and frame extrusion.

Three Light-tec options:

1. Continuous LED Pure Flow strip lighting to inside face of gutter

This popular option shines diffused light onto the underside of the louvre blade

2. Continuous LED Neon strip lighting to front face of gutter

The ultra slim strip sits flush with the front face of the lighting clip providing seamless, continuous lighting to the inside of the Louvretec Room

3. Underframe downlights

This option allows for lighting across the width of the Opening Roof or Outdoor Room.

All on 1 controller:

- $\boldsymbol{\cdot}$ One controller takes care of all motorisation, lighting and heating
- Set-up by your Louvretec Dealer, very little instruction is required simply scroll through the screen display until the graphic showing your desired option appears.
- $\cdot\,\mathsf{A}$ simple two-button operation covers all functions.

NOTE: LIGHTING OPTIONS CAN VARY BETWEEN DEALERS AND COUNTRIES. DISCUSS SPECIFIC OPTIONS WITH YOUR LOCAL LOUVRETEC DEALER

LOUVRETEC LIGHTING OPTIONS



1. LIGHTING TO INSIDE FACE OF GUTTER

Light-tec Gutter Lighting

Inside face gutter lighting is our most requested lighting option

Louvretec's new reversible strip gutter lighting extrusion provides a lighting option to the inside face of the gutter.

The continuous LED Pure Flow strip fits to the top inside face of the gutter, providing a warm diffused light shining directly onto the underside of the opening roof blades.

Available in Warm white, fully dimmable.





DOT FREE LINEAR FOR PERFECT COLOUR CONSISTENCY



FLEXIBLE WITH A WIDER LIGHTING AREA



INSIDE FACE LIGHT-TEC GUTTER LIGHTING





2. LIGHTING TO FRONT FACE OF GUTTER

Light-tec Gutter Lighting

Continuous LED Neon Strip lighting is now available fixed to the front face of the gutter.

Featuring ultra-slim uniform dot free lighting, incorporating the latest in advanced silicone technology and high weather resistance.

This option provides direct illumination into the Opening Roof or Louvretec Room, with mitre cut light corners blending seamlessly.

Available in Warm white, fully dimmable



FRONT FACE LIGHT-TEC GUTTER LIGHTING



ADVANCED PROCESS SILICONE EXTRUSION DOT-FREE TECHNOLOGY



SUPER FLEXIBLE WITH ULTRA SLIM SIZE

LOUVRETEC LIGHTING OPTIONS



3. DOWNLIGHTS IN CONDUIT

Light-tec Downlights under frames

These beautiful compact micro downlights fit neatly within our custom two-piece Lighting conduit.

Typically the conduit fits underneath the aluminium box section frame, incorporating the lights "plug and play"wiring, which is hidden but easily accessible.

Bright enough for reading but fully dimmable.

Available in Warm white







MIRA LOW LED LIGHT

DOWNLIGHT LIGHT-TEC LIGHTING WITHIN CONDUIT TYPICALLY FIXING TO ALUMINIUM BOX SECTION FRAME

TYPICAL DETAIL: LIGHTING LIGHTING TO INSIDE FACE OF GUTTER | LIGHTING TO FRONT FACE OF GUTTER



1. LIGHTING TO INSIDE FACE OF GUTTER



TYPICAL DETAIL VIEWED FROM INSIDE



2. LIGHTING TO FRONT FACE OF GUTTER



TYPICAL DETAIL MITRED CORNER



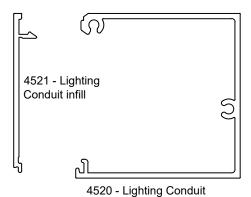
TYPICAL DETAIL: LIGHTING LIGHTING TO UNDERSIDE OF BEAM



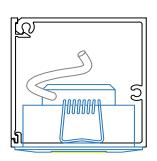
3. DOWNLIGHTS IN CONDUIT



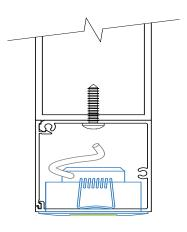
MIRA LOW LED LIGHT



LIGHTING CONDUIT 2 PIECE EXTRUSIONS



ASSEMBLED CONDUIT WITH DOWNLIGHT FITTED



ASSEMBLED CONDUIT FIXED TO BEAM



LOUVRETEC PRODUCT WARRANTY

BROMIC HEATING LIGHTING



The Louvretec range of products:

All Louvretec branded products are designed and engineered in Australia & New Zealand by Louvretec to comply with relevant AS/NZS standards - refer to full Louvretec Engineering data Design Manual 2025 Section 13.

Louvretec has the most extensive range of outdoor sun shading/ outdoor living products available in Australasia, backed by a comprehensive network of Louvretec Dealers.



Most Louvretec products sold in Australia are made in Australia*



Most Louvretec products sold in New Zealand are made in New Zealand*

*Some specialised products may only be made in Australia or in NZ and are shipped between each country.



Your Louvretec product will have been supplied and installed by your local Authorised Louvretec Dealer. All Louvretec Dealerships are privately owned, and the same Louvretec Dealer who supplied your Louvretec will also service your Louvretec.

Your Louvretec product has been "Engineered for Life" and we are committed to ensuring that happens.

Louvrecare:

Preventative maintenance and valet. Regular scheduled servicing by a Louvrecare team has real benefits. Louvrecare can vary between Dealerships - consult your local Louvretec Dealer.











Engineered for Life



LOUVRETEC PRODUCT WARRANTY





BROMIC HEATING LIGHTING

PRODUCTS	IDENTIFICATION	WARRANTY
PLATINUM SMART HEAT		3 YEARS REPLACEMENT
PLATINUM SMART HEAT ELECTRIC MARINE		3 YEAR REPLACEMENT
CLIPSE SMART HEAT ELECTRIC		3 YEARS REPLACEMENT
PRODUCTS	IDENTIFICATION	WARRANTY
ED PURE FLOW		2 YEARS REPLACEMENT
TRIP LIGHTING		
ED NEON TRIP LIGHTING		2 YEAR PARTS
NDERFRAME OWNLIGHTS		2 YEARS REPLACEMENT
/ICE AND LABOUR RESP R THIS LIMITED WARRANTY, TH DNSIBLE FOR ALL OTHER COST	HE WARRANTOR WILL PROVIDE ONLY A REPLACEMENT HEA	TER OR LIGHTING OR PART THEREOF. THE OWNER IS
COSTS MAY INCLUDE, BUT ARE		
	REMOVAL, OR RE-INSTALLATION OF THE HEATER OR LIGHTI	
RNING THE CLAIMED DEFECTIV	S FOR FORWARDING THE NEW HEATER, LIGHTING OR REPLA VE HEATER, LIGHTING OR PART TO SUCH DISTRIBUTOR. ITAL FOR HANDLING AND ADMINISTRATIVE CHARGES AND F	
LLATION OF THE REPLACEMEN	NT HEATER OR LIGHTING OR PART.	O
	Warranty effective from/	
RRANTY SPECIFIC I	INFO: Louvretec Representative	

Head office: 23c Douglas Alexander Parade, Albany 0632, Auckland New Zealand

T+64 9 415 4949

LOUVRETEC NZ LTD

E info@louvretec.co.nz

Site Adddress ___

Product Description_

www.louvretec.com

