| HANDLES: INDEX | CALL: (09) 6 www.eurogla | | EUTOGIASS |
|-------------------|-----------------------------|---------|-----------|
| | | | |
| | SHOWER PULL HANDLES | E2 - E3 | |
| | SHOWER KNOBS | E4 | |
| SLID | ING PULLS AND BUTTONS | E5 | |

E6

E7

PULL HANDLES

MARSHALL HANDLES

CATALOGUE EFFECTIVE 1ST FEBRUARY 2017

SHOWER PULL HANDLES

CALL: (09) 624-1180 www.euroglass.co.nz



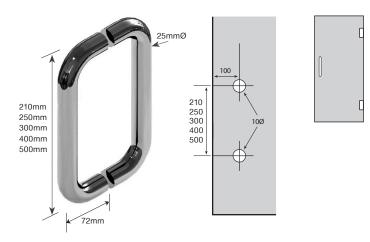
SH210/250/300/400/500 Double D pull handle

AVAILABLE FINISHES

- Polished stainless
- Satin stainless
- Special finishes on request, lead time applies

TECHNICAL DETAILS

Stainless tube, 25mm diameter Suitable for 6mm, 8mm, 10mm and 12mm glass Hole centres 210mm/250mm/300mm/400mm and 500mm Hole diameter 10mm Supplied as a pair



TRK210/250/300/400/500 Towel handle/Pull knob

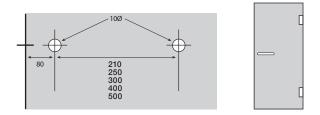
AVAILABLE FINISHES

- Polished stainless
- Satin stainless
- Special finishes on request, lead time applies

TECHNICAL DETAILS

Stainless tube, 25mm diameter Suitable for 6mm, 8mm, 10mm and 12mm glass Hole centres 210mm/250mm/300mm/400mm and 500mm Hole diameter 10mm





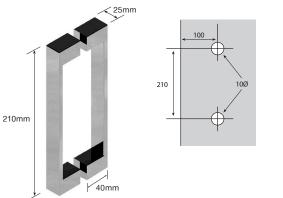
CUBIX 25 Double pull handle

AVAILABLE FINISHES

- Polished stainless
- Satin stainless
- Special finishes on request, lead time applies

TECHNICAL DETAILS

25mm wide grab Suitable for 6mm, 8mm, 10mm and 12mm glass Hole centre 210mm Hole diameter 10mm Supplied as a pair



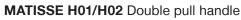


SHOWER PULL HANDLES

CALL: (09) 624-1180

www.euroglass.co.nz





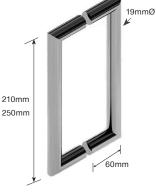
AVAILABLE FINISHES

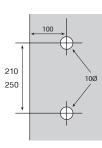
• Polished stainless

TECHNICAL DETAILS

Suitable for 6mm, 8mm and 10mm glass 19mm diameter grab **Hole centres;** H01 = 210mm H02 = 250mm

Hole diameter 10mm Supplied as a pair







CREST 210 Double pull handle

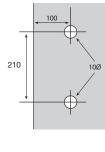
AVAILABLE FINISHES

- Polished chrome
- Satin chrome
- Special finishes on request, lead time applies

TECHNICAL DETAILS

Stainless steel tube 25mm diameter Suitable for 6mm, 8mm, 10mm and 12mm glass Hole centre 210mm Hole diameter 10mm Supplied as a pair








HM150/210/300 Marsh handle

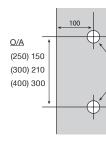
AVAILABLE FINISHES

- Polished chrome
- Satin chrome
- Special finishes on request, lead time applies

TECHNICAL DETAILS

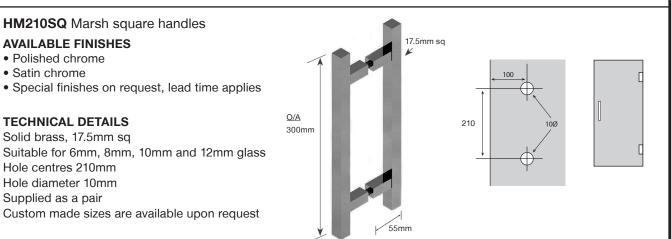
Solid brass, 19mm diameter Suitable for 6mm, 8mm, 10mm and 12mm glass Hole centres 150mm/210mm/300mm Hole diameter 10mm Supplied as a pair Custom made sizes are available upon request

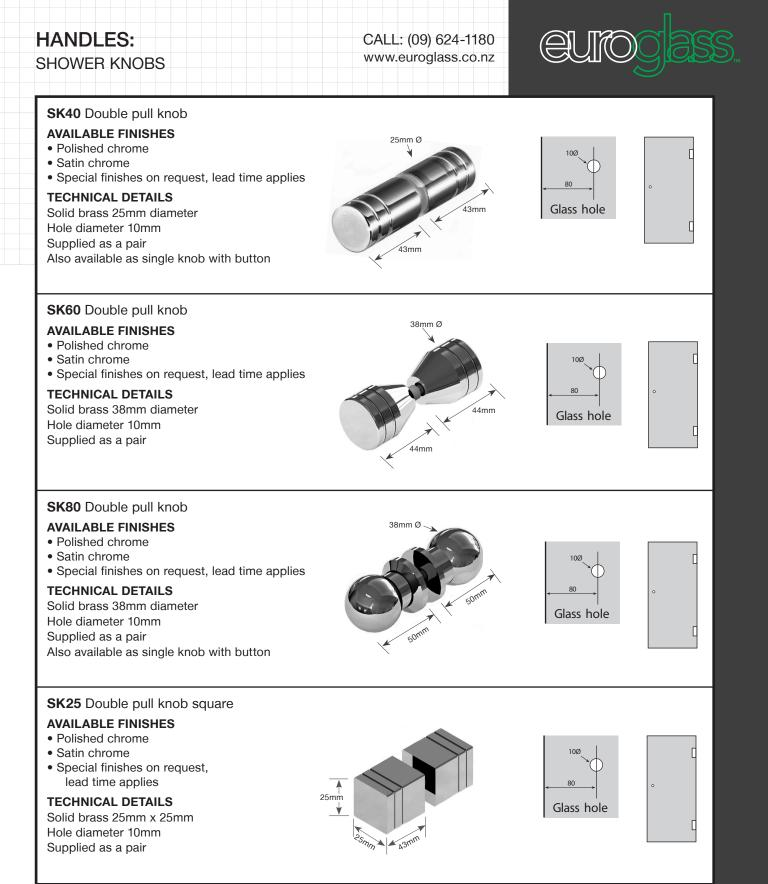


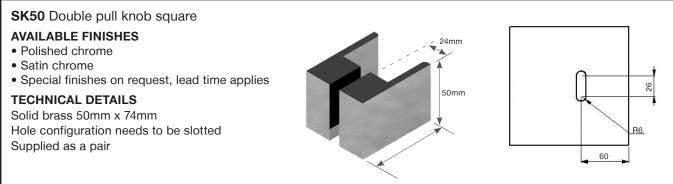


19mmØ









HANDLES: CALL: (09) 624-1180 www.euroglass.co.nz SLIDING PULL AND WASHERS SS9 Sliding door finger pull **AVAILABLE FINISHES** • Satin chrome **TECHNICAL DETAILS** Hole diameter 48mm Suits 8mm and 10mm glass 58mmØ 65 52 SFP Flush pull handle **AVAILABLE FINISHES** Natural anodised **TECHNICAL DETAILS** Designed for sliding doors 150 Suitable for 10mm and 12mm glass 116 A12 W25/W30/W38/W43 Washers 2mm thickness 2mm thickness 2mm thickness 2mm thickness **AVAILABLE FINISHES** • Polished chrome 0 0 0 0 ٨ A • Satin chrome • Special finishes on request, 25mm 30mm lead time applies 38mm 43mm **TECHNICAL DETAIL** W25 W30 W38 W43 Manufactured in solid brass W25 washer to suit SK60 knob and Marsh handles W30 washer to suit SK40 knob SH and TRK handles W38 washer to suit Modern handle W43 washer to suit SK80 knob

PULL HANDLES

CALL: (09) 624-1180

www.euroglass.co.nz



П

П

Ο

٥

Ο

DD300/DD500/DD600 Double D handles

AVAILABLE FINISHES

- Polished stainless steel
- Satin stainless steel

TECHNICAL DETAILS

Suitable for swing or sliding doors 32mm diameter DD300 - 300mm centres DD500 - 500mm centres DD600 - 600mm centres

Custom lengths & diameters available to order

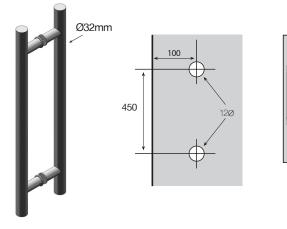
FSD450 MADISON Pull handle

AVAILABLE FINISHES

- Satin stainless steel
- Polished stainless steel

TECHNICAL DETAILS

Suitable for swing or sliding doors 32mm diameter 450mm centres



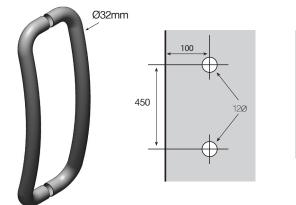
DAB450 LIBERTY Pull handle

AVAILABLE FINISHES

- Satin stainless steel
- Polished stainless steel

TECHNICAL DETAILS

Suitable for swing or sliding doors 32mm diameter 450mm centres



MARSHALL

CALL: (09) 624-1180

www.euroglass.co.nz



CHM480/600/800/1200/1500SQ

Marshall square handle

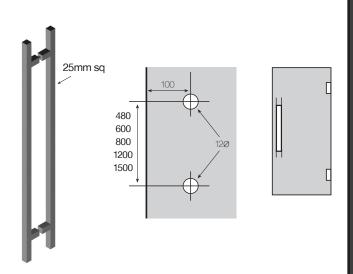
AVAILABLE FINISHES

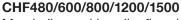
- Satin stainless steel
- Polished stainless steel

TECHNICAL DETAILS

Suitable for swing or sliding doors 25mm width CHM480SQ - 480mm centres/600mm overall CHM600SQ - 600mm centres/800mm overall CHM800SQ - 800mm centres/1000mm overall CHM1200SQ - 1200mm centres/1400mm overall CHM1500SQ - 1500mm centres/1700mm overall

Additional legs available on request Custom lengths & diameters available to order





Marshall round handle, flared leg

AVAILABLE FINISHES

- Satin stainless steel
- Polished stainless steel

TECHNICAL DETAILS

Suitable for swing or sliding doors 25mm diameter

- CHF480 480mm centres/600mm overall
- CHF600 600mm centres/800mm overall
- CHF800 800mm centres/1000mm overall
- CHF1200 1200mm centres/1400mm overall
- CHF1500 1500mm centres/1700mm overall

Additional legs available on request Custom lengths & diameters available to order

